



Message to National Flood Insurance Program Claims Professionals

FEMA's mission to reduce disaster suffering has never been more urgent than right now. As the climate crisis unfolds, severe weather events are increasing in number, frequency, and strength – threatening more lives and property than ever before. So it's imperative that we meet the moment and, with your help, ensure more survivors have the financial protection and peace of mind offered by the National Flood Insurance Program (NFIP).

As our trusted industry partners, you are often the first and sometimes the only NFIP representative to engage with survivors on what, for many, are the darkest days of their lives. And I know from my many years as both an insurance agent and an emergency manager that it's not an easy task — the loss and devastation caused by these events is invariably heartbreaking, and it can be hard for those most affected to even know where to begin. That is why we depend on you to bring not only your expertise and experience as a claims professional to every interaction, but also to demonstrate FEMA's core values of compassion, fairness, integrity, and respect.

For our part, we have been working hard to transform the customer experience and make it easier than ever for policyholders to get every dollar they are owed. As part of this initiative, we have redesigned our claims manual so that it more clearly maps each step of the claims journey – from the time of loss to the resolution of the claim. In short, it now serves as a one-stop source for both our customers and our professional partners alike, providing comprehensive information about the NFIP and the standard flood insurance policy, as well as its forms, coverage limits, claims processes/guidance, and much more.

Even bigger changes are underway with the NFIP itself. To help individuals and communities better prepare and recover from flood, we are enhancing our messaging to include more climate change and risk education information. We are also using our updated rating methodology to encourage discussions with property owners and highlight the risks from intensifying storms. And we are working with communities to help them better understand the evolutionary nature of flood risks and what they

can do to best protect themselves from the threats they face.

All of these efforts are intended to further the agency's top three priorities: instilling equity as a foundation of emergency management, leading whole of community in climate resilience,

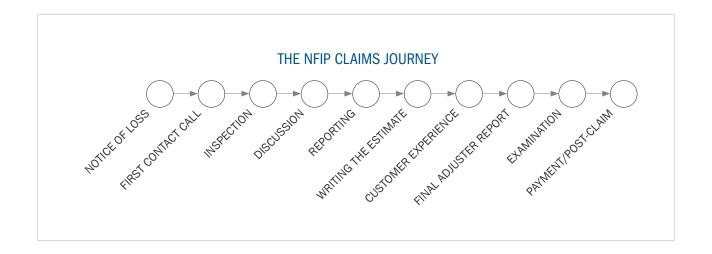


and promoting and sustaining a ready FEMA and prepared nation. But as with any long-term goals, we know the secret to success is in the details – the care and attention we pay to the small things that show policyholders, in word and deed, that we are truly invested in their recovery. This is what builds trust, and with trust comes opportunity – the opportunity to make a real difference in the lives of survivors.

As we prepare for the uncertain and unpredictable climate landscape that awaits, I have full confidence that each and every one of you will continue providing the high-quality service that our customers have come to expect from the NFIP's representatives. We are grateful for everything you do to help individuals and communities recover from flood loss, and we look forward to your continued partnership as we work together to build a safer, more resilient nation for the future.

—**David I. Maurstad**Assistant Administrator
Federal Insurance Directorate





FEMA redesigned the Claims Manual to assist NFIP claims professionals as they guide NFIP policyholders through the claims journey.



CONTENTS

Message to National Flood Insurance Program Claims Professionals

Introduction

| 1 |
|--------|
| 2 |
| 2 |
| 2 |
| 3 |
| ∠ |
| 5 |
| 5 |
| 6 |
| 6 |
| 7 |
| 8 |
| 8 |
| |
| |
| 1 |
| 2 |
| 2 |
| 2 |
| 3 |
| 3 |
| 3 |
| ∠ |
| 5 |
| 5 |
| 5 6 |
| 6 |
| 6 |
| 7 |
| 7 |
| 7 |
| 8 |
| 9 |
| 9 |
| 9 |
| 9 |
| |

Section 1: Claims Journey continued

| Inspection | 10 |
|--|-----|
| Overview | 10 |
| Professionalism | 10 |
| Policyholder Interactions | 11 |
| Cause of Loss | 11 |
| Documenting and Measuring the Waterline | 12 |
| Photographs | 13 |
| Damage Assessment | 14 |
| Assessing Mold and Moisture Damage Above the Waterline | 14 |
| Handling a Claim with Multiple Perils | 15 |
| What to do at the inspection | 15 |
| What to do before sending the Preliminary Report | 17 |
| What to do before completing the flood insurance estimate | 17 |
| What to do when completing the recommendation | |
| to the policyholder | 18 |
| Special considerations when causation is unknown and other peril pol | icy |
| pays without an estimate or consideration of multi-peril involvement | 19 |
| What to do when completing the closing report | 20 |
| Flood in Progress | 21 |
| Building Scope | 22 |
| Personal Property (Contents) | 23 |
| Discussion | 24 |
| Compassion | |
| Post-Inspection Advance Payments (When Authorized) | |
| Option 1: 25 percent advance | |
| Option 2: 50 percent advance | |
| Option 3: Building Valuation Loss Assessment (BVLA) | |
| Option 4: WYO's Proprietary Approach | |
| Advance Payments Exceeding the Insured Loss | |
| Procedures for Issuing Advance Payments | |
| Explaining What the Adjuster Observed | |
| Insurable Interest | |
| Cooperative Buildings | |
| Actions Needed | |
| | |
| Reporting | |
| Overview | |
| Timely Reporting | |
| Preliminary Report | |
| Reserve Amounts | |
| Building Foundation Components | |
| Adjuster Memo to the Insurer | |
| Underwriting Referral | |
| Status Update | |
| Progress Notes in File | |
| Adjuster Preliminary Damage Assessment | |
| Flood Maps | ახ |

Section 1: **Claims Journey** continued

| | LOMA Definition | 35 |
|------|--|------------|
| | LOMR Definition | 35 |
| | How a LOMA or LOMR Applies to Claims | 36 |
| U | lse of Professional Services | 36 |
| | Building Structural Evaluation | 36 |
| | Financial Accounting Professionals | 37 |
| R | Requirements | . 38 |
| | Ensuring Compliance with Applicable Laws and Use of Reports | . 38 |
| | Exclusive Reliance on Final Reports from Professional Services | . 38 |
| | Retention and Disclosure of Final Reports from Professional Services | |
| | Outside Professional Services Must Be Unbiased and Independent | . 40 |
| | Making Assignments to Outside Professional Services | |
| С | Controlled Substances | . 40 |
| Writ | ing the Estimate | . 42 |
| 0 | Overview | 42 |
| V | Vriting the Building Estimate | 42 |
| | Repair Receipts and Estimates for Utilities | 42 |
| | Building Damage Tear-Out | . 43 |
| | General Contractor Repair Estimates | . 43 |
| | Documenting Prior Loss Repairs | . 43 |
| | stimating Practices to Help Support the Recommendation | |
| to | o the Policyholder | |
| | Unit Pricing | |
| | Flood Cleanup | |
| | Adjusting the value of low estimates of damage | |
| | Lump-Sum Allowances | |
| | Building Replacement Cost Value | |
| _ | Depreciation | |
| Р | rior Loss History and Request | |
| | Prior Loss Request | |
| K | Remediation, Drying, and Emergency Service Contractors | |
| | Square-foot method (Method 1) | |
| | Drying invoice with a properly completed drying log (Method 3). | |
| | Eight required elements for all drying logs | |
| | Drying a Crawlspace | |
| | Drying wet concrete | |
| 0 | Overhead and Profit | |
| | | |
| | tomer Experience | |
| | Proof of Loss | |
| | Confirming the Details | |
| | Salvageequesting Additional Payment | |
| | General Adjuster (GA) Reinspection Request | 5 <i>1</i> |
| | | |

Section 1: Claims Journey continued

| Final Adjuster Report | 60 |
|--|--------|
| Claim Closed Without Payment Reasons | .60 |
| Contents Manipulation | .60 |
| Closing Report | .62 |
| Subrogation | .62 |
| Examination | 63 |
| Data Integrity | |
| Overdue Proof of Loss | |
| Examiner Notes | |
| Property Address Waiver | |
| Lowest Elevated Floor/Elevated Building | |
| Policyholder Communications | |
| Flood-in-Progress | |
| Building Scope & Estimate | |
| Reporting Overview | |
| Underwriting Referral | |
| Status Update | |
| APDA | |
| Prior Loss History | |
| Proof of Loss | |
| Salvage | |
| Closing Report | |
| Subrogation | |
| Payment/Post-Claim | 70 |
| Paying the Undisputed Loss and Claim | |
| Release of Claim File Information to Policyholders | |
| Disclosure of Claim Files | |
| Other Insurance | |
| Denial Letters and Post-Denial Actions | |
| NFIP Appeals in General | |
| Insurer Responsibility for Appeals | |
| Litigation | |
| Overpayment Recovery | |
| Submit the Overpayment | |
| Appeal the Overpayment | |
| Fraud Investigation and Record Request | |
| 1 | |
| Section 2: SFIP Guidance | |
| Approach to Section Two | 1 |
| , ipprodoit to occion 1110 | ± |
| En al mi | |
| Eligibility | 4 |
| Agreement | |
| Agreement | 1 |
| Agreement | 1 |
| Agreement | 1 1 |

Section 2: SFIP Guidance continued

| One Building Only | 3 |
|---|----|
| Dwelling Form + RCBAP | 3 |
| Condominium Building | 3 |
| Described Location | 4 |
| Requirements in Case of Loss | 4 |
| Direct Physical Loss by or from Flood | 6 |
| Our Options After a Loss | 6 |
| No Benefit to Bailee | 8 |
| Post-Wildfire Exception | 8 |
| One-Day Waiting Period | 9 |
| Assistance with Proper Application | 9 |
| Repetitive Loss & Severe Repetitive Loss | 10 |
| Post-Loss Underwriting | 11 |
| Coverage | |
| Coverage – Definitions | 1 |
| NFIP-specific Terms | |
| Basements | |
| Elevated Building | |
| Coverage A – Building Property | |
| Building Property | |
| Additions and Extensions | |
| Detached Garages | |
| Construction Supplies | |
| Building Under Construction | |
| Items Only Under Building Coverage | |
| Coverage Limitations | |
| HVAC Equipment and Heating Machinery | 8 |
| Drywall | 9 |
| Electrical Junction and Circuit Breaker Boxes | 9 |
| Electrical Outlets and Switches | 9 |
| Elevators | 9 |
| Fuel Tanks | 10 |
| Furnaces and Hot Water Heaters | 10 |
| Nonflammable Insulation in a Basement | 10 |
| Stairways | 11 |
| Required Utility Connections | 11 |
| Footings, Foundations, Posts, Pilings, Piers, or Other Foundation Walls | |
| and Anchorage Systems Required to Support a Building | 11 |
| Cisterns, Water Softeners, and Well Water Pumps | 12 |
| Clean-up | 13 |
| Coverage A Countertops | 13 |
| Coverage B – Personal Property | 14 |
| Personal Property Coverage | 14 |
| Improvements | 15 |
| Condominium Units | 16 |
| Special Limits | 16 |

Section 2: SFIP Guidance continued

| Functional Value | 16 |
|---|-----|
| Coverage C – Other Coverages | 16 |
| Debris | 16 |
| Loss Avoidance | 17 |
| Property Moved to Safety | 17 |
| Condo Loss Assessments | |
| Coverage – Not Insured | 18 |
| Property Not Insured | 18 |
| Buildings and Property Entirely In, On, or Over Water | 18 |
| Open Structures/Boathouses On or Over Water | 19 |
| Recreational Vehicles | 19 |
| Self-propelled Vehicles | 19 |
| Plants and Living Things | 20 |
| Valuable Papers | 20 |
| Underground Structures and Equipment | 20 |
| Walks, Walkways, Decks, Driveways, Patios and Other Surfaces | 20 |
| Containers | 21 |
| Buildings Below Ground | 21 |
| Fences, Retaining Walls, Seawalls, Bulkheads, Wharves, Piers, | |
| Bridges, and Docks | 21 |
| Aircraft or Watercraft | 21 |
| Property Not Eligible for Flood Insurance (CBRA/CBIA) | 22 |
| Coverage – Exclusions | 22 |
| Economic Loss | 22 |
| Flood-in-progress | 22 |
| Earth Movement | 22 |
| Within the Policyholder's Control | 23 |
| Sewer/Drain Backup, Sump Pump Discharge/Overflow, Seepage | 24 |
| Pressure or Weight of Water | 24 |
| Power, Heating, or Cooling Failure | 24 |
| Alteration of the Insured Property That Significantly Increases the | 0.4 |
| Risk of Flooding | |
| Coverage – General Topics | 25 |
| Identification of Building Equipment, Appliances, | 05 |
| Electronics, and Mechanicals | |
| Discussion: Pollutants | |
| Coverage Note: General Property | |
| Exceptions to Prohibition on Duplicate Policies | |
| Continuous Lake Flooding | |
| Porches | 28 |
| Scope | |
| Considerations for Different Types of Material Used in | |
| Construction | 1 |
| Countertops | |
| Lath and Plaster | |
| Pair and Set | 2 |

Section 2: **SFIP Guidance** continued

| Valuation | |
|---|----|
| Valuation – Price | 1 |
| Appraisal | 1 |
| Valuation – Settlement | 2 |
| Principal Residence | 2 |
| Deductibles | 2 |
| Other Insurance | 3 |
| Amendments/Waivers/Assignment | 4 |
| Loss Payment | 4 |
| Loss Settlement | 5 |
| Coinsurance | 7 |
| Condominium Claims Handling | 8 |
| Section 3: Increased Cost of Compliance (ICC) | |
| ICC Overview | 1 |
| Eligible Work | |
| Interplay Between Coverage A & ICC | |
| Example ICC Scenarios | |
| ICC: Notice of Loss | |
| ICC: Compliance Requirements | |
| Percentages | |
| Market Value | |
| Exceeding Minimum Standards | |
| - | |
| ICC: Eligibility | |
| Documents Required | |
| Floodplain management ordinance | |
| Permit for floodplain development | |
| Photographs | |
| Elevation Certificate for elevation projects | |
| Advance or partial ICC payments | 6 |
| ICC: Eligible Work | 7 |
| Elevation | 8 |
| Elevation Work that is Ineligible Under ICC | 9 |
| Demolition | 9 |
| Demolition Work that is Ineligible Under ICC | 10 |
| Relocation | 10 |
| Relocation Work that is Ineligible Under ICC | 11 |
| Floodproofing | 11 |
| Floodproofing Work that is Ineligible Under ICC | 12 |
| ICC: Project Completion | 12 |
| ICC: Settlement | 12 |
| Assignment of ICC | |
| Process to Assign ICC for Grants | |
| Grants | |
| G. G | |

| Section 3: |
|--------------------------|
| Increased Cost of |
| Compliance |
| continued |

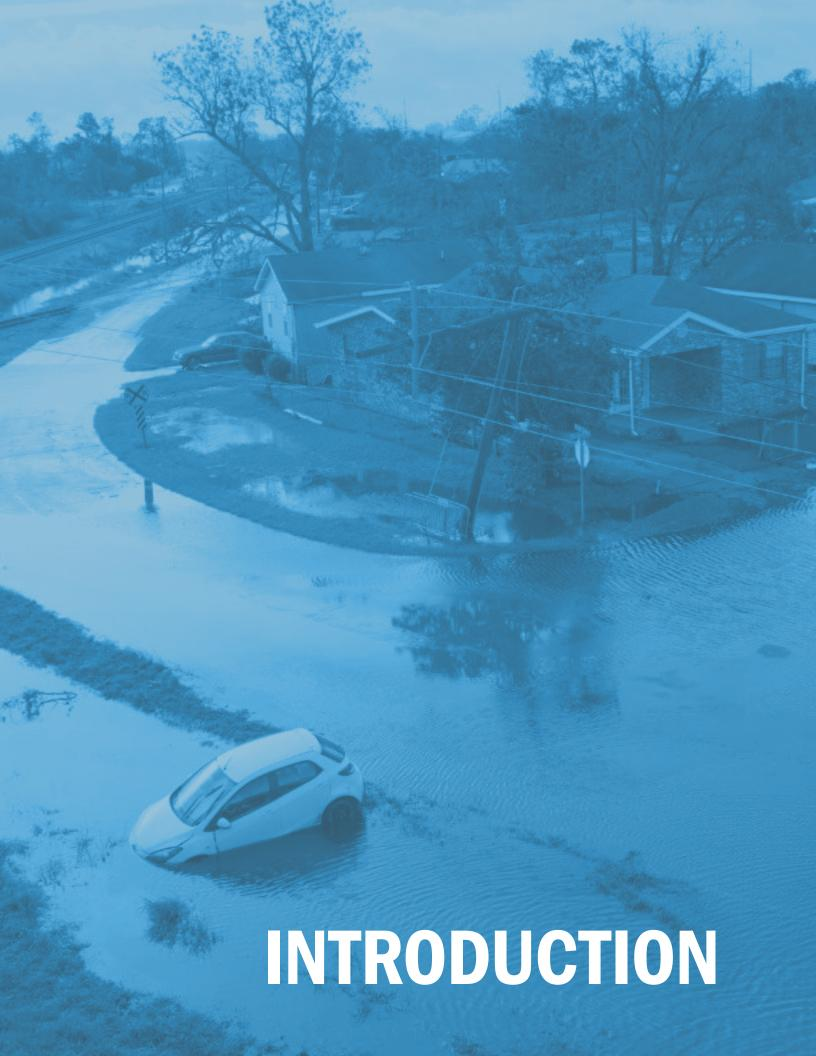
| Other Grant Sources | 14 |
|---|----|
| Cost Share | 14 |
| Additional Considerations | 15 |
| Sale of the Structure | 15 |
| Converting or Retrofitting a Building | 15 |
| Filling a Subgrade Basement | 16 |
| Mitigation Measures | 16 |
| Elevating on Fill | 17 |
| Itemized Contractor Estimates | |
| Asbestos Abatement | 17 |
| Opening in Foundation Walls and Wall Enclosures | 17 |
| Section 4. Special Handling for Adjusters & Examiners | |
| Group Flood Policy Insurance (GFIP) | 1 |
| Remote Claim Adjusting | 3 |
| Manufactured (Mobile) Homes | 5 |
| Additional Guidance | |
| Data Plates | |
| Building Valuation for Manufactured Homes | 7 |
| Manufactured Homes Loss Settlement | |
| Section 5: Claims Oversight | |
| NFIP Claims Oversight | 1 |
| Incorrect Estimate/Worksheet Calculation | 1 |
| Insufficient Damage Documentation | 1 |
| Payment Processing Errors | |
| Covered Loss Exceeded the Value of Certain Items | |
| Case Loss Reserves | 2 |
| Description of Findings | 4 |
| Documentation | 5 |
| Improper Denial and Withdrawal Letters | 5 |
| Mortgagee and Loss Payee | |
| No Proof of Loss Waiver | |
| No Signed Proof of Loss | |
| Operations | |
| Adjuster Registration-Approval | |
| Incorrect CWOP Reason Code | |
| Deficient Adjustment | |
| Case Loss Reserves (CLR) | |
| Underwriting | |
| SALAE 1, 2, 4 | |
| Payment | |
| Loss Adjustment | |
| Advance Payments | |
| Mortgagee and Loss Payee | |

Section 5: **Claims Oversight** continued

| Incorrect Payment (Overpayment/Underpayment) | 11 |
|---|--------|
| SALAE 1, 2, and 4 | 12 |
| Underwriting | 12 |
| Policyholder Experience | |
| Communications | |
| Time Standards | |
| GFIP Claims | |
| | |
| GFIP Hydromitics | |
| GFIP Underwriting | 14 |
| Section 6: Special Allocated Loss Adjusting Expense (| SALAE) |
| | • |
| SALAE Type 1 – Engineering and Other Expert Fees | |
| General Guidance | |
| Navigating to the SALAE Type 1 Module in Pivot | 2 |
| Submitting a New SALAE Type 1 Request | 2 |
| Providing Additional Information for a Specific SALAE Request | 4 |
| SALAE Type 2 - Adjustment Expenses | 5 |
| General Guidance | |
| SALAE Type 2 Expense Details and Terms | |
| Time and Expense Billing | |
| Travel Expenses | |
| · | |
| SALAE Type 2 to Pay Adjuster Fees | |
| Navigating to the SALAE Type 2 Module in Pivot | |
| Submitting a new SALAE Type 2 Request | |
| Notifying the Insurers | |
| Providing Additional Information for a SALAE Type 2 Request | 10 |
| SALAE Type 3 (Litigation Expenses) Reimbursement Requests | 10 |
| Reimbursement of SALAE Type 3 | 10 |
| SALAE Type 4 (Appraisal Expenses) Reimbursement Requests | 11 |
| General Guidance | 11 |
| Navigating to the SALAE Type 4 Module in Pivot | 11 |
| Submitting a New SALAE Type 4 Request | |
| Notifying the Insurers | |
| Providing Additional Information for a Specific SALAE Request | |
| Froviding Additional information for a Specific SALAL Nequest | |
| Appendices | |
| Appendix A: NFIP Adjuster Fee Schedule | A-1 |
| Appendix B: FEMA Policy Guidance for Closed Basin Lakes | |
| | |
| Appendix C: FEMA Claims Forms for Adjusters and Policyholders | |
| Adjuster's Preliminary Report | |
| Adjuster's Narrative Report | |
| Adjuster's Subrogation Referral | |
| Preliminary Flood Damage Assessment | C-5 |
| Adjuster's Registration Application | C-6 |
| Proof-of-Loss (Adjuster-Prepared) | |
| | |

Appendices continued

| Personal Property (Contents) Worksheet | C-8 |
|--|------|
| Building Property Worksheet | |
| Proof of Loss (Policyholder-Prepared) | |
| ICC Proof of Loss | |
| First Notice of Loss | |
| Manufactured (Mobile) Home/Travel Trailer Worksheet | |
| Advance Payment Request | |
| Advance Payment Request (ICC) | |
| Claim Appeal | C-17 |
| Appendix D: Structural Drying | D-1 |
| Appendix E: Policyholder Rights | E-1 |
| Appendix F: Assignment of Coverage D (ICC) | F-1 |
| Appendix G: BVLA Method and FAQs | G-1 |
| Appendix H: ICC Policyholder's Processing Checklist | H-1 |
| Appendix I: Risk Rating 2.0 | |
| | |
| Tables | |
| Introduction | |
| Table 1: Standard Flood Insurance Policy Forms | 3 |
| Table 2: Adjuster Registration Requirements | |
| | |
| Claims Journey Table 3: Insurable Interest Examples | 20 |
| Table 4: Reporting Timeframes | |
| Table 5: Professional Service Areas of Expertise | |
| Table 6: When To Involve An Outside Professional Service | |
| Table 7: Closed Without Payment (CWOP) Reason Codes | |
| Table 8: Methods of Claim Overpayment Reimbursement | |
| | |
| Special Handling | 2 |
| Table 9: GFIP Policy Details | |
| Table 10: Determining Date of Construction | 0 |
| Figures | |
| Claims Journey | |
| Figure 1: NFIP Claims Journey | 2 |
| Figure 2: Documenting a Waterline | |
| SFIP Guidance | |
| Figure 3: SFIP Hierarchy | 1 |
| | |
| Increased Cost of Compliance | 4 |
| Figure 4: ICC Journey | |





Purpose

The purpose of the NFIP Claims Manual ("Manual") is to give clarity of claims guidance to flood insurance professionals so that policyholders experience consistent and reliable service. The Manual contains processes for all aspects of the claims journey, from the notice of loss to final payment.

This Manual supersedes all prior NFIP flood insurance claims bulletins, except those announcing:

- Event Designation Numbers (EDNs),
- Flood Response Office (FRO) locations, and
- · Claims adjuster briefings.

Note: This document includes hyperlinks to websites and PDFs. These links are current as of the date of publication. Some links may perform better in different web browsers. Due to the interactive nature of some PDF forms, it may be necessary to download PDFs to your computer in order to open them in a PDF viewer. See https://www.fema.gov/flood-insurance/find-form/adjusters for further information on how to download and use the forms.

Disclaimer: This document represents the current FEMA guidance on the covered topics and may assist NFIP insurers, vendors, agents, adjusters, and policyholders apply applicable statutory and regulatory requirements, as well as the terms and conditions of the Standard Flood Insurance Policy. This document is not a substitute for applicable legal requirements, nor is it itself a rule. It is not intended to, nor does it impose, legally binding requirements on any party, except where parties have voluntarily entered into an agreement requiring compliance with FEMA guidance. FEMA's discussion of any brand, trademark, or registered mark is not an endorsement. References to states and communities throughout this Manual include NFIP-participating tribal governments.

JUNE 2023 EDITION INTRO – 1

National Flood Insurance Program

Congress created the NFIP in 1968 with a goal of making flood insurance available nationwide. It sought to accomplish this through effective partnership across all levels of government, the insurance industry, lending institutions, and property owners. The federal government develops and sets insurance rates, gives the necessary risk studies to communities, and establishes floodplain management criteria guiding construction in the floodplain.

Communities must adopt and enforce minimum floodplain management standards for new, substantially improved, and substantially damaged structures for the NFIP to offer insurance within their boundaries. Private insurance companies, under an arrangement known as the Write Your Own (WYO) program, sell and service federal flood insurance policies and retain part of the premium for their efforts. FEMA also sells and services federal flood insurance policies through its NFIP Direct Servicing Agent (NFIP Direct).

Note: This policy is under federal law, unlike other property lines.

NFIP Knowledge

FEMA expects every claims professional to follow the guidance given in this Manual and be knowledgeable of the provisions, exclusions, and restrictions of the SFIPs. Claims professionals should also determine whether an NFIP bulletin issued after the publication of this Manual gives policy and claim clarifications. NFIP Bulletins are located at https://nfipservices.floodsmart.gov, under the Industry Resources link.

Note: FEMA recommends that adjusters and claims examiners subscribe to the WYO Clearinghouse Bulletin Subscription distribution list located at https://nfipservices.floodsmart.gov/home/mailinglist.

Standard Flood Insurance Policy

FEMA must establish the terms and conditions of flood insurance coverage by regulation. See 42 U.S.C. § 4013(a). FEMA does this through the Standard Flood Insurance Policy (SFIP). See 44 C.F.R. § 61.13 (2021); 44 C.F.R. Pt. 61, App. A(1)-(3) (2022). Therefore, NFIP insurers must use the SFIP. The SFIP defines the coverages, limitations, and exclusions for NFIP flood insurance policies and includes terms and conditions that are unique to the NFIP. There are three different SFIP forms: the Dwelling Form, the General Property (GP) Form, and the Residential Condominium Building Association Policy (RCBAP) Form. See 44 C.F.R. Pt. 61, App. A(1)-(3) (2022).

See the NFIP Flood Insurance Manual for additional information about eligible policyholders and building occupancies for each SFIP.

INTRO – 2 JUNE 2023 EDITION

TABLE 1: Standard Flood Insurance Policy Forms

| SFIP Form | Eligible Policyholders | Eligible Building Occupancies |
|--------------------------|--|--|
| Dwelling Form | HomeownerUnit ownerBuilding ownerResidential renter | Single-family residence Residential manufactured/mobile home Residential unit Two-to-four family building |
| General Property Form | Building ownerUnit ownerBuilding or unit lessee | Other residential building Condominium building < 75% residential Non-residential building Non-residential manufactured/mobile building Non-residential unit Detached garage Note: The General Property form also covers nonresidential contents in a residential building insured under a separate policy from the building. |
| RCBAP | Issued to a residential condominium association on behalf of the association and unit owners | In a regular program community only, a residential condominium building. Note: the RCBAP covers contents owned by the condominium association for a residential condominium building with 75% or more of its total floor area in residential use. |

Becoming an NFIP Adjuster

The NFIP issues Flood Control Numbers (FCNs) and maintains a database of active and inactive independent flood adjusters. In order to adjust flood losses for the NFIP, independent adjusters must both register with the NFIP and possess an active FCN. To receive an FCN, an independent adjuster must possess the requisite qualifications and attend an annual NFIP claims presentation. These claims presentations keep the adjusting community current on NFIP claims procedures and guidance. The NFIP distributes FCN cards by email.



FCN cards are FEMA property and may only be used by the person to whom it was issued, for the sole purpose of adjusting claims on behalf of the NFIP.

JUNE 2023 EDITION INTRO – 3

The NFIP maintains attendance records (date/location) for its annual claims presentations, as well as attendance at any FEMA-approved claims presentations conducted by independent adjusting firms or WYO companies.

Qualifications

The NFIP requires independent adjusters to possess certain qualifications in order to adjust different property types. The adjuster is not required to submit a new application unless requested by FEMA, and will maintain their original FCN.

The <u>Adjuster Registration Application</u> contains five registration categories. Adjusters may register for any or all categories for which they satisfy the qualification requirements.

TABLE 2: Adjuster Registration Requirements

| Category | Registration Requirements |
|--|---|
| Residential | Have at least four years of full-time property loss adjusting experience. Be capable of preparing an accurate scope of damage and dollar estimate to \$50,000 for manufactured homes and travel trailers, \$250,000 for residential losses, and up to \$500,000 for commercial losses. Attend the annual NFIP claims presentation. Show knowledge of the SFIP and NFIP adjustment criteria for all policy forms. Have knowledge of manufactured home and travel trailer construction and valuation. |
| Manufactured (Mobile) Home/Travel Trailer | |
| Small Commercial (up to \$200K) | |
| Large Commercial (up to \$1M) | Have at least five years of full-time large-loss property adjusting experience. For large commercial losses, be capable of preparing an accurate scope of damage and dollar estimate of \$500,000 or more. For RCBAP, be capable of preparing an accurate scope of damage and |
| Condominium (RCBAP) | dollar estimate of \$1,000,000 or more. • Give written recommendations from three insurance company supervisors or claims management personnel. The recommendations must reflect the adjusting experience only. |

Adjusters who possessed a valid FCN card the year immediately prior to attending the annual NFIP presentation do not need to send in an application. The NFIP will automatically renew active adjusters when they attend the annual NFIP claims presentation. FEMA reserves the right to request a new application from any adjuster when needed to update records.

However, new applicants and adjusters seeking to add categories to their existing registration must send a completed Adjuster Registration Application to the NFIP via either of the following methods:

E-mail: NFIPAdjusterMailbox@fema.dhs.gov Mail: NFIP, PO Box 310, Lanham, MD 20703-0310

INTRO – 4 JUNE 2023 EDITION

FEMA will send an email to notify new adjusters and adjusters seeking to add a category to their classification whether FEMA approves or denies their application. This notification will occur by email. Adjusters approved or renewed by FEMA will additionally receive their FCN card via email.

Adjusters who do not attend an annual NFIP claims presentation become inactive. Inactive adjusters cannot adjust flood claims until they attend an approved NFIP claims presentation and are reactivated by FEMA. The adjuster is not required to submit a new application and will maintain their original FCN.

Claims Professional Expectations

FEMA's goal is to ensure that claims professionals handle each claim fairly, without unnecessary delay, and to see that everyone involved in the flood claim process treats each policyholder with respect and empathy.

- Adjusters are the face of the NFIP to our policyholders at the time of loss. Adjusters will likely be the first, and perhaps the only, NFIP representative a policyholder meets after a flood. The NFIP depends on the adjusters' expertise and compassion to help our policyholders recover from what may be a devastating experience for them.
- NFIP insurers have the authority to act on behalf of the NFIP to examine claims, make coverage decisions, and communicate the NFIP's position to policyholders. How the examiner handles their oversight of flood claims can positively influence the customer experience.
- Pay the policyholder as soon as possible, including all undisputed amounts. The examiner can help NFIP policyholders recover by being responsive to policyholder inquiries, proactively examining reports, promptly issuing payments, and providing appropriate and professional communications.

Examiners collaborate with the adjuster to guide policyholders through the entire NFIP claims process – from the first notice of loss to their final claim determination. By sharing and communicating their knowledge of the SFIP to the policyholder, claims examiners can help policyholders understand the key actions necessary to smooth out the claims journey.

Adjusters

The NFIP insurer assigns the adjuster to help the policyholder document the loss and to make a recommendation on the claim to the insurer, which is shared with the policyholder. FEMA expects every adjuster handling NFIP flood losses to:

 Explain the policy to the policyholder and make recommendations to the insurer;



JUNE 2023 EDITION INTRO - 5

Adjusters (continued)

- Communicate to the policyholder that the adjuster does not have the authority to approve or deny a claim, only to make recommendations subject to review by the NFIP insurer;
- · Adjust all claims in compliance with the SFIP, this Manual, and any applicable bulletin issued by FEMA after publication of this Manual; and
- Review and explain the building estimates and proactively assist policyholders with the contents claim and Proof of Loss (POL).

Adjusting

Adjusting companies have a pivotal role in the oversight of independent adjusters handling claims under their company banner, to include training, knowledge of the NFIP policies and processes, and maintaining NFIP authorized adjusters.

The adjusting company will work with the WYO companies and NFIP Direct for instructional guidance. The adjusting company should:

- Distribute claim assignments to the proper adjusters based on registration level and professional qualifications.
- Involve senior claims professionals or reassign claims with the policyholder's best interests in mind, when needed.
- Ensure adjusters on new assignments are contacting policyholders as soon as possible, and that communications expectations are properly met.
- Validate that preliminary reports, advance payments, referrals for underwriting review and engineer assignments, and 30-day status reports are sent in a timely manner in compliance with published time standards.
- Actively supervise and oversee claims handled by adjusters-in-training.
- Review and ensure accuracy on all claims, in particular assignments for less frequent or more complex claim types, such as manufactured homes, claims of foundation damage, and all GP-insured and condo-type losses.
- Support the review of pending or final claims by NFIP General Adjusters (random or at the request of FEMA), policyholders (or representative), or insurers. The adjusting company or adjuster must be able to discuss all activity on a claim if the policyholder or representative makes any inquiry (e.g., appeal, appraisal, litigation, etc.).
- The adjusting company must have high standards when monitoring professional conflicts of interest.

Flood Adjuster

The Flood Adjuster Capacity Program (FACP) sets minimum training standards for use by WYO Companies and independent adjusting firms for the development and training of individuals who wish to handle NFIP flood claims.

Adjusting firms seeking to become FACP approved must submit a request to the NFIP Direct or the WYO company with which they are affiliated. The WYO

Companies

FOR MORE INFO

on page Claims Oversight-13

See Time Standards

Capacity Program

INTRO - 6 JUNE 2023 EDITION company and NFIP Direct have the sole discretion to select adjusting firms for participation in the FACP.

Note: FEMA and the NFIP do not hire adjusters to adjust claims on behalf of the Program. Adjusting firms interested in adjusting claims on behalf of the NFIP must contact a WYO company or the NFIP Direct.

Examiners

Authority. Examiners administrate claims on behalf of the NFIP insurers. Accordingly, they have the authority to pay claims, to make and confirm coverage determinations, and to deny coverage when appropriate. Examiners should offer guidance to adjusters as needed.

Responsibilities. Claims examiner responsibilities include:

- Adjuster assignment, whether done by an automated system or done manually, and monitoring performance for timely contact and inspection;
- · Managing the claim file, including:
 - Issuing advance payments (when authorized);
 - Resolving rating issues with their underwriting department;
 - Settling coverage issues within the claims department;
 - Overseeing adjusters to ensure timely reporting and settlement recommendations:
 - Affirming and validating adjuster recommendations, as supported by evidence in the claim file;
 - Recommending and hiring experts; and
 - Issuing proper and timely payments.
- Claims reporting and forms management including:
 - Pivot (NFIP system of record) reporting; and
 - Proper expense payments.
- Communicating with policyholders, including:
 - Partial and full denial letters; and
 - Other communications, as necessary.

FEMA expects every examiner handling NFIP flood losses to:

- Understand their first obligation to a policyholder is to identify coverage under the SFIP;
- Obtain comprehensive reports from adjusters allowing the examiner to resolve claims with accuracy and efficiency;
- Understand their payment decisions must be in accordance with the SFIP; and
- Attend an annual NFIP claims presentation in order to hear FEMA's current messaging on claims.

JUNE 2023 EDITION INTRO - 7

Code of Conduct

Individuals handling NFIP claims will maintain the highest standards of honesty, impartiality, character, and conduct to ensure the proper performance

of NFIP business and the continued trust and confidence of the NFIP policyholders. Adjusters must conduct themselves with courtesy and integrity, a deep sense of responsibility for policyholder trust, and promptness in dealing with and serving the policyholder. Adjusters will display a standard of professional behavior that reflects positively upon and will be a credit to both themselves and the NFIP.

"Ethics is knowing the difference between what you have a right to do and what is right to do."

FEMA does not accept any professional conflict of interest. Any independent adjuster or adjusting firm who performs work on behalf of the NFIP, or

—Justice Potter Stewart

who is registered in the FACP, may not perform any services, including support, inspections, consulting, or estimating, for or as a public adjuster (licensed or not), or give representation adverse to the NFIP. Adjusters also may not adjust claims for a property in which the adjuster or immediate family member owns an interest, nor can an adjuster accept any money from a third party to steer business to a specific firm or individual. Adjusters and adjusting firms may not accept monetary or non-monetary incentives from policyholders. If a conflict is identified, an adjuster's registration will be deferred for one year to ensure interests have ended and will not reoccur. In addition, the use of the FCN for any purpose other than adjusting a flood insurance claim on behalf of an NFIP insurer is improper and may result in immediate suspension or revocation of the FCN. FEMA may refer to improper usage of the FCN to investigators as necessary to protect the integrity of the NFIP.

Complaint Handling

FEMA will investigate all complaints asserting a violation of the Code of Conduct to confirm the validity of the complaint. WYO companies, NFIP Direct, and adjusting firms also have an obligation to protect the integrity of the NFIP. When a WYO company, NFIP Direct, or adjusting firm becomes aware of a violation, they must conduct an internal investigation. If a violation is confirmed, they will immediately notify FEMA and give all supporting documentation, including their findings and recommendations. If FEMA determines that there was a violation of the NFIP's Code of Conduct, FEMA will act to revoke the FCN for a period necessary to remedy the underlying violation, which in no case will be less than one year from the date the violation ceased.

Documentation can be sent to the NFIP via either of the following methods:


E-mail: NFIPAdjusterMailbox@fema.dhs.gov

Mail: NFIP, PO Box 310, Lanham, MD 20703-0310

FOR MORE INFO

See Protect Policyholder Privacy on page Claims Journey-3 If sent over email, you must password-protect, encrypt, or otherwise protect the privacy of any personally identifiable information contained within the documentation.

INTRO – 8 JUNE 2023 EDITION





Approach to this Manual

This Manual presents the flood insurance claims professional with two major categories:

- 1. Customer experience expectations throughout the policyholder claims journey, and
- 2. Guidance concerning specific provisions of the Standard Flood Insurance Policy (SFIP).

This first section, Claims Journey, sets out an idealized multi-step process that every claim should follow in the interest of completeness and customer service. This section necessarily addresses what it means to provide good service from the adjuster in the field, good service from the independent adjusting company, and good service from the insurer's claims department.

The next section, SFIP Guidance, provides FEMA's guidance and interpretations for specific provisions of the SFIP. This guidance is organized hierarchically, to support consistent treatment of policyholders, limit confusion, and ensure accurate basis for the denial of claims. It includes entries specific to Increased Cost of Compliance (ICC) coverage and special claims handling scenarios.

JUNE 2023 EDITION CLAIMS JOURNEY – 1

The Claims Journey

FIGURE 1: NFIP CLAIMS JOURNEY



The Claims Journey provides an overview of the major actions that claims professionals will take, both with and without the policyholder. This journey is written with the Dwelling Form in mind, but will reference General Property (GP) and Residential Condominium Building Association Policy (RCBAP) concepts wherever appropriate.

Our customer service expectations permeate every step of the journey, keeping with FEMA's core values of compassion, fairness, integrity, and respect. These themes, set out in the table below, will echo throughout the pages that follow.

| FEMA CORE VALUES | |
|------------------|---|
| Compassion | Be empathetic to the stressful circumstances the policyholder may be experiencing and your crucial role in helping their recovery. Every interaction with the policyholder is an opportunity to cultivate a relationship. |
| Fairness | Strive to achieve principled, well-reasoned, and just outcomes in the execution of all claims, and adjust each claim fairly and without unnecessary delay, bias, or preference. |
| Integrity | Integrity is the foundation of all our actions and is central to our conduct. Maintain the highest standards of integrity by creating a culture of honesty, consistency, and predictability. Trust is the earned result of conducting our actions with integrity. Failure to adhere to the highest standards reflects poorly on the NFIP. |
| Respect | Treat all policyholders with dignity and respect. This is not only important, but it is also their right. |

Be Prepared

FEMA expects claims professionals to:

• Have their resources (e.g., Claims Handbook, ICC brochure) on hand and understand all three SFIP forms (Dwelling, GP, and RCBAP). Policies written under the Group Flood Insurance Policy (GFIP) will only be assigned to adjusters by NFIP Direct.

CLAIMS JOURNEY - 2 JUNE 2023 EDITION

- Know, apply, and communicate all updates or changes to insurer guidance.
 Adjusters must be familiar with both the general guidance provided by FEMA and any company-specific guidance.
- Know when they may offer an advance payment to the policyholder with an eligible claim and always check for new guidance on advance payments; and
- Know when to engage outside professional services on adjustments (e.g., foundation damage, salvage, elevation disputes/building rating, commercial inventory accounting) and, when necessary, seek the appropriate authorization in a timely manner.

Protect Policyholder Privacy

Starting with the notice of loss and throughout the claim, the adjuster should exercise care when handling all personally identifiable information (PII). Sensitive PII (SPII), however, requires special handling due to the increased risk of harm to an individual if it is compromised. The loss or compromise of SPII can result in embarrassment, inconvenience, reputational harm, emotional harm, financial loss, unfairness, and in rare cases, a risk to personal safety.

What is PII?

PII is any information that permits the identity of an individual to be directly or indirectly inferred, including any other information that is linked or linkable to that individual, regardless of whether the individual is a U.S. citizen, legal permanent resident, visitor to the U.S., or employee.

PII examples include:

- Name:
- · Date and place of birth;
- · Mailing address:
- · Phone number;
- · ZIP code; and
- Vehicle identifiers (including license plate).

What is SPII?

SPII is personally identifiable information which if lost, compromised, or disclosed without authorization, could result in substantial harm, embarrassment, inconvenience, or unfairness to an individual. Further, FEMA considers some information SPII when coupled with the person's name or other unique identifier



(e.g., personal address, telephone number) including: full date of birth, authentication information such as mother's maiden name or passwords, and portions of social security numbers.

SPII examples include:

- Social Security number;
- · Financial and bank account numbers;
- · Driver's license number; and
- Biometric identifiers (e.g., fingerprints).

JUNE 2023 EDITION CLAIMS JOURNEY – 3

Note: SPII requires stricter handling guidelines because of the increased risk to an individual if the data is inappropriately accessed or compromised. Some categories of PII are sensitive as stand-alone data elements, including Social Security numbers and driver's license or state identification number. Other data elements such as citizenship or immigration status, medical information, ethnicity, religion, sexual orientation, or lifestyle information, in conjunction with the identity of an individual (directly or indirectly inferred), are also SPII.

How to Protect Privacy

- When sharing PII by email, all documents should be password-protected.
- Never email PII to a personal email account to work remotely. Personallyowned computers should not be used to access, save, store, or host sensitive PII.
- Do not leave PII unattended on desks, printers, fax machines, or copiers.
 Secure PII in a locked desk drawer, file cabinet, or similar locked enclosure when not in use. When using PII, keep it in an area where access is controlled and limited to persons with an official need to know. Avoid faxing PII, if possible.
- Encrypt PII stored on CDs, DVDs, hard drives, USB flash drives, or other removable media prior to mailing or sharing.
- Do not share account information like usernames or passwords with anyone. Do not keep username or password information in a place that is accessible to others (e.g., on a sticky note on your computer).
- Only store PII on shared drives if access can be restricted to persons with proper authorization. Both folders and documents should be password protected.
- Do not post PII on the FEMA intranet, the Internet (including social networking sites), or multi–access calendars that can be accessed by individuals who do not have a need to know.

CLAIMS JOURNEY – 4 JUNE 2023 EDITION

Notice of Loss



Overview

The policyholder must notify the insurer that a loss occurred and provide information critical to the investigation of the claim.

- ✓ The policyholder's claim begins with the written notice of loss.
- ✓ Document the policyholder's reason for any delay in reporting a loss.
- Failure to provide a notice of loss may prejudice the ability of the insurer to inspect the loss, identify the cause and extent of damage, and determine applicable coverage under the SFIP.

Actions to Take

- The insurer should gather important policyholder information with the notice of loss: loss location, lienholder(s), coverage amount(s), temporary address (if any), contact number(s), email.
- Record flood details from the policyholder, i.e., a brief description of
 the loss, even if the loss is minor, including floodwater depth, extent of
 damage (including affected room areas), and any unique circumstances.
 This information will help the adjusting company properly prioritize and
 assign the loss. If there is a question about the accuracy of the date of
 loss, note it.

Setting Expectations With the Policyholder

- Let the policyholder know what to expect and when to expect it (e.g., when the adjuster will call back to make the appointment).
- If authorized by FEMA, follow company pre-inspection advance payment procedures according to Manual guidance.
- Provide helpful guidance the policyholder can take to help with their recovery, for example by suggesting they:
 - Take as many photographs of the building and personal property damages as possible;
 - Give information on damage tear-out, clean-up, and building dry out, especially if the policyholder intends to hire a contractor;
 - If able, remove flood-wetted materials such as carpet as soon as possible to start the dry out process;
 - Separate the damaged and undamaged property;
 - Discard hazardous items like household chemicals and spoiled foods as soon as possible after they are photographed;

JUNE 2023 EDITION CLAIMS JOURNEY – 5

- Do not throw away anything the policyholder wants to claim; save samples of flooring materials (e.g., carpet) and the like; and
- Help the policyholder know what to look out for when hiring a remediation, drying, or emergency service contractor.

Reporting Delays

When the policyholder delays the notice of loss, it is important to determine if the delay harms the insurer's ability to fully investigate the loss and the claim. Some examples include the policyholder reporting the loss after repairs are performed, or when an avoidable delay causes damage to undamaged property or changes damaged property from salvageable to non-salvageable.

In contrast, a justifiable delay could be due to an order issued by local authorities or prolonged inundation which prevents prompt access to the insured property. The adjuster must ask the policyholder questions to understand the circumstances of and reasons for the delay and report the reason to the insurer. If the late notification of loss has harmed the insurer's ability to properly and fully investigate the loss and claim, and the policyholder's explanation does not provide justification, the insurer has the right to deny the claim.

Company Rules

When faced with a reporting delay, insurers may require the use of a reservation of rights in accordance with their standard business practices for other insurance lines. The company may find that obtaining a policyholder-signed non-waiver agreement at the loss inspection is a better approach when inspecting the loss promptly is important.

Best Practices Checklist

What follows here is a non-exhaustive list of actions FEMA suggests flood insurance professionals take when policyholders submit their notice of loss:

Initial Actions

- □ Review information in the first notice of loss—contact information (phone, email), mortgagee/payees, other insureds, mailing address (if displaced), etc.
- □ Share link to Who's
 Knocking at Your Door
 (right): https://www.
 fema.gov/sites/default/
 files/2020-07/fema_
 nfip_who-knocking-yourdoor.pdf
- ☐ Set expectations with the policyholder for how the claim will progress (e.g., timing, communications, contact information) and what the policyholder is expected to do (e.g., proof of loss).



CLAIMS JOURNEY – 6 JUNE 2023 EDITION

Pre-Inspection Advance Payments (when authorized)

Option 1: \$5,000. Upon notice of loss from the policyholder with an active flood insurance policy (SFIP VII.G.1), FEMA will allow a payment on building and contents losses combined (less deductibles). The insurer must obtain verbal or written statements from the policyholder and document the following:

| | A flood (SFIP II.B) directly damaged the insured property; |
|---------------|---|
| | The source of the flood; |
| | A brief description of how the flood occurred, with supporting documentation from an official weather bureau or reputable news media; |
| | An explanation of other flood effects to support that loss is in excess of the advanced amount (e.g., flooding on street, neighboring properties); |
| | Approximate floodwater depth (interior floor level, exterior); |
| | Whether the extent of damage is confined to an area subject to coverage limitations or not; |
| | A brief description of damage to the building and personal property items; and |
| | Any prior loss, to avoid duplicated payment for non-repaired property items. |
| all 1 \$20 | cion 2: \$20,000. With more substantive documentation to complement the information required by option 1, the insurer may offer payment up to 0,000 on building and contents losses combined (less deductibles) when y also obtain: |
| | Photographs depicting floodwater depths and damage to property; and |
| | Verification of any out-of-pocket expenses related to repair or replacement of insured property (e.g., receipts, invoices, etc.) |
| | If evacuated, don't return to the property until it is safe to do so. |
| | Take photographs and videos of the flood damage to the items, especially if discarding them. A policyholder should not dispose of non-hazardous or non-perishable items prior to an adjuster's inspection. |
| | Save swatches and samples of any discarded items (e.g., carpet, wallpaper, furniture upholstery, curtains) so that the adjuster may review the type and quality. |
| | Record serial numbers for large appliances and building machinery and equipment. |
| | Gather any receipts you have for high-value flood-damaged items. |
| | Take steps to prevent mold. |
| • | The SFIP does not provide coverage for additional living expenses. |
| • | When hiring contractors, repair technicians, or clean up services, |
| - | remind the policyholder to contact their insurer or adjuster before |

Coverage Reminders

Policyholder Tips

signing a contract.

JUNE 2023 EDITION CLAIMS JOURNEY - 7

Policyholder Representatives

NFIP insurers may not disclose a policyholder's information to a policyholder's representative or allow a representative to act on behalf of a policyholder without obtaining a letter of representation signed by all policyholders named on the policy. At minimum, a letter of representation must include:

- · Policyholder's full name;
- · Policyholder's current address;
- Policyholder's date and place of birth;
- · Name of third-party representative; and
- Statement from policyholder authorizing the authorized representative to act on their behalf and for the insurer to release records to the representative.

The policyholder's signature must either be notarized or submitted with the following statement prescribed by 28 U.S.C. 1746:

I declare (or certify, verify, or state) under penalty of perjury that the foregoing is true and correct.

Executed on (date). (Signature)

CLAIMS JOURNEY – 8 JUNE 2023 EDITION

First Contact Call



Policyholder Communications

The adjuster must contact the policyholder or their chosen representative within 48 hours of receiving the loss assignment. FEMA expects the adjuster to show compassion and empathy when discussing the loss and arranging the property inspection.

The adjuster should use the opportunity of the first contact call to establish trust with the policyholder. This begins by showing patience with the policyholder and actively listening to their concerns before addressing the next steps to their claim journey.

Discussion with the Policyholder:

- ☐ How to prepare for the inspection;
- Encourage the policyholder to initiate mitigation steps to avoid further damage;
- □ Ask them to begin to document their loss; and
- □ Share other helpful guidance in case they need to hire services (e.g., electrical, HVAC, damage tear-out, drying services).

CUSTOMER EXPERIENCE

Prioritizing GP Losses

When dealing with commercial losses, it is necessary to inspect the property as soon as possible after the notice of loss. This will benefit the policyholder by preserving the ability of the adjuster to inspect the damage and help control the claim handling.

Actions to Take:

- Establish a mutually agreed-upon date and time (or window of time) for the inspection.
- If the date or time of inspection is delayed (e.g., nature of the flood; scheduling issues), tell the policyholder how to prepare for the inspection, photograph their building and personal property damages, preserve flood waterlines, initiate mitigation steps to avoid further damage, start the cleanup process, and what to know before hiring any service for damage mitigation, drying, or repairs.
- A good practice here is to obtain the policyholder's email address and follow up the first contact call with a message confirming the inspection date and time, basic instructions towards recovery and the claim process, and attaching PDF copies of the NFIP Claims Handbook and ICC brochure.
- It is best not to discuss coverage limitations (basements or post-FIRM elevated buildings) prior to the inspection. Wait until you can confirm facts that will be gathered during the inspection.

Inspection



Overview

The NFIP requires all losses to be assigned to a qualified adjuster. Adjuster professionalism, empathy towards the policyholder for the loss to their property and potential financial ramifications, and meaningful communication are key aspects to the inspection. This helps to build trust and lay the groundwork for a prompt and successful claim resolution. The adjuster should spend time with the policyholder explaining how policy coverage applies



to the policyholder's loss and what is necessary for the claim process. The adjuster should give a realistic timeline for completion of the estimate.

Professionalism

Adjusters should be punctual for inspections, present themselves in a professional manner, and communicate any delays. If the adjuster believes the inspection will be delayed, they should inform the policyholder.

Adjusters should wear professional attire and present their FCN card and any government-issued photo ID to the policyholder at the start of the inspection. This demonstrates professionalism and builds trust.

FEMA expects claim professionals to:

- Communicate the coverage and limitations to policyholders during the inspection.
- Tour the building with the policyholder to view damage and hear concerns.
- Help the policyholder document their loss and provide a recommendation
 on the claim to the policyholder and the insurer. It is very important for the
 adjuster to fully investigate the loss and spend time to document the claim
 for a successful claim journey.

CUSTOMER EXPERIENCE

Consider the Context

When conducting an inspection, adjusters should avoid situations that could cast them in a bad light or inadvertently offend the culture or values of the policyholder.

When minors are present in the building that requires inspection, the adjuster should never enter unless there is an adult present, preferably the policyholder or policyholder's representative.

CLAIMS JOURNEY – 10 JUNE 2023 EDITION

Policyholder Interactions

The policyholder is in the best situation to tell the adjuster what is important to them and what was damaged as a result of the flood. Accordingly, the adjuster should invite the policyholder to discuss the loss and have them conduct a tour of the property. Giving the policyholder the opportunity to lead a room-by-room tour of the property will allow the adjuster to listen and take notes. As part of active listening, the adjuster should hold off on taking photographs until later in the inspection. At the end of the tour, the adjuster should spend time

CUSTOMER EXPERIENCE

Getting the Reason Right

Words matter when communicating with the policyholder. Be sure to distinguish between similar but separate concepts. For example, there is a difference between a finding of no general condition of flood and no direct physical loss by or from flood. Using the right terminology can build trust and avoid unnecessary conflict.

with the policyholder and review what was learned to ensure information was captured correctly and all concerns were understood.

Cause of Loss

On every flood claim, the adjuster must confirm whether a flood, as defined in the SFIP, occurred at the described location or in the area. The adjuster must also confirm direct physical loss by or from flood. If there was a flood in the area, the adjuster must confirm the flood was the proximate cause of damage to insured property. This may require the adjuster to canvass the nearby properties for observations from neighbors that describe the events in the area or at their location. When documenting a flood that is in question, the adjuster should search the local weather bureau for past storm or flood forecasts, warning bulletins, or other posted public statements. A search of the internet for related articles from local news outlets or publicly posted social media may help to support the adjuster's recommendation. For some events, contacting the nearest police or fire department may be needed to help to confirm a flood.

ADJUSTER TIPS

Documenting No Condition of Flood

When the adjuster cannot find evidence of a flood, the claim file must include documentation that supports the facts. For example:

- Photographs showing the lack of an exterior waterline on the building at the lowest adjacent grade;
- Lack of flood-borne debris in the yard; undisturbed vegetation in the yard and in the areas immediately adjacent to the described location; or
- Interview notes obtained from a canvass of neighbors and nearby building occupants.

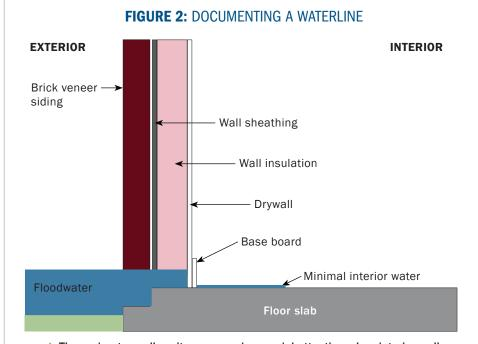
If the cause of damage to property is understood by the adjuster, such as water entering through or around a window, door threshold, ceiling, pipe, or drain, etc., photographs of the source and other related evidence should be provided to support the adjuster's recommendation.

The adjuster must document:

- When the flooding began, when the flood receded, and the source of the water; and
- Whether the flood caused direct physical loss to insured property.

Documenting and Measuring the Waterline

Whenever a building floods, it has a waterline. Proper documentation of the waterline is critical to determining the extent and scope of damage, but a missing or unclear photographic record of the waterline makes it difficult or impossible to support that a flood occurred or to validate the scope of loss. Improper documentation can call into question the entire adjustment or payment recommendation. Therefore, adjusters must take extra time to locate and properly measure, photograph, and document waterlines.



- ▲ The perimeter wall cavity may require special attention when interior wall damage is not visible and the exterior floodwater height is above the common point with the interior floor level. The adjuster may need to request permission to cut a small hole into the drywall at the baseboard level in an inconspicuous wall location (e.g., closet) or use a prodding tool with a moisture meter to investigate.
- Record the highest exterior waterline on the building. It is always located at the lowest adjacent grade (LAG).
- Recording the minimum exterior waterline, located at the highest adjacent grade (HAG), may be helpful on certain losses.
- Photograph the full height of the measured waterline from the ground to the top of the waterline.
- Take several measured interior waterlines, erring on the side of having more documentation of the waterline than less. If the building has more than one floor, there should be photos that correspond to each level,

CLAIMS JOURNEY – 12 JUNE 2023 EDITION

- i.e., measurements for the basement, main floor, a sunken living room, attached garage, etc.
- If the adjuster cannot find a waterline, the adjuster should confirm that they thoroughly sought out elusive waterlines before documenting the lack of a waterline. The adjuster might consider:
 - On the exterior: Behind an outdoor HVAC unit, around support posts, underneath a porch or deck.
 - In a crawlspace: Interior sides of foundation walls, piers, floor joists, or plumbing lines. Note that water damage to the insulated main supply duct is not always an indicator of flood inundation, but may instead be attributable to long-term exposure to condensation from under-insulation or a leak in the supply trunk line.
 - On the interior: Inside a storm door on the exterior door threshold, or on the unfinished MDF backside of particleboard furniture, furniture legs, etc.

Photographs

Take as many photographs as necessary to support the claim recommendation. This includes photographing the evidence of flood or no flood; photos that support the policy rating, policy coverage, covered scope of flood damage; and non-covered damage due to other perils or other causes of damage.

Describing Photographs. It is important that photographs are meaningful and properly described with an annotation.

It may help to categorize photographs:

- Existence of a flood or no flood;
- Policy rating and coverage support, for example basement, non-basement, elevated, sunken living

rooms, detached garage eligibility, SFIP-eligible porches, and non-covered property such as decks, patios, open porches, etc.;

 Scope of damage, e.g., exterior and interior waterlines, damage by or from flood to support repair or replacement, and quality of finishes;



▲ Example of a questionable photograph: no flood debris, would not support a recommendation of damage by or from flood.



Example of a good photograph: clear picture of the waterline with measurement.

- Damage to building and personal property (quantity/quality);
- Items of note, such as exceptional value, severe damage, complex repair procedures; and
- Special issues, such as foundation or engineering issues, questions regarding the lowest floor status, or building elevation status.



▲ Example of a sub-par photograph: photo at a distance, building obscured.

Damage Assessment

As the adjuster undertakes the inspection, they should look to document as much relevant information as possible to help with additional claim adjustment and examination. This information includes but is not limited to:

- · An assessment of all property damage;
- Evidence relevant to the recommendation of whether it is possible to repair or necessary to replace damaged property;
- Notes with details describing building and content loss items;
- · The quantity and quality of damaged property; and
- A listing of all machinery and equipment, with serial numbers.

Assessing Mold and Moisture Damage Above the Waterline

During the inspection, it is important for the adjuster to determine if any damages above the waterline were caused by moisture and mold due to the policyholder's failure to remove flood-wetted property items in a timely fashion or from rain or wind-driven rainwater, versus whether or not any of this damage was caused directly by the length of time floodwater remained inside the building or from prolonged exposure of flood-wetted material after floodwaters receded due to lack of access to the building beyond the policyholder's control.

In view of this, the adjuster can gain a better understanding here by noting the timespan between the following specific dates:

- · Date of loss;
- Date the building became accessible once floodwaters receded;
- Date the policyholder reported their loss;
- Date of inspection:
- Date of interior damages removal and salvageable materials cleaned and treated:
- Date the building electrical and HVAC building systems were restored; and
- · Date structural drying began.

The adjuster should document the reason for the passage of time in the claim file or obtain a signed statement from the policyholder to help support the claim. If the amount of time is believed to be unreasonable, the adjuster must determine if the delay contributed to the damage above the waterline.

Because any policyholder's claim is at risk of incurring non-covered damage above the waterline, the insurer and the adjuster should approach this issue

CLAIMS JOURNEY – 14 JUNE 2023 EDITION

by addressing its potential to the policyholder at the earliest opportunity during the claim journey: at the first notice of loss, first contact call by the adjuster, or at the loss inspection. For more information on this issue, see this FEMA decision memo in response to a policyholder's appeal.



Handling a Claim with Multiple Perils

The SFIP is a single-peril policy and will only pay for direct physical loss by or from flood to the insured building and personal property. When a claim assignment or loss inspection reveals the involvement of flood damage and damage from another peril, information about other insurance coverage from the policyholder is needed to complete the claim. Additionally, the adjuster will have to spend additional time when assessing and documenting the damages from flood and the other peril.

Handling a flood claim with another peril often arises from claims stemming from a tropical weather system or a winter northeaster. However, losses with flood and another peril are not limited to these types of events. In some states, insurance regulations require homeowner's policies that cover fire to also cover damage caused by flood or mudflow when the flood or mudflow is considered connected to the fire event, even if the same policy has a coverage exclusion for flood or mudflow. Another common example is when a sewer backup occurs from a flood in the proximate area, damaging property inside a basement. The homeowner may have a rider on their homeowners policy

ADJUSTER TIP

Attributing Damage

The terms "peril" and "other cause of loss" are not interchangeable. A peril is a separate cause of damage that occurs from the same event causing the flood, while other cause of loss is a broader term describing causes of damage that occur separately before or after the flood event.

that can cover the same loss. Before any claim recommendation is given to the policyholder or flood insurer, the NFIP requires the adjuster to understand the full scope of damage, the division of damage between perils, and the potential payment implications involving other insurance coverage.

What to do at the inspection

- At the outset, if you determine at least one other peril is involved, separate the activity you are to perform on the loss assignment into two parts: one for flood, and a second for the other peril.
- Perform all required inspection activities as normal, as if flood is the only cause of damage involved. This includes documenting a condition of flood and photographing evidence of exterior and interior flood waterlines. Confirm the full scope of flood damage with plenty of photographs.
 For example, if the height of interior floodwater is 25 inches, show this

waterline in photographs with respect to a doorknob, kitchen countertop, desktop computer, tabletop television, garage disposal, toilet seat, and the like. This helps to document what installed property items are just below or just above the 25-inch interior flood waterline. Apply the same thinking with photographing exterior building damage and the exterior waterline measurement.

- · Document damage from the other peril including:
 - Damaged property below the waterline not characteristic of flood damage, such as wall framing structurally damaged by wind but not by flood inundation damage.
 - Damaged property above the exterior and interior waterline such as from rainwater, wind, moisture, or mold or other perils. Be sure to photograph damage from wind and wind-driven rainwater, noting the difference between wind-driven debris and flood-borne debris, as well as the directional orientation of wind damage versus the direction of flood's velocity flow or wave action.
 - If there is damage from fire or smoke, note that fire is easy to document in photographs, but damage from smoke is not. Whenever smoke damage is involved, this increases the importance of obtaining other insurance information and coordinating and confirming the scope of damage with the other insurance adjuster(s).
 - Note the extent of damage with greater detail where the scope of the other peril is close to, adjacent to, or overlaps with the scope of flood damage.
 - The adjuster needs to thoroughly document the full scope of damage with photographs so that the efforts to properly attribute the scopes of loss between flood and the other peril will not create questions or concerns for the policyholder or the examiner.
- During the damage assessment part of the inspection, it is important for
 the adjuster to decipher what damage above the waterline was caused by
 moisture and mold due to the policyholder's failure to remove flood-wetted
 property items in a timely fashion, versus rain or wind-driven rainwater, or
 whether or not the damage was caused directly by or from flood due to the
 length of time floodwater remained inside the building, or from prolonged
 exposure beyond the policyholder's control.
- Once the adjuster has completed the damage assessment and obtained the photographs necessary to fully document the claim of covered damage and scope of non-covered damage, the adjuster should discuss what happens next with the policyholder. This includes discussing the overall scope of flood damage and scope of damage from other perils, including other causes not associated with the date of loss.
- In addition to the normal discussion points, the adjuster should request the following information regarding other insurance that may also covers the loss:
 - Name of other insurance carrier;
 - Policy number;

CLAIMS JOURNEY – 16 JUNE 2023 EDITION

- Claim number;
- Other adjuster name;
- Phone number and email address; and
- Agent's contact info.

What to do before sending the Preliminary Report

In addition to normal adjuster duties, with the Preliminary Report form:

- Send all photographs from the inspection with annotations for each.
 For photos supplied of the exterior, make sure the annotation notes the anatomical directional of the building—for example: "north side, SW corner, or rear crawlspace."
- If not already obtained, send an email to the policyholder requesting the other insurance info and the contact info for both the other adjuster and the other insurance agent
- If deciphering the extent of flood damage and the potential overlap
 with the other peril is considered problematic or challenging, the
 adjuster should complete a request to the insurer for a forensic damage
 assessment completed by a state licensed Professional Engineer (PE).
 This request should concisely explain the issue justifying the request.
 The request should include a copy of the Preliminary Report with all
 photographs, including any policyholder-provided photographs with the
 engineer's inspection request.

What to do before completing the flood insurance estimate

 If the scope of flood damage does not overlap or border damage from the other peril, and these facts are well-documented in the adjuster's photographs, there is no need to coordinate the claim with the other adjuster.

Example: flood inundates the interior building to two feet, creating a four-foot scope of damage with wall painting to the ceilings. Wind also damages the roof and nothing more. The scope of damage for both perils (flood and wind) do not overlap and do not border the other. The adjuster addresses these facts in the other insurance section of the narrative report, and handles the claim to its conclusion, as normal.

 If the scope of flood damage overlaps or borders the scope from the other peril, the flood adjuster should make contact with the other adjuster to confirm the extent of damage from the other peril.

Example: flood inundates the interior building to two feet, creating a four-foot scope of damage with wall painting to the ceilings. Wind also damages the roof, which causes rainwater to damage the drywalled ceiling requiring replacement. The scope of damage for both perils (flood and wind) border the other. To ensure the other insurance claim does not also paint the walls, since the ceiling drywall replacement affects the painted seam at the wall and ceiling, the adjuster should contact the other insurance adjuster to ensure no payments overlap.

If there is agreement of scope of damage between the flood adjuster and the other adjuster, document the call in the claim file notes and agree with the other adjuster that whoever completes their respective insurance estimate first will sent the same to the other and confirm the agreed scope.

- If there is disagreement, request to exchange photos to better understand the scope and cause of damage. If the disagreement continues, note the scope in question and contact your supervisor to see if the other adjuster's scope is correct, or if a forensic damage assessment by a state licensed PE needed. When the scope in question is resolved with the appropriate documentation, the adjuster should obtain a copy of the other adjuster's insurance estimate and any supporting engineer's report and complete the claim accordingly.
 - If the other insurance estimate is not complete by the time the flood estimate can be finalized, complete the flood estimate and zero-out the price of any overlapping line items in the estimate which the other adjuster feels is required on the other insurance estimate, or which is supported by the PE's forensic damage assessment. Send an email with the flood insurance estimate to the other adjuster explaining the scope of damage and include a copy of the engineer's report.
- If the combined flood and other peril estimates to repair exceeds the value of the building (see detailed building valuation), or if the building is non-repairable (e.g. slab-only remaining or washed-away building), the building is a total loss and the claim payment is based on a detailed building valuation, less the scope of damage from the other peril, applicable depreciation, and the policy deductible. If this net value exceeds the policy limit, the claim payment is the policy limit.

What to do when completing the recommendation to the policyholder

- Record notes in the insurance estimate that describe the scope of flood damage versus where the scope of damage from the other peril begins.
- If you received the estimate from the other adjuster, indicate the same in the estimate and confirm the flood scope versus the scope of damage covered by the other insurance coverage.
- On certain claim assignments, the adjuster may find it more useful to list the full scope of flood damage and the full scope of damage from the other peril, while "zeroing out" the unit price for the line items for the other peril. Such an effort may help resolve or avoid a challenging issue or assist with understanding the coverage application of the SFIP on the flood insurance claim.
- Document your estimate to the policyholder in a way that is not overwhelming, but answers potential questions before they are asked.
- If the SFIP Other Insurance provision requires a proportional distribution of the loss with the other insurance claim, complete your math calculations on a separate document page and provide it to the policyholder with the insurance estimate. When completing the other insurance calculations,

CLAIMS JOURNEY – 18 JUNE 2023 EDITION

make sure all math functions are within a single arithmetic expression on one side of the equal sign.

Example: When a basement floods from sewer backup (SBU) where flood is in the proximate area and the proximate cause, the SFIP pays with limited coverage and the other insurance policy pays with full coverage up to the SBU limit (see other policy declaration page). The adjuster must pro-rate the claim based on the total amount of insurance involved, flood Coverage A amount plus the other insurance sublimit amount, noting that the SFIP is primary up to the other insurance deductible.

Flood policy Cov-A: \$200,000 / \$2,000 deductible

Other insurance SBU sublimit: \$30,000 / \$1,000 deductible

Scope of covered damage under SFIP = \$40,000

Proportion of flood insurance to the total amount of insurance involved, multiplied by the amount of SFIP covered damage less the other deductible, plus the amount of the other deductible, less the flood policy deductible, equals payable flood claim before any non-recoverable depreciation:

 $200,000 \div (200,000 + 30,000) \times (40,000 - 1,000) + 1,000 - 2,000 =$ \$32,913.04 SFIP covered RCV payable amount

It is important to perform all math functions on one side of the equal sign to avoid a math error; the above is performed on the left side. Based on the above, start with the math functions within the parentheses first, then complete the math expression in order from left to right.

In this example, the net payable under the flood claim is \$32,913.04 of the SFIP-covered loss before any non-recoverable depreciation. The other insurance should cover the difference plus the value of property items not covered in a basement under the SFIP, less the other insurance deductible, up to the SBU sublimit.

Special considerations when causation is unknown and other peril policy pays without an estimate or consideration of multi-peril involvement.

To evaluate a reasonable settlement under the SFIP, it is important to consider that the other peril policy payment may include items not covered by the SFIP, such as pool decks, decks, elevators, carports, patios, patio covers, and sheds. The other policy may also cover code compliance or provide increased payments for a total loss. Working with the policyholder, the flood adjuster should help them:

- Establish a pre-loss property value based upon general contractor pricing to rebuild and replace (with like kind and quality) the SFIP-insured building, other structures, and equipment existing at the time of loss.
- Identify the quality of finishes and equipment within each structure at
 the time of loss. A subject matter expert (appraiser) may be required for
 an itemized, detailed valuation of all buildings, structures, and building
 equipment.

• Use a subject matter expert (engineer), if necessary, to determine the cause of loss and apportion the damage to each involved peril.

Using the information provided by the subject matter experts, the adjuster should evaluate the information to recommend if payment is owed or if the other peril settlement paid the policyholder the pre-loss value of the SFIP-covered property. The adjuster should assist the policyholder with the following:

- Determine what was included in the other peril settlement by reviewing the other peril policy declarations page to identify the building, other structures, personal property, and loss of use, or a combination of these.
- Deduct the values of property not covered by the SFIP from the other peril settlement (e.g. - the SFIP does not cover pools or pool decking so these would not be included).
- List what property is equally covered under the SFIP and other peril policy, identify the items already paid for under the other peril, and assist the policyholder in not making duplicate claims for the same items under multiple policies for multiple perils..

If payment is owed under the flood policy, apply non-recoverable depreciation and the deductible to determine the amount payable under the flood claim, subject to coverage limits.

The above list is illustrative and not exclusive because different and unexpected issues arise in claims, and it is not possible to include every situation. Proactive handling and effective timely communication of these complex claims will help ensure that policyholders receive every benefit available under the SFIP. If there are questions about what to do, contact the respective insurer for guidance.

What to do when completing the closing report

- The narrative report should include a section that discusses Other Insurance Coverage and include a general description of the scope, details, and other adjuster contact info. If the claim requires a proportional loss distribution, make sure to include a copy of the other insurance calculations.
- Include all copies of emails sent or received regarding other insurance from the agent, other adjuster, or the policyholder, including the other insurance estimate.

ADJUSTER TIP

Anticipate Questions

Just like with the policyholder recommendation, the adjuster should approach the closing report and narrative with the idea to answer questions before they are asked. This builds trust, avoids phone calls, and prevents claim processing delays.

CLAIMS JOURNEY – 20 JUNE 2023 EDITION

Flood in Progress

FOR MORE INFO

See Post-Wildfire Exception for Waiting Period, in 2. SFIP Guidance on page Eligibility-8 The SFIP will not pay for damage caused by a flood that was a continuation of a flood that existed prior to coverage becoming effective or on or before the day the application and payment for coverage were submitted to the insurer.

- In other words, the SFIP does not insure damage from a flood that began before a new policy's waiting period (or coverage, if no waiting period) began, even if the flood did not damage the insured property until after the waiting period (or coverage) began. If a flood was already in progress before a policyholder requested an increase in coverage on an existing policy, the SFIP will only insure damage that occurred to the insured property from the same flood event after the waiting period (or increased coverage, if no waiting period) began, to the lesser policy limits.
- When a flood claim is reported, the insurer must determine when the flood started and if the flood-in-progress exclusion applies. The adjuster must
 - investigate if a flood is already in progress on or before the date the policyholder submitted the application for coverage under the SFIP and the correct premium paid.
- The adjuster should interview the policyholder and conduct a neighborhood canvass to determine the location of the floodwaters in relation to the insured property location at the time the policy became effective. In the narrative, the adjuster must detail their process and evidence used for recommending coverage or denial under the SFIP.

ADJUSTER TIP

Flood Data Sources

Data available to assist in determining the time of a flood occurrence include:

- The National Oceanic and Atmospheric Administration (NOAA) for data on river and lake levels;
- News reports and social media or other sources that may help an adjuster to determine when flooding was first reported; and
- Community officials for assistance in determining lake or river levels.

Whether a flood is in progress for a claim is evaluated on an individual basis. FEMA will apply the V.B. Flood in Progress exclusion in the SFIP regardless of individual property, city, county, or parish boundaries. FEMA does not interpret the V.B. exclusion as triggered only when floodwaters physically touch the insured building.

Flood-in-Progress Adjustment Tips: Evidence that a flood may be in progress on or before the date the policyholder submitted the application for coverage or request for additional coverage under the SFIP and the correct premium may include:

- A flood in the area where the insured building is located caused by the same source of flooding as the flood on the insured property; or
- An event initiating a flood that causes damage, such as: a spillway opening, a levee breaching, a dam releasing water, or water escaping from the banks of a waterway (stream, river, creek, etc.).

FOR MORE INFO

See 44 CFR Pt. 61, Appendix A(1)-(3), V.B "Flood in Progress."

FOR MORE INFO

FEMA will post flood in progress information at https://nfipservices.floodsmart.gov/claims/flood-in-progress.

When a loss occurs on or before the date the waiting period for coverage began or when there is evidence that a flood may have been in progress on or before the date the policyholder submitted a request for additional coverage under the SFIP and the correct premium, the adjuster should identify and investigate the following:

- The date the policy was purchased;
- The date the policy or additional coverage went into effect;
- The date the flooding as defined by the policy at II.B began;
- Evidence of flood prevention prior to the effective date of the policy (e.g., temporary levees, sandbagging, constructed berms, pumps); and
- Objective data sources.

FLOOD-IN-PROGRESS POLICY EXCLUSION

RESONARILY takes 30 days for a policy to become effective a policy to become effective.

Phodoin progress on an exclusion mut provers the National Flood insurance Progress (NIP) from paying a claim for damage caused by a food improgress for the process of the process of the policy and claim for damage caused as policy.

Discussed from a food that document after the process of the policy becomes effective in advanced from a food that document as one of the policy becomes effective.

SCENARIO 1

Discussed from a food that document after the process of the policy becomes effective in convention and that the policy in effective.

SCENARIO 3

SCENARIO 3

SCENARIO 3

SCENARIO 4

Discussed from a food that document after the policy becomes effective in convention and that the policy in effective.

SCENARIO 5

SCENARIO 5

SCENARIO 5

SCENARIO 5

Discussed from a food that document after the policy becomes effective in convention and that the policy in effective.

SCENARIO 5

SCENARIO 5

Discussed from a food that document after the policy in effective.

SCENARIO 6

Discussed from the date of the policy becomes effective in and convention and the policy becomes effective in any during the scenario process pay to the policy becomes effective in any during the scenario process pay to the policy becomes effective in any during the scenario process pay to the policy becomes effective in any during the scenario process pay to the policy becomes effective in any during the scenario process pay to the policy becomes effective in any during the scenario process pay to the policy becomes effective in any during the scenario process pay to the policy becomes effective in any during the scenario process pay to the policy becomes effective in any during the scenario process pay to the policy becomes effective in any during the scenario process pay to the policy becomes effective in any during the scenario process pay to the policy becomes effective in any during the scenario process pay to the po

▲ A Flood-in-Progress explainer is available on floodsmart.gov. Click the image above to view it online.

If the adjuster needs assistance in confirming when a flood began, the adjuster should notify the insurer.

Building Scope

The scope of damage includes room measurements, preliminary damage findings, and photographs that document and describe the quantity, quality, and extent of damage to insured property. The adjuster should account for conditions unique to the loss or location and factors such as exceptional quantities, craftsmanship, or assemblies, which may require an adjustment to the scope and price to repair. Adjustments of this nature should be documented by the adjuster with a notation in the estimate under the applicable line item.

The NFIP requires the adjuster to submit an itemized listing of all damaged property items, organized room-by-room, in the unit-cost style of estimating. The unit pricing should include all costs related to labor, material, and equipment usage, and only include the expense which restores the property with like kind and quality material and labor. Pricing should be reasonable and customary to the loss and location.

Note: It is important for the adjuster and policyholder to identify damaged items that are salvageable and require cleaning, refinishing, or repair, or if the damages are non-salvageable and require replacement.

Important: The adjuster must consistently document all state and local sales tax on applicable goods or services, subject to applicable depreciation.

Inform the policyholder that once they obtain a signed agreement with a contractor, if differences exist with the insurance estimate, it may be necessary for the adjuster, supervising adjuster, or the claim examiner to communicate with the policyholder and the contractor to understand the pricing differences or explain coverage issues to reach a claim settlement.

Personal Property (Contents)

FEMA expects the adjuster to list, document, and value the entire contents loss and provide the list to the policyholder for review. If the policyholder

elects to complete the inventory, the adjuster is expected to start the inventory and ensure that the policyholder understands how to document the remaining contents.

The adjuster must include documentation to support the claimed loss by photographing the extent of damages, quantities, qualities, and value. The adjuster



must ensure coverage and depreciation are appropriately applied to their recommendation. Adjusters must also explain their judgment regarding recommending repair or replacement when it may not be apparent to the policyholder or the examiner. The contents inventory should include notations specific to the applicable line item regarding descriptions of quality, make, model, serial number (when applicable), quantity, age, special limit item, and cost to replace with like kind and quality at current pricing.

The adjuster should list damages room-by-room, priced individually with like kind and quality, and include all costs related to applicable tax, removal, shipping, assembly, etc. Each replaced item must individually include a fair and reasonable rate of depreciation representing the age or physical condition of the item at the time of loss.

The adjuster should promptly address any salvage or buy-back opportunity with the policyholder or with a third party, with an explanation in the interim or narrative report. When the policyholder agrees to buy back items, this should be fully disclosed in the content loss as a credit under the applicable line item.

Discussion



Compassion

All claim handlers, including the adjuster, must understand that after a flood loss, the policyholder is experiencing a challenging time in their life. This experience is not the same for every policyholder. Policyholders may experience

different levels of stress from the flood event at different stages during their recovery process. The plight and recovery of every policyholder is our primary focus, and FEMA relies on the patience and empathy of adjusters to create the best claim journey for policyholders. To this end, FEMA recommends the following:

- Provide written materials. Provide a copy of the:
 - NFIP Claims Handbook, and
 - ICC Fact Sheet.

CUSTOMER EXPERIENCE

Staying in Contact

FEMA expects its adjusters to provide their local contact information and the phone number for the supervisor's office to each policyholder they work with.

• **Explain coverage**. Spend time reviewing the SFIP with the policyholder, showing them the policy language or explaining how certain provisions or terms apply to their claim. This includes discussing both coverage and non-coverage issues. Inform the policyholder about the adjuster's role in helping the policyholder document their claim and make a recommendation to them and the insurer, explaining and showing support

for that recommendation. The SFIP provides adjusters no authority to approve or deny claims or to tell the policyholder what the insurer will pay.

• Explain the claim process and set expectations. Inform the policyholder of the general steps in the claim process and how long it will take. When can the policyholder expect an advance payment (if requested)? When will they receive the adjuster's recommendation? When will the insurer make a claim decision and any payment?

ADJUSTER TIP

Claims Questionnaire

A policyholder-completed and adjusterreviewed claim questionnaire is a key document that helps to better understand the claim and support the adjuster's recommendation. It can also help avoid miscommunication, prevent a claim handling oversight, and avoid a processing delay. FEMA encourages their use on all NFIP claim files.

CLAIMS JOURNEY – 24 JUNE 2023 EDITION

- Confirm details. Prevent process delays for the policyholder by confirming the correct mortgagee, mailing address, and all payees named on the Declarations Page.
- **Be aware of other disaster recovery programs**. Policyholders may need other types of assistance to recover.

Post-Inspection Advance Payments (When Authorized)

In a large flooding event, FEMA will generally authorize advance payments to policyholders via a bulletin. When requested by the policyholder and recommended by the adjuster, the adjuster must verify the mailing address so the insurer sends the payment to the correct location.

Option 1: 25 percent advance. Post-inspection, NFIP insurers may issue an advance payment of up to 25 percent of the reserve amount indicated on the Preliminary Report for each coverage type (i.e., building, contents), less deductible(s). The adjuster provides the insurer with the Preliminary Report and any other applicable documentation normally submitted or required with the Preliminary Report. This includes, but is not limited to:

| Photographs; |
|--|
| An Advance Payment Request form signed by the policyholder |
| Any underwriting memoranda; |
| An ADPA; and |
| An adjuster narrative addressing any prior NFIP paid loss. |

Option 2: 50 percent advance. The insurer may issue a larger advance payment amount when they obtain more substantive documentation. The NFIP allows a payment of up to 50 percent of the reserve amount indicated on the Preliminary Report for building coverage only, less deductible. For this type of post-inspection advance payment, in addition to obtaining and verifying the documentation listed in the preceding paragraph, the insurer should also obtain a signed contract between the policyholder and the contractor, along with the estimate of repair. The estimate should itemize the repair and cost to insured property.

Option 3: Building Valuation Loss Assessment (BVLA). The insurer may issue a post-inspection advance payment based on the FEMA-authorized BVLA advance payment method. In addition to the Preliminary Report and any other applicable documentation that is normally submitted or required with the Preliminary Report, including but not limited to:

| reliminary Report, including but not limited to: | | |
|---|--|--|
| ☐ The proper photographs; | | |
| ☐ An Advance Payment Request form signed by the policyholder, | | |
| ☐ Any underwriting memoranda; | | |
| ☐ An APDA; and | | |
| ☐ An adjuster narrative addressing any prior NFIP paid loss. | | |
| | | |

The adjuster must also submit a properly completed BVLA worksheet, which is issued by FEMA following major flooding events, to the insurer.

Option 4: WYO's proprietary approach. The insurer may issue a post-inspection advance payment based on the WYO company's own proprietary estimation approach. This approach and payment method may not broaden or change any coverage term in the SFIP. The insurer must document any deviations from normal FEMA processes and include a reference to the proprietary process in the claim file. As with the BVLA advance payment method, a claim payment under the insurer's own proprietary estimation approach is subject to all FEMA claim documentation and payment standards and requirements.

Advance Payments Exceeding the Insured Loss

Adjusters and examiners must avoid recommending and issuing advance payments that exceed the final total claim payment. Adjusters and examiners should account for the following factors when determining the amount of an advance payment in order to avoid issuing an advance payment in excess of the insured loss:

- Amount of deductible(s);
- · Interior water depth;
- Other non-flood related damage such as wind, water, etc.;
- Pre-loss condition and ACV of damaged property, especially if a previous flood payment was issued;
- Scope of damage such as when limited to a basement or lower enclosure with a post-FIRM elevated building subject to coverage limitations; and
- Use of flood avoidance measures, such as sandbags or property removed to safety.

Procedures for Issuing Advance Payments

An NFIP insurer may offer an advance payment upon written, verbal, or electronic request by the policyholder. With any advance payment, the insurer must include a written notice conditioning the advance payment on the policyholder's acknowledgment that:

- 1. The NFIP advance payment is not intended to provide reimbursement to the policyholder for non-SFIP insured expenses, such as costs related to evacuation, temporary housing while the home is non-inhabitable, a rental car to cover the loss of a personal vehicle, or any other expense not insured by the SFIP.
- 2. The issuance and acceptance of an advance payment does not prejudice or waive any claim or defense available to either the policyholder or insurer.
- 3. The issuance and acceptance of an advance payment does not constitute an admission of coverage under the policy.
- 4. The policyholder must assert the insured property has suffered an insured loss.
- 5. If the insurer determines the claim is not an insured loss, or if the advance payment exceeds the amount of the insured loss, the policyholder is ineligible for the payment and agrees to repay the advanced payment in excess of the insured loss.

CLAIMS JOURNEY – 26 JUNE 2023 EDITION

- 6. Acceptance of an advance payment will not affect the policyholder's right to seek additional payment under the terms and conditions of the SFIP.
- 7. After the claim is settled, the insurer will reduce the final payment by the amount of any advance(s) payment made to the policyholder.
- 8. Building coverage only: the insurer must include as co-payee any mortgagee shown on the Declaration Page of the policy or any known mortgagee on any advance payment for building coverage.
- 9. To finalize the claim, the policyholder must execute a proof of loss meeting the requirements of the SFIP for all amounts received, including the amount of the advance payment, except as may otherwise be authorized by the Administrator under any applicable waiver.

Explaining What the Adjuster Observed

Before reporting, the adjuster should discuss the scope of damage with the policyholder, taking care to discuss the following topics when applicable:

- Scope to clean, treatment against the growth of mold and mildew, drying out the building, and some tips when hiring repair services.
- The need to address affected building systems, such as building HVAC, electrical, and plumbing.
- The general interior scope of damage and common scope issues. Below are a few examples:
 - Carpet over finished floors, and how this is treated as personal property;
 - Recommendations to repair or replace ceramic tile floors;
 - Recommendations concerning the replacement or reinstallation of a countertop;
 - Pair and set (e.g., lower vs. upper cabinets);

ADJUSTER TIP

Scope of Damage

When discussing the scope of damage with the policyholder, start at the floor and work up. Explain cleanup, treatment, drying; foundation support soil (how to account for it); subfloors and subfloor assemblies; finish flooring; the proper scope with walls, trim work, doors, cabinets, building systems, permanent wall assemblies; and abandoned building materials.

Knowing code height measurements for items in the building builds trust: garbage disposals are often at 13 inches, so you are likely to discuss them with a 15-inch waterline but unlikely to do so with an 8-inch waterline. A similar approach can work for countertops (usually 34 inches), doorknobs (usually 32 inches), etc.

- The requirement for direct physical loss by or from flood and its applicability (e.g., electronics above floodwater with power cord in flood; moisture and mold damage within the policyholder's control); and
- Additions/extensions.

Similarly, the adjuster should discuss with the policyholder:

- Any prior losses and their impact on the claim.
- Contacting the adjuster or insurer prior to signing a contract, and what documentation the policyholder will need to provide.

Insurable Interest

- NFIP policy eligibility requires the individual or entity (e.g., property owner, tenant, or mortgagee) must have an insurable interest in the subject property. An insurable interest is an interest in the property to the extent that the owner of the interest derives a benefit from the preservation of the property and will suffer a loss from its destruction.
- Determining the insurable interest for a property is a fact-specific inquiry.
 Complex questions of insurable interest can arise involving mixed-use
 buildings with multiple forms of ownership. The NFIP can cover such a
 building under either a single policy or multiple policies, depending in part
 on whether a single SFIP form or multiple forms apply. It is recommended
 that under these circumstances, the adjuster contact the insurer for
 assistance; the adjuster may be required to submit underwriting referrals.
 The adjuster must follow the insurer's underwriting reporting procedures.
- In any situation where a question exists as to the insurable interest of the policyholder, take the following actions:
 - The policyholder must provide the documentation in force at the time of the loss, which indicates the names of all owners of the property in question;
 - All owners and the policyholder must disclose and verify all lienholders for the property, including personal property contents; and
 - The policyholder must provide the documentation in force at the time of the loss, which indicates the vested financial interest which legally connects the policyholder to the other entities.
- In order to issue payment, the insurer must obtain a signed and sworn declaration (affidavit) by all owners and the policyholder attesting that no other interest owns the property in question and no other interest has a lien on the property in question. The insurer will want all owning interests and the policyholder to sign a hold harmless, relieving the insurer of any claims made against the insurer for damage to property insured on the claimed date of loss from any other entity, individual, or lienholder whose interest in the property was not disclosed to the insurer by the policyholder(s), the owner(s) of the building, the business, or the personal property contents.
- Upon receipt of the above documentation, the insurer must submit to FEMA a request to verify that no other NFIP policy is in force at the same location. Once verified, the insurer must immediately endorse the policy with the names of all owners, individuals, and entities, with applicable lienholders for the respective property as declared.

CLAIMS JOURNEY – 28 JUNE 2023 EDITION

TABLE 3: INSURABLE INTEREST EXAMPLES

| TOPIC | GUIDANCE |
|---|--|
| Mortgagee Interest | A mortgagee has an insurable interest in the mortgaged property. |
| Shareholder Interest | A shareholder with an insurable interest in a non-residential property (e.g., a building under the cooperative form of ownership) may obtain NFIP insurance to protect their financial interest in the property from loss. |
| Limited Liability Corporation | An individual listed as an owner of an LLC that owns a residential building and who resides there may obtain NFIP insurance to protect their financial interest in the property from loss. |
| Interest in Estate | An individual or entity with a financial interest in an estate holding insurable property may obtain NFIP insurance to protect that interest from loss. |
| Rent-to-Own Agreement | If a tenant has sufficient interest in the property under a rent-to-own agreement, then the landlord and owner and the tenant both have an insurable interest. Each of them may be named insureds under the flood insurance policy. |
| Lease Requirement to Purchase Building Coverage ("Triple- Net Lease") | If a lease agreement requires a tenant/lessee to purchase building coverage, the lease will state the same. The lease will also require the tenant/lessee to repair the building when damaged and to otherwise perform normal and regular maintenance on behalf of the building owner/lessor. Therefore, the building owner/lessor and the tenant/lessee must be named on the policy's building coverage, provide the signed lease agreement in force at the time of the loss that specifies the tenant/lessee is responsible for maintaining the building (although they do not have an insurable interest themselves). Coverage for contents owned by the tenant must be written on a separate policy in the name of the tenant only, plus any declared lienholders. Tenants may not purchase building coverage if the owner or another party has purchased NFIP coverage on the same building, except as noted under the |
| | Duplicate Policies heading below. |
| Capital Lease | The term "personal property" includes property leased under a "capital lease." A capital lease is a contract that entitles the lease-holder a temporary use of an item and the right to account for the financial effect on their balance sheet. With a capital lease, the lease-holder has an insurable interest in the leased property item, which they can claim under a loss, even if the property is not solely owned by the policyholder. In contrast, an "operating lease" is a contract that entitles the lease-holder temporary use of an item but does not convey ownership rights. According to Generally Accepted Accounting Principles (GAAP), property in possession of a policyholder obtained through an operating lease cannot be represented in balancing sheet financials; therefore, it is not covered. |

Cooperative Buildings

- Buildings in a cooperative form of ownership (referred to by FEMA as "cooperative buildings") are typically owned and managed by a corporation. Their ownership is different from the condominium form of ownership:
 - Residents (shareholders) within cooperative buildings typically buy shares of the corporation, rather than the real estate (building, land, or both).
 - The corporation provides shareholders a preferential lease agreement, which affords them the right to occupy a specific space or "unit" within the cooperative building.
 - Under the rules of the NFIP, cooperative-owned buildings where at least 75 percent of the area is used for residential purposes are considered residential occupancies.

ADJUSTER TIP

Covering Co-ops

In a regular program

community, a cooperative

building can be insured

for the maximum building

coverage of \$500,000

under the GP Form in the

- Cooperative buildings are not eligible for the RCBAP Form because they are not in the condominium form of ownership.
- Shareholders of a cooperative building cannot purchase building coverage under an SFIP Dwelling Form to cover their individual units. Shareholders of a residential cooperative building can purchase the maximum amount of contents coverage under the Dwelling Form. Under certain circumstances, at the policyholder's option, 10 percent of the contents coverage may be applied to betterments or improvements to the unit made at the insured shareholder's expense.
- FEMA recognizes there may be unusual forms of cooperative ownership. Contact the insurer to determine the entities with an insurable interest. In a situation where the policyholder is found to have an interest, it may be necessary to include the cooperative corporation as an additional loss payee, as its interest may appear, and any mortgagee should also be named as an additional payee. Claims on SFIPs issued to individuals or businesses owning buildings in such cooperatives are payable, subject to all other requirements and limitations.

Actions Needed

| ☐ Obtain or complete a claims questionnaire with the policyholder, | | |
|--|--|--|
| confirming property address, permanent or temporary mailing address, | | |
| and other policy, building, and flood facts. | | |
| ☐ Discuss UW related issues. | | |
| ☐ Discuss building and personal property scope. | | |
| ☐ Documentation review: | | |
| □ Emergency repair receipts and estimates | | |
| ☐ Floodwater damage requirements | | |
| □ Personal property damage lists | | |

CLAIMS JOURNEY – 30 JUNE 2023 EDITION

| Actions | Needed |
|---------|----------|
| С | ontinued |

| Policyholder photographs |
|--|
| Signed contractor agreement with corresponding itemized estimate of repair |
| ☐ Discuss claim process. |
| ☐ Discuss proof of loss filing requirements. |
| ☐ Address involvement of third parties (e.g., public adjuster) if applicable. |
| ☐ Discuss the need for an advance payment. |
| |





Overview

All reporting from the adjuster should be limited to facts and observations that lay the groundwork for the adjuster's recommendation. A report may address the adjuster's opinion, provided it includes the explanation that justifies the adjuster's judgment. Reports should not include statements or opinions that are not based on evidence, or which do not include justification or rationale. Other type of statements, including sarcasm or demeaning commentary, are considered unprofessional and do not belong in any claim file, adjuster note, examiner note, photograph annotation, or written narrative report. Well thought out and factual reporting along with annotations on claim file photographs are important elements towards successfully supporting the recommendation of the claim.

Timely Reporting

The NFIP Preliminary Report is due within 15 calendar days of receipt of the loss assignment. The adjuster's closing report is due 30 days later. An adjuster should conclude the claim within 45 days after the Preliminary Report. When the claim cannot be concluded within 45 days, the adjuster should file an interim report every 30 days until the claim is concluded or as directed by the claims examiner.

TABLE 4: REPORTING TIMEFRAMES

| Timeframe | Action |
|---|---|
| 15 days after receipt of loss assignment | Examiner receives Preliminary Report |
| 30 days after NFIP Preliminary Report | Examiner receives signed adjusters closing report OR interim report (every 30 days until adjuster completes assignment) |
| 60 days from date of loss | Examiner has signed POL from policyholder (Note: FEMA may extend this through a bulletin.) |

CLAIMS JOURNEY – 32 JUNE 2023 EDITION

Preliminary Report

The adjuster should complete the entire Preliminary Report form and give special attention to the following components:

Reserve Amounts

Reserve the approximate value of the insured payable loss for building and personal property. Based on the initial inspection, the adjuster must recommend reserves on the Preliminary Report and provide updated reserves as the claim progresses. It is the adjuster's best approximation of the amount of damage to the insured building and personal property at the time of, and prior to, an estimate being prepared.

Building Foundation Components

- 1. A building that has a floor installed above the ground level, supported by foundation walls, shear walls, posts, piers, pilings, or columns, is an elevated building.
- 2. In a post-FIRM elevated building, a concrete slab installed within the perimeter foundation is **not** considered structural and **not** covered unless it is six inches thick and contains rebar which is driven into the building's foundation. When this type of concrete floor is at least six-inches thick with rebar, it is considered a structural component of the foundation but is not the foundation. A structural concrete floor of this type does not change the rating of an elevated building to non-elevated.

ADJUSTER TIP

Photographs

In putting together the reports, be sure to accurately label photographs and explain exceptions or recommendations in the narrative report.

3. If an elevated floor is constructed over a crawlspace and the crawlspace is below the ground level on all sides, the building is **not** considered elevated, and the building's lowest floor is the below ground level crawlspace floor, meeting the SFIP definition of a basement.

Adjuster Memo to the Insurer

When a special issue arises from the loss inspection, the adjuster should include a narrative memorandum accompanying the Preliminary Report. This may involve a customer service issue with the policyholder or a representative, help support a large advance payment (when authorized), request an outside professional, or submit an underwriting referral noting any potential policy rating issues.

Underwriting Referral

The adjuster must bring to the insurer's attention any issue involving a potentially improperly rated policy or ineligible building or contents promptly upon discovery. The sooner in the claims process the adjuster raises a potential problem, the sooner Underwriting (UW) can review the concern, minimizing delays to the loss settlement. An UW referral should cite the current rating of the policy, followed by the facts and supporting photographs. When the issue involves a potential basement or post-FIRM elevated building located

within a special flood hazard area, but the adjuster is unsure about the facts, the referral should disclose this. The insurer may need to hire a qualified outside professional service to confirm the information. The insurer must resolve all underwriting issues prior to closing the claim.

Status Update

The adjuster must submit an interim status on the claim's progress or reason for the claim remaining open if the adjuster is not able to complete the adjustment within 30 days of the Preliminary Report submission, and every 30 days thereafter until the claim is complete. The adjuster should also submit a status report anytime an issue arises that the insurer should know prior to the completion of the claim's final recommendation to the insurer. The interim status report also gives the insurer assurance the policyholder and their claim are receiving proper care and attention. The report can be a brief memorandum notifying the insurer of the claim handling status, or it can be a copy of correspondence from the adjuster to the policyholder which requests additional information or which serves as a reminder of previously requested information discussed at the inspection.

Progress Notes in File

The adjuster must note information in the file that:

- Adequately reflects the progress of the claim and communications with the policyholder;
- Details the scope of damage, calculations of replacement cost and ACV, and a diagram of the insured building with measurements; and
- Confirms receipt of documents or information provided by the policyholder.

Adjuster Preliminary Damage Assessment

The adjuster will complete the Adjuster Preliminary Damage Assessment (APDA) form as soon as possible following the initial inspection when the insured building may have suffered substantial damage. Substantial damage is defined as damage from any origin where the cost to repair the structure to its pre-damaged condition equals or exceeds 50 percent of the market value of the structure before the damage occurred. Only a community can determine substantial damage, and some communities have adopted a percentage threshold of less than 50 percent.

Providing a timely APDA allows community officials to efficiently direct resources for substantial damage inspections.

Email the APDA forms to the NFIP at MFIPClaimsMailbox@fema.dhs.gov. The subject line should read "APDA Enclosed." Submit a copy of the APDA to the company along with the Preliminary Report. When emailing sensitive PII, the information should be saved in a separate document and encrypted or password protected.

CLAIMS JOURNEY – 34 JUNE 2023 EDITION

Flood Maps

The FEMA Flood Map Service Center (MSC) website serves as the official public source for flood hazard information produced in support of the NFIP. The MSC allows users to locate official flood maps, access a range of other flood hazard products, and take advantage of tools for better understanding flood risk.

The MSC gives users access to FEMA's National Flood Hazard Layer (NFHL), a geospatial database that contains the effective flood hazard data and any Letters of Map Revision (LOMRs) that have updated the community's effective flood hazard data.

Adjusters, claims examiners, and insurers can view and download FIRMs and related products free of charge through the MSC website. The "Search by Address" feature allows users to review the flood hazard information for a specific address, a community, or geographic coordinates. When users enter an address or location, the map results show interactive flood hazard information. The "Search by Address" feature also provides the map panel number, effective date, and NFIP community name. Users also have the option to download a copy of the full FIRM panel, retrieve Letters of Map Change (LOMCs) impacting the effective panel, and easily access the NFHL viewer.

LOMA Definition

The Letter of Map Amendment (LOMA) is an official amendment, by letter, to an effective NFIP map. A LOMA establishes a property's location in relation to the SFHA. LOMAs are usually issued because a property has been mapped as being in the floodplain, but the property is in fact on natural high ground above the base flood elevation.

The LOMA officially amends the effective NFIP map. The community maintains this public record. LOMAs are included on the community's master flood map and filed by panel number in an accessible location.

LOMR Definition

A LOMR is FEMA's modification to an effective FIRM, Flood Boundary and Floodway Map (FBFM), or both. LOMRs are generally based on the implementation of physical measures that affect the hydrologic or hydraulic characteristics of a flooding source and thus result in the modification of the existing regulatory floodway, the effective Base Flood Elevations (BFEs), or the SFHA (see 44 CFR Parts 60, 65, and 72). The LOMR officially revises the FIRM or FBFM, and sometimes the Flood Insurance Study (FIS) report, and when appropriate, includes a description of the modifications. The LOMR is generally accompanied by an annotated copy of the affected portions of the FIRM, FBFM, or FIS report.

All requests for changes to effective maps, other than those initiated by FEMA, must be made in writing by the Chief Executive Officer (CEO) of the community or an official designated by the CEO. The LOMR officially amends the effective NFIP map. The community maintains this public record. LOMRs are included on the community's master flood map and filed by panel number in an accessible location.

How a LOMA or LOMR Applies to Claims

A LOMA or LOMR effectively removes a post-FIRM elevated building from the SFHA. If the policyholder obtains a LOMA or LOMR after the loss, its effective date is the date of the loss. This means that the coverage limitations to areas beneath the lowest elevated floor do not apply. A LOMA or LOMR may not be issued if the lowest adjacent grade of the property is below the BFE. If such a property has its lowest floor (enclosure floor) above the BFE, the property may comply with the NFIP floodplain management regulations. The insurer should send claims involving such buildings to the NFIP with a request for a waiver of the elevated building coverage limitation.

Use of Professional Services

Only an insurer or WYO vendor (excludes adjusting firms and independent adjusters) can hire outside professional services.

TABLE 5: PROFESSIONAL SERVICE AREAS OF EXPERTISE

| Outside Professional | Best Involved For |
|-------------------------|--|
| СРА | Forensic accounting of inventory and manufactured goods. |
| Engineer | Cause of loss, structural analysis. Cause and extent of structural damage, effective method to repair, type of building foundation, or the deciphering between flood and other perils or causes of damage. |
| Salvor | Determine financial recovery of commercial goods or the cost to repair commercial equipment and machinery. |
| Surveyor | Plat maps, grade determination, grade status of the lowest elevated floor, or other specific need regarding certified elevation of a floor, ground level, or mean highwater. |

Building Structural Evaluation

When the cause or extent of structural damage to the building, including foundation damage, is not known or presents a challenge to the claim, the adjuster should submit a written request to the insurer at the time of Preliminary Report submission.

This request should include a concise explanation to the insurer justifying why the insurer must obtain a state-licensed professional engineer. The request should include any policyholder assertion or statements about the structural damage to the building and include photographs of the exterior building, perimeter along the foundation, and underneath the building, if elevated. The request should include exterior and interior photographs of structural-related damage or claimed damage by the policyholder. The Preliminary Report form must accompany the request and all photographs must have annotations. Adjusters and adjusting firms may not directly assign the request for an engineer to any engineering firm.

CLAIMS JOURNEY – 36 JUNE 2023 EDITION

Financial Accounting Professionals

A commercial loss involving damage to a significant quantity, value, or specialized type of business contents loss may require the involvement of the services of a CPA to provide a detailed report of findings. Here the role of the expert is to promptly help document and certify the quantity and value of damaged inventory, goods in process, or raw materials. The question of financial recovery through a buy-back by the policyholder, or salvage through the involvement of a third party, can also be addressed. The CPA's involvement can also help inform the policyholder about necessary documentation and how it can be presented to best support the loss of their commercial contents quickly. A detailed report of findings is required when a financial accounting professional is engaged.

TABLE 6: WHEN TO INVOLVE AN OUTSIDE PROFESSIONAL SERVICE

| Туре | When to Involve |
|----------|---|
| Exterior | Any signs of foundation cracking or foundation movement. Any piers or pilings that are out of plumb or showing displaced connections. Any areas showing scour (washout) or erosion under or alongside the foundation. Any evidence of vertical or lateral displacement of the brick veneer or siding. Any displacement of an exterior wall. When the engineer determines the cause of damage is related to earth, soil, or ground conditions which support the building's foundation, the engineer's report should include a section that discusses the facts from the United States Department of Agriculture (USDA) written or web soil survey (WSS). If using the latter, the engineer should make sure to follow the recommendations in the WSS module, such as selecting the proper size of the area of interest (AOI). |
| Interior | Any floors that are cracked, separated, uneven, or out of level. Any structural elements that show movement including bowed or bulged walls. Any evidence of significant cracks in the interior finishes, such as cracks above doors and windows or at the corners in wall covering material. Any evidence of moisture, leaks, or hydrostatic pressure present in floors or walls. Any lower-level configuration where precise elevations cannot be determined. Any flood-damaged non-porous ceramic or porcelain tile or the like installed to the concrete substrate. |
| General | To resolve questions concerning causation or repair methodology. Other types of outside professionals can also be helpful when handling large commercial losses involving damage to inventory including salvors, accountants, etc. Note: Each building loss is different, so there will be instances where certain elements or circumstances fall outside of the ordinary; therefore, adjuster's discretion is needed. The above items are a non-exhaustive list to look for to aid the decision to involve a qualified outside professional service. |

Requirements

Insurers must comply with the following requirements regarding the use of outside professional services.

The licensure and rules regarding professional services vary by state. The NFIP insurer is responsible for making sure the professional services they hire are familiar and compliant with state licensing requirements and the rules that regulate the profession. When a report from a professional service is used to support the decision of the NFIP insurer, the report must disclose that it complies with state rules regulating licensure and professional conduct. If a report does not meet the state's requirement, the claim decision may become invalid, and FEMA will not approve the insurer's Special Allocated Loss Adjustment Expense (SALAE) Type 1 - Expert Expense request for reimbursement.

Ensuring Compliance with Applicable Laws and Use of Reports

Insurers may only rely upon the use of an outside professional service that performs work in accordance with all applicable laws regarding professional licensure and conduct. For the purposes of this requirement, insurers and their retained service providers may not assert that they are exempt from state licensing laws because they are federal employees, federal contractors, or performing work for the federal government, unless FEMA expressly authorizes an exemption in writing.

When making an assignment, insurers must verify that the entity and the individual from whom services are sought is qualified and licensed in good standing with the state where the insured property is located before authorizing an inspection.

Exclusive Reliance on Final Reports from Professional Services

When making claim decisions, insurers may only rely on the findings, recommendation, and opinion of report(s) submitted by a professional engineer when such report meets the proper disclosures and reporting standards for the report type involved.

When a report involves a structural evaluation of the building, the professional service should disclose and report:

- · Date of the assignment;
- The date of inspection;
- Individual(s) from the hired company who performs the inspection;
- Building description and foundation type all components;
- Detailed list of applicable site observations, damaged or not;
- Site observations supported with annotated photographs;
- Analytical discussion that explains or determines the cause and extent of any observed structural damage, discusses or rules out other causes or opinions of the extent of damage in support of the findings, and must not only discuss the found cause of damage;
- · Clear and reasonable conclusion;

CLAIMS JOURNEY – 38 JUNE 2023 EDITION

Requirements continued

- Soil discussion or copy of the public soil survey when applicable to the concluded cause of damage (note: a digital soil survey obtained through the U.S.
 Department of Agriculture WSS must follow the survey instructions and best practices as defined by the provider);
- Cost-effective method to repair, when applicable, with recommendations that explain or compare the use of materials, labor, and equipment among two or more methods of repair;
- Signature of the engineer of record with professional seal clearly visible or state license number; and
- Name and curriculum vitae of all persons who assisted with the technical content of the report, including the inspection of the building.

ADJUSTER TIP **Engineers**

Insurers should retain engineers for civil or structural engineering purposes, relying on their forensic analytical skills. The engineer of record (EOR) may not be an Engineer Intern (EI) or Engineerin-Training (EIT). Further, the EOR is not a "bonus" adjuster; the EOR must present facts about the location and cause of damage but should not address or attempt to interpret the terms of the SFIP.

Note: Do not include a second signature unless the signee is also attesting as a state-licensed professional engineer; if so, attach their seal and CV as well.

Important: Reports on forensic damage assessments may not interpret SFIP terms and conditions, discuss coverage, or value the price of a building or cost to repair. In other words, engineers should not perform the work of the adjuster.

Important: Insurers may not request changes to an actual signed and sealed engineering or CPA report. If a question arises, the insurer should request that the engineering or accounting firm address the response in a separate addendum report that is signed and sealed by the engineer or CPA of record.

- Insurers must keep the entire engineer or CPA report in the claim file and provide a full-color copy of the report and any addendum report to the policyholder.
- Insurers must rely on the professional service to prepare requested reports in accordance with all applicable state laws regarding professional licensure and conduct. To be reimbursed for engineering expenses, documentation must validate that the engineer of record is qualified and licensed to work in the state of the property inspected.

Retention and Disclosure of Final Reports from Professional Services

FEMA considers a closing report from professional services a normal component of a claim file (see 44 CFR 62.23(i)(10)). Accordingly, whenever the insurer retains professional service to investigate the claim, the insurer must keep all reports in the claim file, including the request and all other correspondences to or from an engineer or CPA. When requested by policyholders, insurers must provide a complete set of all related documents and correspondence related to the engineer's or CPA's investigation and report.

Requirements continued

Outside Professional Services Must Be Unbiased and Independent

Insurers and their representatives may not adopt any practice that may influence the opinions or recommendations of the professional service.

Making Assignments to Outside Professional Services

Only an insurer or WYO vendor can request outside professional services. Adjusting firms and adjusters are not permitted to request an engineer or CPA directly.

- The insurer or WYO vendor is responsible for ensuring that the professional service provider understands and will comply with FEMA's requirements for reporting and billing practices prior to engaging the professional service.
 This is especially important for new companies the insurer hires.
- The assignment should be clear, outlining reason(s) for inspection. It should be clear that only covered property is to be inspected. The outside professional should not bill time for inspecting non-covered property e.g. pools, pool decks, sidewalks, retaining walls that are not an integral part of the foundation, bulkheads, non-covered buildings, etc., unless the inspection is necessary to determine the causation or extent of damage to covered property, in which case the outside professional should provide an explanation in the report.
- Insurers must secure and approve a pre-inspection expense cost estimate
 regardless of the type of professional service utilized before authorizing
 the inspection/handling. It is FEMA's expectation that the amount invoiced
 will not exceed the approved pre-inspection cost estimate. If the preinspection expense cost estimate is not sufficient to cover the expense,
 the provider must seek additional authority before incurring the expense.
- The outside professional must thoroughly explain and support the need to use other subcontractors or vendors to complete the assigned task and itemize the charges. The outside professional should not provide lump sums. FEMA will not pay for multiple engineers or outside professionals to conduct an inspection unless the outside professional receives pre-approval from the insurer with a detailed explanation or the inspection needs different expertise or disciplines to evaluate the damage, for example a structural and electrical engineer.
- Outside professionals should limit the number of individuals involved with producing the final work product to only those who are essential.

Controlled Substances

When an adjuster observes or suspects that a controlled substance is being used, manufactured, or distributed at a property, they must conduct a reasonable investigation to confirm the use of the property and report the information to the insurer to confirm coverage.

The insurer should undertake the following analysis:

Determine whether there is a controlled substance at the described location. See https://www.deadiversion.usdoj.gov/schedules/orangebook/c_cs_alpha.pdf for an alphabetical list of controlled substances and their schedules under the Controlled Substances Act

FOR MORE INFO

See Use of Professional Services on Claims Journey-36.

CLAIMS JOURNEY - 40

Controlled Substances continued

(CSA). If there is no controlled substance, end the inquiry and proceed with normal claim handling.

- If a controlled substance is present at the described location, it is
 necessary to determine whether the location is authorized under the CSA
 to manufacture, distribute, or use the controlled substance. If authorized
 (e.g., a medical facility authorized to use codeine), document the authority,
 end the inquiry, and proceed with normal claim handling.
- If not authorized, the CSA makes it unlawful to knowingly open, lease, rent, use, purchase or maintain property for the primary or principal purpose of manufacturing, distributing, or using any controlled substance. 21 U.S.C. § 856.
 - Accordingly, FEMA will not issue a policy to a person or entity that acknowledges that the property to be insured is used in violation of 21 U.S.C. § 856.
 - The NFIP will void a policy where the NFIP discovers the property is primarily and principally used for the manufacture or distribution of a controlled substance.
 - FEMA must void a flood insurance policy and deny coverage where
 it determines after a claim is filed that it is more likely than not that
 the primary or principal use of the insured structure has been the
 manufacture or distribution of a controlled substance.
 - When there is a question of coverage, the adjuster must conduct a reasonable investigation to confirm the use of the property and report the information to the insurer to confirm coverage.

Writing the Estimate



Overview

- Estimates must be written line-by-line, room-by-room, using unit costs basis.
- Estimates should accurately reflect the type and quality of the property.
- Estimates should only include items damaged by or from flood, subject to applicable coverage limitations.
- Estimates including items above a waterline must include supporting documentation and an explanation.
- Estimates should only include items covered under building coverage. For example, refrigerators and wine refrigerators are always building, while clothes washers and dryers are always personal property.
- Qualifications for replacement cost loss settlement should be clearly documented, including single-family residence, principal residence, insured to at least 80 percent of full replacement cost or maximum coverage available under the Act.

FOR MORE INFO

See section on Depreciation on Claims Journey-47 for additional guidance.

- · Apply depreciation to applicable items.
- Software calibration: adjusters must ensure their estimating software is properly calibrated for the geographic area where the loss occurred and accounts for post-disaster pricing factors and property-specific issues.
- Verify receipts or estimates provided by the policyholder or contractor are for like, kind, and quality and do not include undamaged property. Also verify the amounts are reasonable and customary.

Writing the Building Estimate

Make sure all the necessary documents are received before completing the building estimate.

Repair Receipts and Estimates for Utilities

Because the repair or replacement cost for building systems such as HVAC, electrical, or plumbing can vary based on market conditions and potential involvement of code upgrades or betterments, it is a good practice to request itemized repair estimates. Because of their necessity, repairs involving building utility systems are often performed early in the repair process. This means the actual cost to repair may be known before the adjuster writes the estimate. In such cases, requesting itemized repair receipts is a good practice to ensure the claimed amount is fair and accurate. It is important to accurately record the make, model, and serial number of claimed equipment. This information can reveal the equipment's quality, size, capacity, and date of manufacture.

CLAIMS JOURNEY – 42 JUNE 2023 EDITION

Writing the Building Estimate continued

Building Damage Tear-out

Because tear-out starts the repair process, a receipt or invoice should be available for the adjuster if the policyholder hires a professional service. The adjuster should use the pricing charged by the professional service, provided it is for covered property with pricing that is reasonable and customary to the loss and location. Charges for items that are not covered property should not be included on the claim. Like utility repairs, costs for tear-out can vary based on market conditions following a flood event. Peak pricing likely occurs during the first weeks immediately after the event. As time passes, the pressure for immediate response for tear-out work decreases as more services become available to property owners. The price for tear-out should continue to decline over time as fewer opportunities for work become available. In order to justify an exceptionally priced invoice for tear-out, adjusters should be aware of market conditions and document the same in the claim file.

General Contractor Repair Estimates

General contractors must itemize building repairs on a line-by-line and not a room-by-room basis. Because of NFIP requirements, such estimates cannot be used as the sole means to document a claim payment. Obtaining general contractor estimates can still be helpful to adjusters because they can be used to understand variations in price that may occur over time following a flood event. Generalized estimates should take into account the necessary measurements that determine quantity of materials. From this information, the contractor will add material costs, determine costs for labor for each trade, costs for oversight, and other fixed costs before overhead and profit. General contractor estimates that are not itemized room-by-room are based on a labor and material method of estimating. The adjuster can learn to identify if these estimates are reasonable and customary to the loss and location.

When there are pricing differences that stem from the lack of itemization in the general contractor's estimate, the adjuster should request that the policyholder obtain an increased itemization from the contractor, if an itemized room-by-room estimate is not available. The adjuster should also request a copy of the contractor-signed repair agreement that corresponds to the estimate of repair. This signed agreement helps to determine if the estimate provided is a legitimate offer to repair and not an estimate used for insurance purposes. The SFIP at Sections VII.G and VII.H requires the policyholder to provide signed repair agreements and estimates that are intended to be used for actual repairs.

Documenting Prior Loss Repairs

If the prior flood claim paid the full cost to replace an item in a prior loss, the insurer must not pay the full cost to replace the same item of property a second time unless the claim file documents the item was replaced after the prior loss and before the current claim. If the policyholder only cleaned, repaired, or refinished an item in question, the insurer should pay the policyholder on the current loss for the cost to clean, repair, or refinish, provided the claim file includes documentation that supports the same.

Writing the Building Estimate continued

Repairs after a prior loss are best supported with copies of actual proof of repairs and replacement, such as repair estimates with corresponding canceled checks (front and back), credit card payments, paid contractor invoices, or material purchase receipts. When past repair documentation is not available, the adjuster should request and review the prior claim file photos against the current claim photo to visually compare building items from each loss for differences or similarities. Visual observations of certain installed building materials photographed at the inspection can document recent repairs. When documenting a recommendation in this fashion, the adjuster must make certain the evidence of repairs is clear in photographs.

When completing the estimate that involves a prior flood loss, the estimate should list all damaged items of property, even if it includes items from the prior loss the adjuster finds are not repaired or replaced. Once the adjuster confirms the extent of repairs from documentation received from the policyholder and observed at the loss inspection, the adjuster should zero-out the unit price for any line items determined to not have been repaired or replaced after the prior loss.

Estimating Practices to Help Support the Recommendation to the Policyholder

Software should be set so that:

- Pricing is calibrated for the loss location (city, county, or zip code).
- Room dimensions and calculations for floor square footage, square yardage, lower and upper perimeter linear footage, and wall to ceiling square footage are shown on the estimates.
- Missing walls and wall openings are accounted for in room area, such as with foyers, kitchens, hallways, and stairways.
- Areas with more than one door or window and all double-doors openings are accounted for, such as with hallways, closets, sliding glass doors including entry door units with sidelights, or a sunroom.
- Avoid selecting non-descriptive (generic) line items in the estimate. Instead select the most descriptive option provided. If none match the item of property in question, a generic line item should include a note describing the quality of item and any adjusted unit price justified.

Non-descriptive line items may result in a less than accurate unit price or generate a request for additional payment due to the lack of specificity. For example, the non-descriptive line item "Remove and replace drywall" would result in a less accurate estimate than the more descriptive line items "Remove and replace 1/2" residential wall drywall" or "Remove and replace 5/8" residential ceiling drywall" because ceiling drywall may be a thicker type that costs more than wall drywall.

Unit pricing. The unit price presented in estimating software is typically based on pricing averages from past settled insurance claims, national or regional pricing studies performed by the construction industry, or from actual contractor repair estimates. These prices are considered reasonable and customary to the loss and location, involving the average quantity of materials, with average quality workmanship, under average working or market conditions.

CLAIMS JOURNEY – 44 JUNE 2023 EDITION

Estimating Practices to Help Support the Recommendation to the Policyholder continued

When the estimate requires any unit price adjustment to account for factors that change the cost above or below the default unit price, the adjuster should include a note under the estimate line item that explains or justifies the unit price adjustment.

Flood cleanup. Note the first line item with the water depth (exterior depth for cleaning the exterior building, and interior depth for flood cleanup). Do this in every room area in the estimate with a different water depth. Include a concise statement describing the quality of the floodwater, such as clear rainwater, brown water, sewage, heavy silt, livestock waste, household pollutants, etc.

Adjusting the value of low estimates of damage. When a flood loss involves a minor amount of repair work, the price for some repairs may not exceed the dollar threshold needed to perform repairs related to a trade. In such instances, it is acceptable for the estimate to account for an additional dollar amount known as a "labor minimum" to meet this threshold. While some repair tasks may fall under separate construction trades on the estimating software, the labor that performs each trade may actually overlap. This means the labor minimum for one or more trades may be satisfied from the combined allowances for one or more different trades. When applying a "minimum charge" on an estimate for which the total value of all repair work for a trade does not exceed the labor minimum, the estimate should not include any other line item related to the trade, except for the minimum charge. Consider the following examples:

Example 1: Labor Minimum

- Assume the estimating software has predetermined the minimum dollar threshold for cleaning and pressure washer trades separately at \$250 each.
- The adjuster creates an estimate where the total cost for interior flood cleanup of the concrete floor is \$200 and the total cost for pressure washing the exterior siding is \$150.
- It is an estimating error if the estimate also includes additional allowances for labor minimums of \$50 under the cleaning trade and \$100 under the pressure washing trade because the minimum threshold for each trade can be satisfied by combining the related trades.
- If applicable, allowances added for labor minimums should be depreciated.

Example 2: Minimum Charge

- Assume the estimating software has predetermined the dollar threshold for the finish carpentry trade at \$300.
- The estimate includes only the cost for finished interior 5" paint-grade baseboard removal and replacement in a single room, 40 linear feet (LF) priced at \$5/LF to remove and replace (\$200).
- It is acceptable if the estimate includes an adjustment of the unit price to \$7.50/LF to reach the labor minimum of \$300, provided an estimate properly explains the price adjustment.

Estimating Practices to Help Support the Recommendation to the Policyholder continued

- A better practice is to add to the estimate a labor minimum of \$100 for the finish carpentry trade to reach the threshold.
- It is an error if the estimate includes a minimum charge of \$300 for finish carpentry along with a line item to remove and replace the baseboard, since the combined amount for the minimum charge and the baseboard exceed the trade threshold.
- A minimum charge for any trade represents the maximum amount for the trade on the estimate, provided no other line item in the estimate falls under or is considered related to the same trade. A note justifying the minimum charge is required and should include a description of the repair item, quantity, and unit price, if applicable. The minimum charge allowance should be depreciated.

Lump-sum allowances. A lump-sum allowance is a single line item in the estimate with a high dollar value that is meant to summarize the total cost to repair or replace individual components belonging to a larger and costlier item of property. Allowances presented this in manner, whether created by the adjuster or from a contractor, should not be part of the estimate. For the adjuster, pricing a lump-sum without understanding the costs of individual parts is difficult, which can lead to pricing inaccuracy or result in a request for additional payment. Accepting a lump-sum allowance from a contractor can mask the inclusion of components that are not damaged or include the increased cost for betterments or code-required upgrades. The better practice would be for the adjuster to breakdown a lump-sum allowance on the estimate, if it is not requested and received from the contractor, and price the itemization of the relevant components or another acceptable subgroup. Consider the following examples.

Lump-sum Allowance Example 1: Non-covered Repairs

A flood-damaged furnace requires replacement. The furnace-only unit is a 20-year-old upflow 100,000 BTU gas-fired unit. A contractor's estimate quotes the cost to replace the furnace at \$12,000. To understand how a lump-sum allowance can mask the price of noncovered repairs, consider the following scenarios:

Contractor received lump-sum quote:

TOTAL

| Remove and replace 100,000 BTU high-efficiency gas-fired furnace | \$ 12,000 |
|--|--------------|
| Scenario 1 – Possible repair intention (a): | |
| Remove and replace 100,000 BTU high-efficiency gas-fired furnace | \$ 6,000 |
| Install power exhaust flue | 600 |
| Install 15-SEER e-coil for air conditioning | 4,500 |
| Install condensate pump w/PVC lines for e-coil | 400 |
| Install built-in dehumidifier | 500 |

\$ 12,000

CLAIMS JOURNEY - 46 JUNE 2023 EDITION

| Lump-sum Allowance Example 1 continue | ed |
|--|-----------|
| Scenario 2 – Possible repair intention (b): | |
| Remove and replace 100,000 BTU high-efficiency gas-fired furnace | \$ 6,000 |
| Install power exhaust flue | 600 |
| Labor to install furnace from ceiling | 2,750 |
| Labor and material to alter and reconnect ducting | 1,800 |
| Cost to alter and reconnect exhaust vent | 250 |
| Cost to alter and reconnect gas and electrical | 600 |
| TOTAL | \$ 12,000 |
| Scenario 3 – Actual material type installed at the time of loss: | |
| Remove and replace 100,000 BTU standard gas-fired furnace (no a/c) | \$ 5,000 |
| Remove and replace plenum return | 500 |
| TOTAL | \$ 5,500 |

Lump-sum Allowance Example 2: Accuracy Matters

A flood-damaged staircase for egress into a building requires replacement. The adjuster counted the number of steps and attached a unit price for each step. To understand how a lump-sum allowance can lead to a request for additional payment, consider the following:

Contractor estimated lump-sum allowance:

| (12) Remove and replace steps @ \$225/EA | \$ 2,700 | |
|--|-------------|--|
| Itemized breakdown of components individually priced: | | |
| (12) Remove and replace exterior-rated tread and riser @ \$65/EA | \$ 780 | |
| (2) 12 LF 12" wide treated stringers @ \$35/LF | 840 | |
| 56 LF 4×4 treated support posts @ \$24/LF | 1,344 | |
| 24 LF 4" treated hand railing @ \$12/LF | 288 | |
| 24 LF 4" treated support railing @ \$12/LF | 288 | |
| *Includes galvanized hardware | | |
| TOTAL | \$ 3,540 | |

Building Replacement Cost Value

The adjuster must determine the building replacement cost at the time of loss, pursuant to the conditions established in the loss settlement procedures of the SFIP. The NFIP also collects building replacement cost value at the time of application and renewal, which is only used for rating purposes.

Depreciation

- The adjuster should apply depreciation based on the age and physical condition of each item replaced in the building and personal property (contents) estimates. Because items of property come in a variety of materials, are purchased or installed on different dates, and are used for different purposes, the life-expectancy of property items vary.
- The application of the same rate of depreciation (lump-sum) to all building and personal property items is not an acceptable practice.

Depreciation continued

- The adjuster should apply depreciation to the material, labor, and equipment usage, including overhead, profit and sales tax, on all claimed replacement items of property.
- All claimed replacement items must reflect depreciation, regardless of whether the loss qualifies for replacement cost or ACV loss settlement. The adjuster should document the claim file to support the rate of depreciation or the lack of depreciation.
- When considering the rate of depreciation for any replaced item of property, the adjuster should take into account previous repairs or modifications, which may have extended the life of the item beyond its original condition.

Prior Loss History and Request

The adjuster should know the prior loss history on all claims assigned to them for handling. Prior loss will only be reported with the assignment for claims reported with the same insurer. The adjusters should ask the policyholders about prior flood losses on every claim and report the information to the insurer.

- The adjuster should inform the policyholder that if the prior owner did not repair a covered flood loss prior to selling their property to the policyholder, the SFIP will not pay to repair that same item.
- The policyholder may need to contact the former owner of the property in order to obtain evidence of flood damage repairs.
- There are a variety of reasons why a policyholder may question or challenge the prior loss history for the property. The adjuster should not attempt to explain any alleged discrepancies, but should notify the insurer immediately.
- The insurer will instruct the adjuster if they need assistance in obtaining documentation to either prove or disprove reported claims.

Prior Loss Request. The SFIP does not cover damage to insured property that occurred prior to the insured loss, including unrepaired damage from a prior flood. NFIP insurers must verify that damages from any prior loss have been repaired before the subject loss occurred and must exclude from the adjustment any unrepaired prior damages. This normally requires the NFIP insurer to obtain and review prior flood claim files before adjusting the loss.

- For claims filed under the SFIP Dwelling Form, an insurer may adjust a
 claim without obtaining a prior flood claim file, if there is evidence of
 completed repairs following a prior flood loss. Examples of evidence
 include an inspection of the property that clearly shows repairs to or
 replacement of prior damage and a review of available documentation,
 such as paid contractor invoices and receipts.
- FEMA relies on the flood adjuster and the insurer to evaluate and document the evidence demonstrating prior repairs. If the adjuster cannot substantiate repairs based on their preliminary assessment, the adjuster

CLAIMS JOURNEY – 48 JUNE 2023 EDITION

Prior Loss History and Request continued

should recommend that the insurer reviews the prior loss file. The adjuster should provide the insurer with adequate documentation and photographs of any unrepaired prior damage.

Remediation, Structural Drying, and Emergency Service Contractors

Most flood losses with interior inundation require drying. The claim should account for the cost for structural drying, just as it always includes the cost for flood cleanup and the treatment against growth of mold and mildew. When a loss is insured by the SFIP, there are three methods to account for the cost to structurally dry salvageable insured building materials:

1. Square-foot method (Method 1). When the policyholder performs or intends to perform all building drying and does not rent drying equipment or hire a professional service to perform the drying, the claim should account for the policyholder's cost to dry using a method similar to flood cleanup SF allowance. This allowance should be based on the building's size, HVAC usage, policyholder labor, electricity usage, and the use of common household appliances. For practical purposes, the estimated total of each cost type for an average sized dwelling can be divided by the SF to create an average SF unit price to dry. A different unit price is needed for drying floor-only loss, versus one that removes subfloor or wall sheathing. A different unit price is needed for affected areas with climate-control versus areas without. NFIP-registered adjuster can present the cost to dry in the estimate with SF allowance or simply list the estimated allowances for each cost type (segregated cost approach).

When the policyholder performs their own interior building drying, the claim may have to account for an additional treatment against the growth of mold and mildew. When the policyholder utilizes the building's HVAC system, common household appliances, or opens doors and windows, the drying approach will take longer to complete.

For more information about how to determine the SF method or segregated cost approach, see the dry-out base cost tab in FEMA's Building Valuation Loss Assessment (BVLA) tool (when issued by FEMA following a significant flooding event).

2. Adjuster-determined drying charges (Method 2). When the policyholder submits an invoice for drying and a drying log is not provided or is not properly completed, the adjuster should not include the invoiced drying allowances in the insurance estimate because the drying was performed outside of the industry standard (ANSI/IICRC S500-2021). Consequently, the invoiced charges do not include evidence documenting how wet materials were before drying started, if drying progressed because of the drying technician's efforts, or if the materials targeted for drying were actually dried as charged. In these instances, the adjuster should determine the type, quantity, and duration of drying equipment on the claim. However, these allowances should not include usage more than 72 hours (three days). NFIP insurers and adjusters should do what is possible to help the policyholder to avoid drying allowances based on this method. This is best achieved by informing the policyholder about

structural drying and its requirements at the first notice of loss, contact call, or the site inspection.

- a. Dehumidifiers. For determining the quantity of dehumidifiers, first calculate the dehumidification capacity using the revised S500 formula in the w-13025a bulletin (see Appendix D). The capacity of all dehumidifiers considered on the claim by the adjuster can exceed the capacity provided by the formula if within reason because real-life dehumidification equipment capacity is fixed and cannot match exactly the capacity from the formula. Allowing some additional dehumidification capacity on an actual drying job should be expected and is a good practice for successful prompt drying.
- **b. Air movers.** When determining the number and type of air movers, the adjuster should first understand the type of water to be dried. During
 - the first 24 hours or so of drying, the water targeted for drying is on the surface and pores of salvageable floors, wall framing, and sheathing. This water is known as surface water and free water, respectively. Centrifugal fans (carpet dryers) are needed to dry this water during this period. Use w-13025a to help determine the number of air movers needed, understanding



- when interior walls are partially or completely removed, walls are physically absent. With the proper dehumidification capacity and number of air movers, surface and free water is quickly removed. What remains next is water held within the materials. This type of water, bound water, is not removed by the high velocity air movement from carpet driers. Most of these air movers should be removed. When interior walls are partially or fully removed, fewer fans that focus on moving a higher volume of air, like axial fans, aid the removal of bound water.
- c. Heaters. When invoiced, space heaters can be included by the adjuster. Once surface and free water is almost or entirely removed, low-controlled heat can be introduced. Heat helps to force out bound water held within salvageable materials. However, the introduction of heat when surface and free water is abundant is against industry standards because heat during this stage can lead to excessive evaporation beyond the capacity of dehumidification. This can lead to secondary damage to undamaged parts of the building from moisture, condensation, or the growth of mold. This type of damage is not the result of direct physical loss by or from flood and is not covered on a claim under the SFIP.

CLAIMS JOURNEY – 50 JUNE 2023 EDITION

- 3. Drying invoice with a properly completed drying log (Method 3). When the drying service follows the industry standard, the drying technician enters all required data in the drying log before starting the job. This data helps to guide the technician in terms of the number, type, and quantity of drying equipment to be used for the next 24 hours. The technician should enter new required data into the log at least once every 24-hours until the drying goal is achieved. When the drying invoice is documented this way, the claim can account for the cost to dry using the professional's invoiced drying charges, including costs for containment that is reasonable and customary to the loss and location, ducting, heaters, labor for the initial assessment, daily monitoring, equipment take down, overhead, and profit. Before accepting an invoice as properly supported by the drying log, the adjuster should understand what a properly completed drying log is; see w-13025a. A properly completed drying log should include:
 - Record of daily temperature and relative humidity readings of both indoor and outdoor air:
 - Moisture readings and the recorded location of affected and unaffected building materials in each room;
 - Drying goal and dry standard for the affected materials;
 - Daily operating status of the building's HVAC system and all dehumidification equipment;
 - Name, model, and capacity of all dehumidification, air moving, and heating equipment;
 - Name, make, and model of the moisture reading equipment;
 - Water category and water class type; and
 - · Cubic footage of affected area.

The S500 drying approach after a flood is always category 3 floodwater, water class 4.

Note: A moisture map is not required but is a sign of quality. Grains per pound (GPP) or humidity ratio is the ratio between relative humidity and temperature; see a psychrometric chart.

Eight required elements for all drying logs:

- Record of daily temperatures and relative humidity readings of both indoor and outdoor air.
- Moisture readings and location of affected materials targeted for drying and unaffected materials, the latter of which are used as the dry goal for each type of affected material.
- 3. Record of daily temperatures and relative humidity readings from the

- output of the building HVAC system and all deployed dehumidifiers.
- 4. Make, model, and capacity of all deployed dehumidifiers, each day.
- 5. Make, model, and capacity of all deployed supplemental heaters, each day.
- 6. Type and number of air movers, each day.
- 7. Cubic volume of the affected air space.
- 8. Drying approach if noted is always only Water Class 4.

When applied properly, the industry standard supports prompt completion of drying, normally less than 72 hours. Once all non-salvageable materials are removed, salvageable materials are cleaned with category 1 water, clean water. Excess cleaning liquids on floor surfaces should be forced out exterior doors or extracted. The affected materials are then treated to prevent the growth of mold or mildew. The affected area should be contained, creating a drying chamber, and outside air or air from other unaffected areas of the building should be kept separate from the drying chamber. What is left to be dried are structural, semi-porous, flood-damage resistant materials which hold minimal water. If professionals dry these materials beyond 72 hours, the drying log should include the data or site-specific factors that explain the justification. This is part of the drying industry standard for the drying log. In other words, all adjusters and examiners should view the drying log similar to a proof of loss: it should include the documentation that supports the loss and the dollar amount requested.

Claim handlers should understand that a drying invoice that demonstrates insufficient dehumidification capacity, includes only carpet driers when the flood is above the floor level, does not demonstrate a declining use of air movers, or does not involve heaters during the last part of drying does not follow industry standards. Such invoices reflect an unnecessarily prolonged drying effort. Invoices that fall under this description should be considered on a claim using method 2, no matter how thorough the drying log appears.

If drying charges exceed three days, the drying log must specify the reason and include supporting evidence. If there is no such explanation or supporting evidence justifying additional drying, then the log is not proper; see Method 2. A drying log that skips one or more days of monitoring is not complete and is improper; see Method 2.

Drying a crawlspace. When considering an allowance for drying a building's crawlspace, the adjuster should first determine if drying is necessary. Vented crawlspaces with minor inundation will often dry themselves once the vents are clear of debris and cleaned. Crawlspaces with earthen floors, especially those below ground level, will remain wet due to residual floodwater held in the soil or from absorbed rainwater or melting snow. Drying such crawlspaces is often accomplished with a vapor barrier installed over the earthen floor. However, an allowance to replace the vapor barrier can only be included in the building claim if the barrier is affixed to the building at the time of the flood; or as personal property if a loose vapor barrier is laid over an at-grade crawlspace floor. Because crawlspaces are exposed to the outside air or are without climate control, dehumidification is not effective and should not be part of the drying.

If exposed floor framing in the crawlspace is inundated or if mechanical drying is needed to reduce moisture levels after the flood to prevent damage to undamaged property from condensation, moisture, or mold growth, the claim can account for drying not longer than 72 hours. Following industry standards, this drying allowance should represent the placement of a single air mover with a heater in front of each vent on the windward side around the crawlspace. An allowance for air movers and heaters should not account for placement

CLAIMS JOURNEY – 52 JUNE 2023 EDITION

inside the crawlspace or in front of vents on the downwind side around the crawlspace.

Drying wet concrete. When concrete in a building is installed in direct contact with soil, such as a slab-on-grade foundation or concrete floors and walls in a basement, drying concrete can be difficult to accomplish. While high-capacity dehumidification inside the building along with heat and air movement will remove bound water, water molecules in soil will constantly migrate into the drying material, keeping the concrete material wet. Concrete in contact with soil will not dry until an equilibrium of moisture in the soil with the concrete is reached. This can take a long period of time due to conditions beyond the control of the drying technician. Because of this, the industry's standard of care is against prolonged drying of concrete when it is in contact with soil.

Once damage removal, cleaning, and treating are performed and drying is complete, generally within 72 hours, wet concrete should be left to dry on its own. Considering the installation of finished floors is typically held off until all other interior repairs are complete, so wet concrete floors will generally dry by the time the repair is ready to install or restore the floors. However, if rainfall, a lowland grade, poor draining, or absorbent soils keep the soil wet, concrete in direct contact with this soil will not dry. The prolonged wetness of concrete is not the result of a direct physical loss by or from flood, and the cost to continually dry it should not be included in the claim under the SFIP.

For more information, claim professionals may refer to the Structural Drying bulletin in Appendix D.

Overhead and Profit

Add overhead and profit (OHP) to an estimate when the complexity of the repairs requires coordination by a general contractor at a typical industry standard of 10 percent overhead and 10 percent profit. The adjuster should evaluate each claim and document support of their decision in the file.

General contractors' overhead expenses are the ongoing costs associated with running a business. Overhead expenses are typically categorized as indirect (general) or direct. Indirect overhead costs are fees that a contractor pays on a regular basis that are not specific to a particular job, such as:

- Salaries and benefits for office personnel who may not work on the site, such as bookkeepers and administrative employees;
- Office rent, utilities, supplies, phone and internet lines, business insurance and licenses, etc.; and
- Various ongoing expenses, such as marketing, advertising, travel costs, legal fees, etc.

Direct overhead costs are typically ongoing costs for a particular job, such as:

- Short-term office structures such as trailers, architect's stations, and leased office space;
- Project-specific salaries for foremen, schedulers, engineers, job superintendents, etc.;

Overhead and Profit

continued • Sh

- Job-specific equipment rentals (jackhammers, cranes, bulldozers, backhoes,etc.); and
- · Short-term water and sanitation facilities.

When the policyholder performs the duties of a general contractor on some trades or repairs, the policyholder is entitled to a fair overhead allowance (not profit) for the time spent hiring, scheduling, and overseeing repair performance. This allowance is limited to five percent. The adjuster must fully justify a higher percentage.

FEMA typically omits general contractor OHP on adjuster-estimated allowances for:

- · Cleanup;
- · Treatment against mold & mildew;
- Building dry-out;
- HVAC;
- · Kitchen appliances;
- · Carpet and padding; and
- · Contractor receipts or quotes.

These "Non-OHP trades" are mostly performed by the policyholder or outside services hired by the policyholder.

If the general contractor estimates or repairs include "Non-OHP trades," the adjuster should ensure justification, note the file, and apply OHP accordingly.

CLAIMS JOURNEY – 54 JUNE 2023 EDITION

Customer Experience



Proof of Loss

A POL is a policyholder's signed and sworn statement of loss with documentation to support the dollar amount requested. The POL is not the claim, and it is not just a form. FEMA encourages the policyholder, adjusters,

CUSTOMER EXPERIENCE

Proof of Loss

The policyholder may always

submit their own POL.

Otherwise, the adjuster

will prepare a POL for the

and insurers to utilize the POL form developed by FEMA when complying with the policy's requirement in case of a loss; however, completing and signing the form alone does not meet all SFIP requirements.

- The policyholder must also provide documentation to support the loss and dollar amount declared on the form.
- The policyholder must submit a POL within policyholder to sign. 60 days of the date of loss or within any extension granted by FEMA. The adjuster may assist the policyholder in completing the POL; however, this assistance is only a courtesy.
- When a policyholder believes they are owed payment, FEMA requires a fully completed NFIP POL form, signed by the policyholder(s) with the required documentation, on every claim on which the adjuster recommends payment.
- A signed Increased Cost of Compliance (ICC) POL is required on valid ICC claims.
- POL forms do not have to be notarized. Electronic signatures are acceptable.

FEMA expects the adjusters to communicate to policyholders that the POL is not a waiver. Signing the POL complies with policy requirements but does not prevent the policyholder from submitting an additional POL, such as an amended POL for additional payment.

FOR MORE INFO

See Signed and Sworn in SFIP Guidance on Eligibility-5.

Confirming the Details

| ☐ Confirm coverage and | non-coverage, a | as applicable |
|------------------------|-----------------|---------------|
|------------------------|-----------------|---------------|

Review the loss settlement option

☐ Verify all loss payees

Recommend two or more estimates of repairs

Salvage

- ✓ The insurer always has the right to seek salvage or to take possession of damaged property. Insurers should pursue opportunities for financial recovery when available.
- √ The adjuster must address salvage potential on every claim.
- ! The insurer should retain a list of reputable salvors and make that list available to its adjusters.

Items Discarded Items Retained By the Policyholder By the Policyholder The adjuster must reach an agreement The adjuster proceeds with the with the policyholder on the salvage adjustment as normal and documents value known as "buy back" of the lack of salvage value in the narrative; retained item and credit the claim if the policyholder does not want to with the buy-back value. The adjuster retain the item the item does not have will note the salvage value within an a salvage value. The adjuster should appendix to the estimate or within consider bringing in a third party salvor the estimate itself. Items retained to evaluate the item(s). Success is by a policyholder are not insurable contingent upon prompt coordination between the adjuster and the salvor. or payable unless the items are restored to their pre-loss condition. The policyholder will be required to provide proof of repairs.

Additional Guidance

- The adjuster's narrative in the closing report must address the salvage applicable to the loss. Omitting this portion or leaving it incomplete may lead to missed opportunities by the program. When financial recovery is not available, the narrative should explain why.
- When evaluating salvage, the adjuster should consider the following:
 - Building and personal property Items wholly or substantially destroyed to the point that repair or restoration is not possible have no salvage value. The adjuster is required to document their salvage evaluation in the narrative.
 - When a policyholder is paid to replace items, buildings, or contents that are not wholly or substantially destroyed, the adjuster must have a discussion with the policyholder about whether the items will be retained or discarded.
- When applicable, the adjuster should discuss with the policyholder the
 potential for a visit by a salvor soon after the adjuster's inspection.
 An inspection by the salvor only involves inventorying damaged items
 worth purchasing.
- The salvor may not take possession of any property before the loss is settled and until it is agreed upon by the policyholder and the insurer. The salvor should promptly provide the salvage list and price to the adjuster for direction, and the adjuster should promptly discuss the matter with the policyholder and the examiner.

CLAIMS JOURNEY – 56 JUNE 2023 EDITION

- The salvor is entitled to an inspection fee if the salvage offer is turned down by the insurer. Otherwise, the salvor's fee is taken from the sale of the salvage. The salvor should issue payment for the overage to the insurer as a recovery. The insurer may allow the adjuster to make decisions involving salvage on its behalf.
- The adjuster's service charge is based on the gross loss at RCV before any salvage. The adjuster or the adjusting firm may not act as salvor on a loss, in whole or in part. This includes taking possession of the insured property for the inspection or purchase by a third party.

Requesting Additional Payment

At the time of the loss, FEMA expects policyholders to ask their adjusters what happens if the estimate does not fully cover the costs to recover from their flood loss. Communication between the adjuster and policyholder is key. The adjuster should help the policyholder understand what steps may be necessary if a request for additional payment (RAP) is needed as recovery is underway, explaining the procedures set out below.

The following should be considered when reviewing a request for additional payment:

- It is a RAP, not a claim for additional payment. The policyholder has only one claim per flood loss.
- The insurer may not deny a RAP based solely on the fact the policyholder has not completed repairs or because the policyholder has not exhausted all monies paid to them on repairs.

Under the SFIP, the policyholder must prove their loss. After the initial loss settlement, it remains the duty of the policyholder to prove their loss for any RAP.

RAP for Omission

If the policyholder's RAP is on an omitted item or an omission of quality, and there is no dispute on these facts documented in the claim file, the insurer should pay the RAP without documenting the remaining damage and repair.

- **Example:** A front door was omitted from the original estimate. Photos from the claim file show that the door experienced direct physical loss by or from flood. Notate the claim file, obtain the proof of loss (and any necessary waiver), and make the payment.
- **Example:** A front door was paid under the original estimate, but at a lower quality estimate (e.g., paid as a hollow core) than actual quality (e.g., solid core). Notate the claim file, obtain the proof of loss (and any necessary waiver), and make the payment.
- The RAP omission procedure is improper where the only difference is one of price. For example, if the quality of door is agreed upon (e.g., premium quality of door, estimated at \$2,500), but the policyholder says the agreed-upon quality of door costs more (e.g., \$3,000). The policyholder will need to prove actual repairs for the pricing difference (\$500).

Requesting Additional Payment continued

RAP for Items Previously Included in Loss Settlement

When the policyholder submits a RAP, the request should document the remaining loss (if any) and all repairs. This requirement includes two sets of documentation:

- **For repaired damages:** the policyholder should provide all documentation related to the repairs.
 - Documentation may include copies of the contractor estimate with corresponding proof of repair (e.g., credit card invoices, canceled checks, debit entry on bank account registry for cash payments), contractor repair receipts, new material purchase invoices, or other evidence that the policyholder has obligated or expended payment, plus photographs of all repaired damages.
 - If the policyholder has undertaken some or all repairs independently, or without hiring a third party, the policyholder should submit documentation for material costs, any inventory of their labor hours, plus photographs.
 - Any documentation related to flood-damage tear-out, flood cleanup, treatment, and building dry-out should also be provided by the policyholder to the insurer.
- For unrepaired damages: the policyholder should provide copies of the contractor and policyholder-signed repair agreement with the corresponding estimate to repair, material purchase orders, and the like, plus photographs of all non-repaired damage. An unsigned estimate or proposal is not sufficient as a basis for a RAP because the policyholder is under no obligation to pay the estimated amount until they have a contract in place for repairs.

The insurer should follow their same procedures to consider a RAP as they would with the initial loss. These procedures may require the insurer to require an on-site inspection of the property, hire any necessary outside professionals (for any expanded scope of damage), or invoke any of the other options after a loss provided by the SFIP.

- The insurer agrees to pay the policyholder for insured property damaged by flood with materials of like kind and quality and like use. The insurer may not pay the policyholder for the increased cost to repair due to betterments or improvements in materials or workmanship, changes related to other renovations, repairs that are not for flood damage on the claimed date of loss, or code upgrades (see SFIP V.A).
- For a pricing RAP only, provided there is no item of omission or quality, the insurer may issue additional payment provided the documented loss and repair exceeds the sum of all building claim payments (i.e., the full cost to repair), plus the deductible and any withheld depreciation.
- When a RAP is based only on an estimate of damage from a third party (e.g., public adjuster, attorney), the claim handling should at minimum ensure the full and proper scope of damage and repair is accounted for in the insurance estimate. A RAP based on increases in unit pricing without

CLAIMS JOURNEY – 58 JUNE 2023 EDITION

Requesting Additional Payment continued

proper documentation or justification is not substantiated. The insurance estimate should account for pricing that is reasonable and customary to the loss and location.

General Adjuster (GA) Reinspection Request

All re-inspection requests from claims examiners must come directly from the NFIP insurer or the Federal Insurance Directorate to NFIPFloodDisasterResponseMailbox@fema.dhs.gov.

The re-inspection program is designed to assist in maintaining quality claims processing within the NFIP. Re-inspections are performed in cooperation with the insurers. The five types of re-inspections are:

- Special Assist;
- Congressional Correspondence;
- FEMA Appeals;
- FEMA Requests; and
- Random Claims Quality Check (RCQC).

For Special Assist re-inspections, the insurer claims management makes a request by email to the NFIP at NFIPFloodDisasterResponseMailbox@fema. dhs.gov. The email subject line should include the type of submission (e.g. 1234567890 – Request for Re-inspection). The body of the email should contain the policy number, policyholder name, property address, date of loss, and a brief description of the issues. Attach a copy of the complete claim file or upload it to the SFTP site. When emailing sensitive PII/SPII, the information should be saved in a separate document and encrypted or password protected.

FEMA will assign a GA for a desk review or on-site re-inspection. The GA will contact the requestor to discuss the file and determine if an insurer will accompany the GA on the on-site re-inspection.

Congressional Correspondence, FEMA Appeals, and FEMA Requests are all sent by FEMA's Federal Insurance Directorate.

RCQC is a practice by which the NFIP chooses random claim files for review during disasters to determine if the adjusters are properly handling the claim.





Claim Closed Without Payment Reasons

The examiner should carefully review the adjuster's report for claims that are to be closed without payment and use the correct Closed Without Payment (CWOP) reason code in accordance with Pivot (NFIP System of Record). Proper coding is necessary to ensure the appropriate expense payment is issued. Use the erroneous assignment code when the adjuster receives an assignment in error prior to inspection.

TABLE 7: CLOSED WITHOUT PAYMENT (CWOP) REASON CODES

| # | Reason | # | Reason | # | Reason | # | Reason | |
|----|------------------------------------|----|-------------------------|----|--------------------------------------|----|--------------------------------------|--|
| 01 | Claim denied, less than deductible | 07 | Loss in progress | 13 | Drainage clogs | 19 | Mudflow type not in flood definition | |
| 02 | Seepage | 08 | Failure to pursue claim | 14 | Boat piers | 20 | No demonstrable damage | |
| 03 | Backup drains | 09 | Debris removal only | 15 | Not insured, damage pre-policy | 97 | Other | |
| 04 | Shrubs not covered | 10 | Fire | 16 | Not insured, wind damage | 98 | Error delete claim (no assignment) | |
| 05 | Sea wall | 11 | Fence damage | 17 | Erosion type not in flood definition | 99 | Erroneous assignment | |
| 06 | Not actual flood | 12 | Hydrostatic pressure | 18 | Landslide | | | |

Contents Manipulation

When a building or room in a building suffers damage, and undamaged contents items stored within the building or area require movement to facilitate building repairs, the task is known as "contents manipulation." The SFIP will consider the reasonable and necessary costs to move undamaged covered personal property items within the insured building or within an appurtenant structure (Dwelling Form only), to facilitate flood repairs to the building.

To be eligible for payment of contents manipulation under the building estimate:

- The policyholder must have purchased both Coverage A Building Property (building) and Coverage B Personal Property (contents).
- Documented contents manipulation expenses may be charged against the building coverage when they are a function of the insured building repair.
- When the contractor presents an itemized estimate to repair the building and a charge for contents manipulation is included as a separate line

CLAIMS JOURNEY – 60 JUNE 2023 EDITION



Example of a portable storage container.

Contents Manipulation continued

item, the adjuster may allow the estimated or invoiced price for the contents manipulation.

Contents manipulation does not include:

- "Property removed to safety," as described in III.C.2.b.
- The cost to move or remove damaged or non-covered contents including items in a part of the building subject to coverage limitations.
- The cost to move or remove tenant-owned contents.
- Property exceeding the special limit coverage.
- Lump-sum allowances or room-by-room contents manipulation allowances in the estimate without providing supporting documentation of those costs, such as with a signed contractor's estimate or invoice.
- Additional labor or cost to remove or store contents outside of the insured building or another appurtenant building at the described location (Dwelling Form only), such as a portable storage container placed at the described location, or personal property moved to storage at a building at another location.
- Coverage for contents manipulation does not include the additional labor or cost to remove or store contents outside of the insured building or another appurtenant building at the described location (Dwelling Form only), such as a portable storage container placed at the described location, or personal property moved to storage at a building at another location. The SFIP will only consider reasonable costs to move personal property items within the insured building or within an appurtenant structure (Dwelling Form only), to facilitate flood repairs to the building.

Note: Manipulation of the tenant's personal property is not insured under the owner's building policy, even when the tenant has purchased contents coverage. In such cases when a tenant has contents coverage and the tenant incurs reasonable costs to move contents to facilitate flood damage repairs, the charge is insured only under the tenant's contents policy.

Closing Report

The closing report includes the narrative, summary of coverage, interests, claim activities, adjustment decisions, estimate, settlement recommendations, and all other relevant documents to support the claim. The adjuster may need to provide multiple Narrative Reports when the circumstances are unusual, challenging, or complicated and additional explanation is appropriate. Only include facts in reports. The narrative should outline relevant information based on facts that address who, what, where, when, how, and why. Adjusters should also provide specific details in the narrative report when the adjuster's judgment is applied to any part of the loss adjustment.

NFIP ADMINISTRATION

Adjuster Fees

FEMA uses the current NFIP Adjuster Fee Schedule (or ICC fee schedule) to make payment to insurers; the insurers, in turn, make payment to the adjusters.

Claims examiners determine whether the adjuster's work meets the standards established under this Manual and those of their company.

Subrogation

Whenever a potential cause or contribution for the flood loss in addition to a weather event may entitle the policyholder to recover from a third party for their loss, the adjuster should complete FF-206-FY-21-148 – Subrogation Referral. The adjuster should provide available factual information as to the cause or contributing factor(s) for the loss. Claim handling, review, and payment should proceed as normal. The insurer should provide the information to its internal reviewers if it will handle the potential subrogation claim itself. If the insurer chooses to refer the matter to FEMA instead of pursuing any subrogation issue itself, then the entire claim file and the subrogation forms should be forwarded to FEMA for potential pursuit.

CLAIMS JOURNEY – 62 JUNE 2023 EDITION

Examination



Data Integrity

The examiner must validate the integrity of the data and ensure the adjuster is appropriately reporting the facts on the loss. FEMA expects insurers will put processes in place to catch errors (e.g., validate date of loss, coverage amounts, addresses, etc.). When the quality control processes identify errors, the examiners should request corrections without delay, and should not close files until the corrections are made.

Overdue Proof of Loss

Important: If an examiner receives a signed POL after the POL deadline expires (over 60 days or after any extension issued by FEMA expires), the examiner must submit a POL waiver request to FEMA through Pivot and receive approval on the waiver request before issuing payment.

Examiner Notes

Throughout the Claims Journey there are instances where an examiner should pay special attention to issues or requests that may arise:

Property Address Waiver

If the policyholder or the agent indicates that the address on the policy is not the correct address for the building intended to be insured, the adjuster may seek a waiver from FEMA regarding the requirement to submit accurate information in Section I of the SFIP if:

- The property address submitted on the Application was typed incorrectly, and the building description, coverage, and rating elements belong to the building at the address indicated on the correction endorsement, and the policyholder has no insurable interest in the building at the address incorrectly indicated on the application; or
- The address used to describe the insured building indicated on the Application has changed with the United States Postal Service. The agent must demonstrate that the building description, coverage, and rating elements belong to the building at the address indicated on the correction endorsement; or
- A postal address is being supplied for a descriptive or legal address originally provided on the Application. The agent must demonstrate that the building description, coverage, and rating elements belong to the building at the address indicated on the waiver request.

Examiner Notes continued

The adjuster may not pay a pending claim on a policy requiring an address change without FEMA approval.

For a Property Address Waiver, the required documentation includes:

- The complete underwriting file and documentation that was used to issue the policy (for example: Flood Application, elevation certificate, photographs, etc.);
- A signed statement from a community official that the policyholder has
 no insurable interest in the property with the wrong address or that the
 property address does not exist;
- A signed statement from the agent as to why the wrong property address
 was written on the Application. This may indicate that the property
 address submitted on the Application was typed incorrectly, and the
 building description, coverage, and rating elements belong to the building
 at the address indicated on the correction endorsement; and
- A copy of the current claim file and any previous claim files, if applicable;

For corrections on multiple buildings, submit:

- · A sketch identifying each building;
- · A schedule listing the correct building addresses; and
- · Photographs of each building showing the property address.

Lowest Elevated Floor/Elevated Building (see Coverage-7)

The examiner must send the waiver request by email to the NFIP at NFIPUnderwritingMailbox@fema.dhs.gov. The email subject line should include the policy number and the type of submission (e.g., 1234567890 — Waiver for Elevated Building Coverage Limitation).

Documentation to attach to the email must include:

- · Complete Underwriting file;
- Documentation used to issue the policy;
- · Current flood zone determination;
- Elevation Certificate and datum conversions, if applicable;
- Color photographs of all sides of the building and photographs showing machinery and equipment and location; and
- A copy of current claim file and any previous claim files if applicable.

The NFIP will send an acknowledgment of receipt of the waiver request to the insurer. If additional information is required, the NFIP will notify the insurer within 10 business days. Otherwise, the NFIP will submit the packaged documents to the FEMA Underwriting Branch for review and determination. If all documentation is submitted properly and in a timely manner, the entire process should not take more than 15 business days.

CLAIMS JOURNEY – 64 JUNE 2023 EDITION

Examiner Notes

Policyholder Communications (see Claims Journey-9)

continued

FEMA expects the examiner to:

- Verify DOL is correct on adjuster report;
- Return telephone or electronic messages within 24-48 hours of receipt of a message from a policyholder, agent, or adjuster;
- · Reply to written communications within ten business days of receipt;
- Send partial or full denial letters within ten business days of claims closure, if denying all or part of the claim; and
- Accept or reject the POL in whole or in part within seven to ten business days of receipt. Timely acceptance or rejection of the POL gives the policyholder time to file a RAP if accepted, or an amended POL within the required time frame if rejected.
- Include an explanation from the adjuster for any delays or exceptions to time standards in the file.

Important: Retain electronic communications in the claim file.

FEMA may extend these time frames due to catastrophic events; the extension does not change the examiner's responsibility to properly document the file.

Flood-in-Progress (see Claims Journey-21)

Insurers determine when exclusions apply on a case-by-case basis, based on the available information and adjuster's investigation. When determining whether the flood-in-progress exclusion applies to a claim, consider:

- Whether the adjuster determined if the flood was in progress on or before
 the date the policyholder submitted the application for coverage or request
 for additional coverage under this policy, and the correct premium at the
 request of the policyholder.
- If a different flood caused by another source damages the insured property.
 - Determine if a separate flood-in-progress applies to this loss, requiring the exclusion. The insurer will consider date the policyholder submitted the application for coverage or request for additional coverage under this policy, and the correct premium, compare it to the start date of this flood.
 - The SFIP may cover this flood damage, subject to the terms of the SFIP. Do not forget to exclude any prior unrepaired damage.

Note: The flood-in-progress exclusion will primarily affect applicants or policyholders who wait to purchase flood insurance or increase their coverage until flooding is imminent.

Building Scope & Estimate (see Claims Journey-22)

The examiner should conduct a timely review of the estimate to confirm:

 The photographs reasonably document the estimated scope of loss or damage. If there are questions about the scope of loss, damage, the adjuster's recommendation, or the documentation within the file, the

JUNE 2023 EDITION

Examiner Notes continued

FOR MORE INFO

See Contents Manipulation on Claims Journey-60

- examiner should ensure that additional photographs or a re-inspection were requested and provide status updates to the policyholder;
- There are no entry errors, for example, ensure the quantity and quality matches what is in the dwelling;
- Contents manipulation is estimated under building coverage and is limited to insured and undamaged personal items and the policyholder must have purchased personal property coverage;
- The estimate appropriately addresses necessary structural drying and makes allowances for it:
- The estimate written for insured items, such as bids used to substantiate value or repair cost, does not include undamaged items or matching equipment, for example, replacing undamaged air handlers to match external heating, ventilation, and air conditioning (HVAC) units due to change in seasonal energy efficiency rating (SEER) or refrigerant;
- The estimate is written on a room-by-room, line-item, unit-cost basis with reasonable recoverable and non-recoverable depreciation applied based on age and condition;
- The adjuster has identified the proper quantity, measurements, and unit costs for items;
- Building or applicable line items qualify for replacement cost or ACV settlement;
- The proper deductible was applied;
- No non-insured structures, such as sheds, garages with living quarters, carports, decks, etc., are considered in the estimate, except for the approved 16 square feet of landing at building egress;
- Applicable coverage limitations are applied for basements and post-FIRM elevated buildings in the SFHA zones listed in Coverage A and Coverage B;
- The adjuster's quantity and unit cost calculations are accurate based on item, area, and room; and
- All exceptions are fully explained by the adjuster in the narrative report.

Reporting Overview (see Claims Journey-33)

The examiner ensures that the adjuster provides the NFIP Preliminary Report within 15 days after the adjuster's receipt of the assignment, along with perimeter photographs of the risk and photographs of the damage. The form must be signed by the adjuster and include the adjuster's FCN. Review the form for accuracy, underwriting or rating concerns, advance payment requests, and reserves. Communicate to the adjuster necessary changes, errors, or omissions. The examiner should refer any rating issues to their underwriting department. Flood reporting systems set minimal reserves when a flood claim is open. The examiner must promptly update the claim reserves upon receipt of the Preliminary Report and any subsequent interim report(s). Company systems should have the ability to update reserves as payments are made.

CLAIMS JOURNEY – 66 JUNE 2023 EDITION

Examiner Notes continued

Underwriting Referral (see Claims Journey-33)

With an issue involving an elevation status of a floor level, an elevation certificate, or a written elevation study, a detailed bird's-eye drawing is typically necessary. A bird's-eye drawing plots all elevation points for each floor level, area, or room, in addition to recording the elevation points along the building's exterior perimeter foundation and high and low points at the described location. A report of this nature generally requires certification with a signature and seal from a professional land surveyor; however, some states also permit a signature and seal from a professional engineer. The insurer should ensure the professional it hires complies with all rules established by the state for land surveying.

The conversion of elevation "vertical datum" may also present a UW issue. A vertical datum is a base measurement point (or set of points) from which elevations are determined. Historically, the standard datum used by the federal government was the National Geodetic Vertical Datum of 1929 (NGVD 29); however, the North American Vertical Datum of 1988 (NAVD 88) is now the national standard. Elevation values based on different vertical datum cannot be used together directly since they are based on a different vertical reference point. When comparing the updated flood hazard data released by FEMA with elevation information on elevation certificates and other documents from different sources, the insurer must take care to ensure all elevations are in the same datum. If they are not the same, the insurer must apply a conversion factor so that the values are referenced to the same datum before they are used. Failure to do this can result in improper structure design (for example building at the wrong elevation), which can have serious implications in terms of complying with community and state building requirements. Flood insurance rates can also be impacted, including eligibility for the Waiver of the Limitation or a Letter of Map Amendment or Revision.

The examiner must carefully review the adjuster's report for discrepancies in the declarations page, the preliminary report, or photographs, immediately refer any discrepancies to the UW Department for review, and provide the necessary supports (for example: photographs, surveyors report, etc.).

To address potential rating changes:

- When the rating change will result in greater coverage, the adjustment should proceed based on the current rating and be revised once underwriting confirms the rating, reforms the policy, and collects the correct premium.
- When the rating change will potentially restrict coverage, have the adjuster secure a non-waiver agreement, or send a Reservation of Rights letter addressing the coverage issue. The adjustment continues and payment is issued based on the undisputed insured loss. The adjuster revises the estimate once UW confirms the rating, reforms the policy, and collects the additional premium.

The examiner should keep the policyholder informed through the process and communicate the change to the adjuster and the policyholder as necessary.

Examiner Notes

continued

Status Update (see Claims Journey-34)

The examiner should conduct a timely review of the estimate to confirm:

- The contents inventory includes description, age, and cost to replace with like kind and quality at current year pricing.
- The photographs reasonably document the damage to support repairing or replacing an item and should request additional photographs or a re-inspection in a timely manner when there is a question and provide a status to the policyholder. Photographs should document contents items of exceptional value and quality.
- The adjuster considered a reasonable repair allowance, or the policyholder provided a repair estimate to supplement the settlement amount.
- The adjuster determined or verified local replacement costs of the damaged property based on like kind and quality.
- \$2,500 special limits was applied to the aggregate of applicable contents (jewelry, furs, contents used in business, etc.).
- The adjuster applied reasonable non-recoverable physical depreciation based on the age and condition of the item at the time of loss.
- The adjuster added appropriate sales tax and the proper deductible.

APDA (see Claims Journey-34)

The examiner should confirm that the adjuster submits an APDA on applicable claims in a timely manner by checking for a copy of the APDA with the Preliminary Report. When an APDA is not included with the Preliminary Report the examiner should assume the adjuster did not submit an APDA. The examiner should contact the adjusting firm to ensure the APDA is submitted to the NFIP and to request a copy for the claim file.

Prior Loss History (see Claims Journey-48)

Examiners should identify prior losses as quickly as possible following a new report of a claim and provide the estimate and photographs to the adjuster to assist with confirming prior damage and repairs.

If the current insurer needs prior loss information on a claim handled by a previous insurer, the current insurer can make a request by email to the NFIP at NFIPClaimsMailbox@fema.dhs.gov. The email subject line should include the type of submission (e.g., Request for Prior Loss Information). The body of the email should contain the current policy number, property address, and date of loss. It should also contain any information regarding the prior loss and the reason for the request. Note: when emailing sensitive PII, the information should be saved in a separate document and encrypted, or password protected.

The requestor should expect to receive an initial reply containing basic information, building amount paid, and contents amount paid for each prior loss requested within 48 hours of the request.

If a copy of the file is needed, FEMA will request the claim file from the previous insurer and will forward relevant information to the requestor upon receipt, typically within 72 hours.

CLAIMS JOURNEY – 68 JUNE 2023 EDITION

Examiner Notes continued

Proof of Loss (see Claims Journey-55)

The examiner reviews the POL to confirm the accuracy, that the policyholder properly supported their claim for damage on the form, and that values match the amount to be paid.

When the POL is not compliant in content or form, the examiner should reject the POL and communicate the decision directly to the policyholder. If the examiner can support payment of a portion of the claim, the examiner will issue a partial rejection of the POL and pay the undisputed amount. This is only possible when the amount to be paid is within the amount of the POL. If the amount to be paid exceeds the amount of the POL, the examiner must secure a new POL that matches the amount of loss. The examiner should provide written notification of the rejection to the policyholder explaining all issues and request the documentation required to resolve those issues.

Salvage (see Claims Journey-56)

The examiner should confirm that the adjuster considered the salvage value of all replaced items. The insurer is entitled to a 10 percent salvage allowance, only when there is an actual cash collection of salvage from the policyholder. The 10 percent allowance does not apply in any other situation.

The insurer's share of salvage recoveries (10 percent) must be deducted from the net recovery proceeds, prior to remitting the remaining proceeds to the restricted bank account. The amounts of salvage recoveries reported to FEMA (via the recovery after final payment transaction) will be for the total recoveries, inclusive of the insurer's entitlement.

Closing Report (see Claims Journey-62)

Confirm that the closing report properly summarizes the loss, including coverage, points of interest, claim activities, adjustment decisions, and settlement recommendations, and request an amended report if additional information is required.

Subrogation (see Claims Journey-62)

The insurer should evaluate subrogation recovery. Whether the insurer pursues recovery or not, the insurer should notify FEMA and submit the Cause of Loss and Subrogation Report and a copy of the claim and underwriting file.

Send subrogation-related documentation and information to the Office of Chief Counsel (OCC) at FIMA-OCC-Subrogation@fema.dhs.gov and cc: MTPClaimsMailbox@fema.dhs.gov. Upon receipt of the information, the NFIP will log the information. OCC will contact the insurer if additional information is required or necessary.

JUNE 2023 EDITION

Payment/ Post-Claim



Paying the Undisputed Loss and Claim

If the insurer receives a POL that is not supported or agreed to, the insurer should pay the undisputed claim and issue a partial POL rejection letter.

Remember, the lienholder is not required on payments under Coverage B (Personal Property), unless there is a loan specific to the coverage. Small Business Administration (SBA) loans can apply to personal property, Coverage C (Other Coverages), or Coverage D (Increased Cost of Compliance).

Release of Claim File Information to Policyholders

NFIP insurers must ensure that each claim file contains all documentation in their possession directly related to the adjustment, investigation, and payment of the individual claim. Such documentation includes:

- Declaration page or verifications of coverage applicable on the date of loss;
- Copies of claim payment checks;
- Correspondence to or from the insurer and policyholder regarding the claim at issue or underwriting issues relevant to the claim at issue;
- Communications between insurer, claims examiner, adjuster, and other insurer employees and contractors;
- Adjuster reports and supporting materials, including preliminary reports, closing report, estimates, log notes, and photographs;
- Materials submitted by the policyholder, including estimates or supporting documents including prior losses provided by the policyholder or policyholder representative;
- Proof(s) of loss and other requests for additional payment;
- · Claim decision letters;
- Denial letter(s); and
- Outside professional reports (for example, engineering assessments).

Insurers should include email or other electronic communications in the file (either as print copies or in PDF or similar format).

NFIP insurers may only rely on documentation contained within a claim file when making a claim determination. FEMA does not require NFIP insurers to obtain drafts of the documents described above; however, if they are acquired in the normal course of adjusting, investigating, or paying a claim, then they must maintain and disclose them.

CLAIMS JOURNEY – 70 JUNE 2023 EDITION

FOR MORE INFO

See Protect Policyholder Privacy on Claims Journey-3 NFIP insurers must ensure that individual claim files do not contain materials unrelated to the claim. For instance, if an insurer receives communications pertaining to multiple policyholders, the insurer must remove the PII/SPII of other policyholders who are not part of the claim file in question prior to including the communication in the claim file.

NFIP insurers may redact any privileged communications from a claim file prior to disclosure.

Disclosure of Claim Files

Policyholders may obtain a copy of their claim file by submitting a signed request to their NFIP insurer. At a minimum, the request must include the policyholder's full name, current address, and date and place of birth. The policyholder's signature must either be notarized or submitted with the following statement (per 28 U.S.C. § 1746):

I declare (or certify, verify, or state) under penalty of perjury that the foregoing is true and correct. Executed on (date). (Signature)

In addition, if a representative of a policyholder, such as an attorney or public adjuster, requests a copy of a claim file on behalf of their client, the representative must also provide a letter of representation that meets the requirements below.

Other Insurance

Flood insurance payments cannot exceed the value of the insured building before the loss. The SFIP expressly limits payment to the lesser of:

- 1. The building limit of liability;
- 2. The replacement cost of the insured property with materials of like kind and quality and for like use; or
- 3. The necessary amount spent to repair or replace insured property.

Policyholders can recover under both a flood and non-flood policy when a flood and another insured peril combine to result in a total loss if they can segregate and prove the two types of damages. The policyholder should be given the opportunity to segregate which damages were caused by flood versus another non-flood policy to recover up to the entire pre-loss value of their home.

ADJUSTER TIP Indemnification

In the event of multiple perils causing damage to the building:

- Flood insurance will not pay more than the value of the structure before the storm, less insurance payments for the same property for the same event.
- A policyholder cannot recover more than the value of the property (building and personal property) at the time of the loss.

See Handling a Claim with Multiple Perils on Claims Journey-15 for more information.

Setting expectations and conducting a prompt and detailed investigation is necessary to provide the best possible service to the policyholder. The adjuster must:

- Set proper expectations for the policyholder, explaining what is needed to confirm causation, direct physical damage by or from flood, and to set the amount of loss.
- Determine the pre-loss value for the building immediately before the loss, per SFIP VII. General Conditions, R. Loss Settlement 5. Amount of Insurance Required and attempt to reach an agreement with the policyholder. Once the value is established, the adjuster will deduct applicable depreciation, the other peril payment, and flood deductible to determine the amount payable under the flood policy.

Denial Letters and Post-Denial Actions

Most NFIP claims will settle without dispute. However, when a policyholder disagrees with their insurer concerning the denial of all or part of their claim, they may appeal the insurer's final claim decision to FEMA or file a lawsuit, provided certain conditions are met.

NFIP Appeals in General

FEMA recommends the policyholder work with their adjuster, the adjuster's supervisor, and their insurer prior to filing an appeal, because they are in the best position to quickly address a specific claim problem. However, every NFIP policyholder has the right to appeal any denial directly to FEMA.

Information about what the policyholder must do to file an appeal is available at https://www.floodsmart.gov/appeal-your-flood-claim.

Insurer Responsibility for Appeals

Policyholders cannot appeal without the insurer denying all or part of the claim in writing. For the policyholder to comply with FEMA's requirements for the appeals process, the insurer must provide them with a properly written denial letter when they deny a claim, in whole or in part. In all denial letters, the insurer must include:

FOR MORE INFO

See one-year statute of limitations on Claims Journey-74

- 1. **The date of the denial letter**, which begins the one-year period from which the policyholder may file suit. The date of the denial letter, which triggers the 60-day period to file an appeal with FEMA under 44 C.F.R. § 62.20.
- The name(s) of the policyholder(s), the mailing address, and the loss location. While straightforward, these elements are especially important when policyholders involve legal representatives, public adjusters, or other representatives when submitting a claim for payment (for example: the proof of loss).
- 3. The date of loss. The denial letter should always include the date of loss.
- 4. The date(s) the policyholder submitted a request for payment.

 Sequentially, a denial letter should be issued only after the policyholder submits a signed and sworn proof of loss, signs the adjuster's closing report, requests an advance payment, or fails to comply with a material term of the SFIP, such as the failure to submit a timely POL.
- 5. The item(s) denied with the corresponding dollar amount denied, whenever applicable. Denial letters should avoid general terms such as "various items" or "finished items in a basement," and instead list the items not Insured by the SFIP.

CLAIMS JOURNEY – 72 JUNE 2023 EDITION

Insurer Responsibility for Appeals continued

- 6. A plain-language explanation for the non-payment or non-coverage. Rather than quote the SFIP at length, the denial letter should explain why the SFIP does not provide coverage. Insurers may use language from sample appeals, where relevant, available at https://www.floodsmart.gov/understanding-coverage-decisions.
 - Example: "The Standard Flood Insurance Policy does not cover shrubs.
 We therefore must deny the part of your claim seeking payment for shrubs. This limitation appears in the SFIP in Section IV, Paragraph 6."
 - Not: "The above-referenced claim has been closed without payment.
 IV. Property Not Insured 6. Land, land values, lawns, trees, shrubs, plants, growing crops, or animals[.]"
- 7. Citations to the relevant sections of the SFIP and a web link to the SFIP. This should complement the plain-language explanation, not replace it.

Insurers should continue to acknowledge coverage restrictions in their communications with policyholders. Nothing in this section is intended to broaden coverage or change standard claims-handling procedures.

With every denial letter the insurer must also include an attachment that explains the rights of the policyholder. FEMA is providing the Policyholder Rights document (Appendix E). WYO companies may modify this document to the extent that they want to include any brand identity or contact information elements. FEMA intends for this attachment to replace the previous standard paragraphs in the denial letters themselves concerning appeals and litigation. The Policyholder Rights document provides policyholders with the option to submit flood insurance appeals by email.

When the reasons given in the denial letter do not agree with the facts of the claim, or if the SFIP citation referenced does not fully support the denial decision, the letter may be faulty and result in a premature or ineligible appeal. In such a case, FEMA will forward the policyholder's letter to the insurer, requesting that they deal directly with the policyholder to resolve the matter by making a final determination and sending an adequate denial letter.

Finally, FEMA occasionally receives appeals prior to the policyholder receiving a denial letter. The SFIP does not authorize adjusters to approve or disapprove claims, or to tell the policyholder whether the insurer will approve the claim. The adjusters may answer general flood insurance coverage questions, in the effort to provide good customer service to policyholders, but should also inform policyholders that the insurer provides the final claim decision. FEMA asks that the insurers have their adjusters inform policyholders that they cannot file an appeal until they receive a denial letter. The proper sequence for claims-handling and dispute resolution is explained in the FEMA Fact Sheet The Flood Insurance Claims Process.

Litigation

If a representative of the policyholder submits the appeal, they should indicate the relationship (e.g., attorney, parent/child) and provide documents verifying and authorizing the relationship, including a waiver allowing access to personal information under the Privacy Act, 5 U.S.C. § 552a.

In General. The statute of limitations begins with the insurer's first written denial of the claim. Subsequent denial letters do not re-start the statute of limitations. Policyholders must file suit in a U.S. District Court in the district where the loss occurred within one year after the insurer's first written denial. Neither FEMA nor the insurer may extend the one-year statute of limitations to file suit. If the policyholder does not agree with the final decision of their claim and is insured by a WYO, they must file suit against their insurer in the U.S. District Court where the insured property is located. NFIP Direct policyholders that do not agree with FEMA's final decision have one year to file suit against FEMA.

When FEMA extends the Proof of Loss Deadline for NFIP Policyholders.

All three SFIP forms include a 60-day POL deadline. The Deputy Associate Administrator of the Federal Insurance and Mitigation Administration has the authority to grant waivers of and extend the POL deadline, pursuant to 44 C.F.R. § 61.13(d). See also 44 C.F.R. Pt. 61, Appendices A(1) and A(2), Section VII(C), and Appendix A(3), Section VIII(C).

The National Flood Insurance Act of 1968, (42 U.S.C. § 4001, et seq.); established a one-year statute of limitations for an NFIP policyholder to bring a lawsuit after the complete or partial denial/disallowance of the policyholder's claim. See 42 U.S.C. § 4072. FEMA incorporated this one-year statute of limitations into the SFIP. See 44 C.F.R. Pt. 61, Appendices A(1) and A(2), Section VIII(0), and Appendix A(3), Section VIII(0).

Unlike the SFIP POL deadline, part of a regulation created by FEMA, FEMA cannot extend the time limit for NFIP policyholders to bring a lawsuit. The applicable time limit to file a lawsuit was set by statute, not FEMA. Although FEMA has the administrative authority to extend the POL deadline it established by regulation, only Congress has the authority to extend the statutory time limit to file a lawsuit. Congress has never extended this statute of limitations.

FOR MORE INFO

See one claim per loss in SFIP Guidance on Eligibility-5. Because the statute of limitations is conditioned on the denial of a claim, in whole or in part, it is important to distinguish between the POL and the claim.

The SFIP sets forth the process that the policyholder must follow in supporting their claim in the General Conditions section of each form of the SFIP. See 44 C.F.R. Pt. 61, Appendices A(1) and A(2), Section VII(G), and Appendix A(3), Section VIII(G). For example, Section VII(G)(1) of the Dwelling SFIP form requires prompt written notice of the loss. Also, Section VII(G)(4) of the same form and its subparts set forth what information must be included for the POL (which is the policyholder's statement of the amount of money demanded and submitted in support of their claim) and indicate that it must be sent within 60 days after the loss.

Courts consistently hold that if the policyholder does not comply with all the terms and conditions of the SFIP prior to filing a lawsuit (including the POL requirements), then the necessary conditions for the policyholder to be able to bring a lawsuit have not been met. After catastrophic flood events, FEMA may extend the proof of loss deadline beyond 60 days. When this happens, and the insurer issues a denial letter before the extended proof of loss deadline

ends, the policyholder must both satisfy the proof of loss requirements prior to such deadline and file any lawsuit within one year of the date of denial or partial denial of the claim. This situation will typically arise when the insurer determined that the policyholder did not suffer a "direct physical loss by or from flood" and there is no coverage under the SFIP. For example, if the insurer determined that floodwaters did not reach the insured building, a denial letter will be sent because there is no insured loss and no coverage under the SFIP.

- FEMA requires NFIP insurers to continue to work with their policyholders. The NFIP can pay additional amounts, if properly supported, even if the formal POL deadline has passed. FEMA does this by granting the policyholder's request of an individual waiver of the POL deadline through the insurer. The NFIP makes every possible effort to ensure that a proper claims payment and resolution of the claim are achieved in every instance.
- The limited waiver and extension of the POL deadline recognizes the difficulties policyholders may experience evaluating damage and supporting their flood insurance claim. The typical dispute arises after a policyholder received payment based on an adjuster's report and the insurer's approval and later believes there is additional uncompensated damage; however, as discussed above, there are instances when the claim may be denied for reasons that do not require an adjuster's report or POL from the policyholder. Even in those claims where the insurer issued a denial letter early, the policyholder still has a full year from the date of that denial letter to collect all required documentation, file the POL, and then file a lawsuit, if believed necessary.
- The extended time to file the POL is an effective mechanism that allows
 policyholders to fully present their claims. For most claims, disputes will
 not arise until after the submission of the POL and formal denial of the
 amount sought. While FEMA does all it can to assist NFIP policyholders,
 it does not have the authority to waive or extend the applicable statute
 of limitations.

Overpayment Recovery

Insurers must reimburse the NFIP for claim overpayments whether or not they recover the overpayment from the respective policyholder(s). The insurer is always responsible for the recovery of erroneous claim overpayments.

Upon receipt of written notification of flood claim overpayments, the insurer's flood insurance principal coordinator must respond within 30 days. The insurer may either submit the entire overpayment or appeal the finding of an overpayment.

Note: The following applies to WYOs. The NFIP Direct follows a separate process.

Submit the Overpayment

FEMA offers two methods of Claim Overpayment Reimbursement to the NFIP.

TABLE 8: METHODS OF CLAIM OVERPAYMENT REIMBURSEMENT

| Method A | Method B | | | |
|---|--|--|--|--|
| Reduce the claim payment by the overpaid amount on the financial statement, WYO Accounting Procedures Manual, Exhibit I, Line 115. | | | | |
| Reduce the claim payment by the overpaid amount on Pivot (NFIP System of Record). | | | | |
| Issue a disbursement for the overpayment amount to the U.S. Treasury via ACH, internet, or wire transfer. | Issue payment in the amount of overpayment by wire transfer or manual check made payable to NFIP. | | | |
| Report the disbursement on the appropriate Exhibit VIII schedule. | Record the payment check as a disbursement to the U.S. Treasury and report on the appropriate Exhibit VIII schedule. | | | |
| Submit the supporting documents (policy number, date of loss, original loss payment, adjusted loss payment, original error code generated, and original error code date) to: DHS-FEMA Debt Collection Office Attn: NFIP/Debt Collection Officer 400 C Street SW, 6th Floor Washington, D.C. 20472-3010 | Submit the manual check and supporting documents (policy number, date of loss, original loss payment, adjusted loss payment, original error code generated, and original error code date) to: DHS-FEMA-Debt Collection Office Attn: NFIP/Debt Collection Officer 400 C Street SW, 6th Floor Washington, D.C. 20472-3010 | | | |

Appeal the Overpayment

Appeal this matter in writing to the NFIP and submit relevant, reliable, and verifiable supporting documentation. Additional time to gather supporting documentation for the purpose of the appeal must be requested, in writing, by the principal coordinator within 30 days of the date of the notification from the NFIP. A maximum of 60 days from the date of the notification may be granted by the NFIP for an appeal.

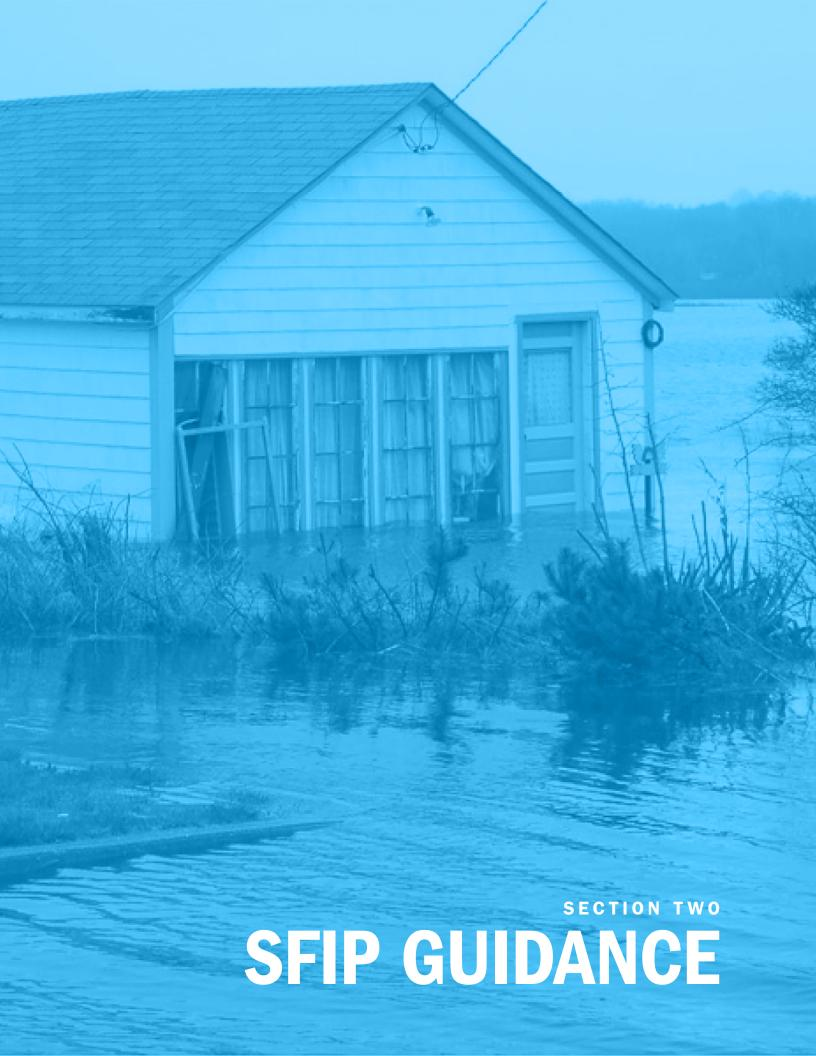
CLAIMS JOURNEY – 76 JUNE 2023 EDITION

Fraud Investigation and Record Request

The System of Records Notice (SORN) for the NFIP lists the information collected by the NFIP and the purposes for such collection. The SORN includes a series of routine use exceptions to the Privacy Act, to permit disclosure in certain instances. One of these routine uses allows disclosure to property loss reporting bureaus, state insurance departments, and insurance companies in investigating fraud or potential fraud in connection with their claims, subject to the approval of the DHS Inspector General. The requesting party must make the request for disclosure directly to the DHS Inspector General on the Freedom of Information Act website.

The SORN includes a routine use for Write Your Own companies to administer flood insurance in partnership with FEMA. WYOs should investigate suspected fraud as they would under their other lines in accordance with 44 C.F.R. § 62.23(e) ("a WYO shall use its customary standards, staff and independent contractor resources, as it would in the ordinary and necessary conduct of its own business affairs...") and 44 C.F.R. § 62.23(i)(5) (requiring WYOs "to try to detect fraud (as it does in the case of property insurance) and coordinate its findings" with FEMA).







Approach to Section Two

This section provides guidance about specific SFIP provisions, organized hierarchically in order to assist adjusters and examiners in their claim analysis.

FIGURE 3: SFIP HIERARCHY



The hierarchy provided creates a framework for analyzing where a claim holds up or fails, provides clarity when explaining coverage to a policyholder, and avoids unnecessary disputes.

- Eligibility. Whether the elements for a valid claim exist.
- **Coverage.** Whether the property in question is covered or not.
- **Scope.** Determining the extent of covered damage to property.
- Valuation. How to determine the amount of the loss.

For example, evidence of a flood is required for any claim under the SFIP. If the adjuster's inspection fails to show evidence of a general and temporary condition of flood and the policyholder is unable to prove a flood occurred on the claimed date of loss, the claim would fail the eligibility requirement and would be denied by the insurer for that reason. Any discussion of specific property and coverage or amounts of loss would be unnecessary.

JUNE 2023 EDITION SFIP GUIDANCE – 1







Eligibility **Agreement**Dwelling I.C

GP I.C RCBAP I.C

- ✓ Policyholder must pay all amounts due.
- ✓ Policyholder must comply with all policy conditions.
- ✓ Policyholder must provide accurate information.

Additional Guidance

- Policyholder requirements in case of a loss appear at VII.G (Dwelling, GP) and VIII.G (RCBAP).
- The SFIP is not a multi-year policy. Every policy contract expires at 12:01 a.m. on the last day of the policy term. Renewal of an expiring policy establishes a new policy term and new contractual agreement.

Eligibility Insureds

Dwelling II.A; VII.N GP II.A; VII.N RCBAP II.A; VIII.N

- √ The declarations page (see right for example) includes the names of the insured.
- ✓ A mortgagee or loss payee is a named insured and will often, but not always, appear on the declarations page.
- A spouse not named on the declarations page is an insured only when they are a resident of the same household.

Additional Guidance

- See the relevant definition of you, your, and we (SFIP II.A).
- The SFIP pays claims for building property to the named policyholder, mortgage holders, lien holders, other loss payees for whom we have actual notice, and any loss payee determined to exist at the time of loss.
- The mortgage clause recognizes the financial obligation of the policyholder to their mortgagee. To protect the interests of all parties, the insurer puts the name of all known mortgagees on each building claim payment under Coverage A.
- The insurer may potentially include a loss payee or lien holder on Coverage B—Personal Property of whom the insurer received actual notice, such as from the U.S. Small Business Administration (SBA). If the insurer receives a letter of an SBA-approved loan, the insurer must include the SBA on the building check(s) and contents check(s) if the loan is for both real estate and personal or business property.

Eligibility Flood Dwelling II.B GP II.B RCBAP II.B

- ✓ Requires inundation of:
 - Two or more acres of normally dry land, or
 - Two or more parcels of land, one of which can be public property.
- ✓ Acres must be continuous acres; parcels of land must touch.

Additional Guidance

- Public property can be a roadway, park, etc.
- · Relevant definition of mudflow (section II of SFIP).

Policy incomes (1964)
| Policy Converged & Endocurrent
| Policy Co

JUNE 2023 EDITION

Eligibility Mudflow Dwelling II.C.20 GP II.C.19 RCBAP II.B.18

- ✓ Part of the definition of flood (II.B).
- Do not rely on labels from media; must meet SFIP flood definition.

Additional Guidance

 A mudflow is a flow of liquefied mud comprised of fine earthen materials (soil) with water that overflows the banks of a waterbody and can also be a flow of heavier earthen materials like gravel, rocks, boulders, and other debris.



Various sources such as media, state geologists, or engineers may refer
to an event as mudslide or debris flow. No matter what the event is called
or by whom, the facts of the event must show it meets the SFIP definition
of flood.

Eligibility
Buildings
Dwelling II.C.6
GP II.C.6
RCBAP II.C.6



If tied down appropriately, a permanently installed shipping container is eligible

◀ Ineligible travel trailer



- ✓ The SFIP insures a building, manufactured home, or travel trailer located at the described location.
- ✓ A travel trailer must have all wheels removed for eligibility under the SFIP.
- ✓ The dwelling must be affixed to a permanent site to qualify as a building.
- If the dwelling is on temporary cribbing, it is not affixed to a permanent site and is not a building.
- * A self-propelled recreational vehicle (RV), also known as a motor home, is not a building and is not eligible for insurance under the SFIP.

Additional Guidance

- A manufactured home is assembled off-site and towed to a location in one or more sections. See 44 C.F.R. § 59.1.
- A travel trailer is similar to a manufactured home but generally smaller. It is movable because it has a tow hitch and can be pulled behind a vehicle.
- A travel trailer must be installed and regulated under the community's floodplain management building ordinances or laws for eligibility under the SFIP. A travel trailer installed outside of these regulations and ordinances

ELIGIBILITY – 2 JUNE 2023 EDITION

- or laws, for example in a recreational camping park (i.e., park trailer), is not eligible for coverage under the SFIP.
- A storage or shipping container, whether used as a shed, storage, or place to live, must meet the definition of building for eligibility under the SFIP.
- "Affixed by weight" **does not mean**affixed to a permanent site. A building
 meets the criteria of "affixed to a
 permanent site," if, for example, it is
 mechanically anchored to the ground or if
 its foundation is installed in the ground. A
 structure or its foundation placed on top



▲ This kids' playhouse is not a building because it is not affixed to a permanent site.

- of the ground without excavation or being mechanically secured does not meet the definition of a building.
- When photographing a travel trailer, make sure photographs show the axles from front to back from both sides.

Eligibility One Building Only

Dwelling I.E; II.C.3, 11, 22 GP 1.E; II.C.3, 11, 21 RCBAP 1.E; II.C.3, 11, 21

- ✓ Only one building is covered per policy.
- √ The application describes the building for coverage, which is listed on the
 declarations page.

Eligibility Dwelling Form + RCBAP

Dwelling I.G RCBAP I.F/I.G

- ✓ A single unit can receive up to \$250,000 combined under the Dwelling Form and RCBAP.
- * The policyholder under the RCBAP and a Dwelling Form may not claim the same damaged items under more than one policy, except when co-insurance applies to the RCBAP claim. In such claims the unit-owner policyholder may claim the same item of property, but the price may not overlap with the amount claimed under the RCBAP.

Eligibility Condominium Building

Dwelling II.C.10 General Property II.C.10 RCBAP II.C.10

- ✓ A condominium building is a building or a complex of buildings containing a number of individually-owned units where each unit owner has an undivided interest in common elements of the building.
- * A cooperative building is different than a condominium building.

Additional Guidance

Relevant definition of building (section II.C.6 of SFIP).

JUNE 2023 EDITION ELIGIBILITY – 3

Eligibility Described Location Dwelling II.C.13 GP II.C.13

RCBAP II.C.13

 $\checkmark\,$ The described location is on the Declarations Page.

- ✓ Under the Dwelling Form, a policyholder may also apply up to 10 percent of dwelling coverage to an eligible detached garage at their option.
- I The address may contain multiple buildings the described location should indicate which specific building is covered.
- I When there are multiple buildings at a single address, there should be a indication of which building is insured in the property description. Example: "main house," "garage," "office," "warehouse."
- I The adjuster must determine which building is covered and notify underwriting to add to the property description.

Additional Guidance

 Relevant definition of building (section II.C.6 of SFIP), Declarations Page (section II.C.11 of SFIP).

Eligibility Requirements in Case of Loss Dwelling VII.G GP VII.G RCBAP VIII.G

- ✓ Need a written notice of loss.
- ✓ Only one claim per loss.
- √ The date of loss is the adjuster-verified date the claimed flood damaged the property.
- ✓ The policyholder must prepare an inventory of damaged property including quantity, description, and the total amount of loss claimed, and should attach any bills, receipts, photographs of damages, and related documents to the inventory.
- * The proof of loss is not a form.
- * An adjuster cannot approve or deny a claim.

Additional Guidance

- Notice of Loss. The policyholder's claim begins with the written notice of loss.
 - A late notice of loss to the insurer could prejudice the ability of the insurer to inspect the loss, identify the cause and extent of damage, and determine applicable coverage under the SFIP.
 - A late notice of loss also prevents adjusters from helping policyholders protect the property and avoid further damage.
- A policyholder's failure to provide timely notice of loss can be basis for denial of a claim.
- Damaged property. The policyholder must separate damaged from
 undamaged property, putting it in the best possible order so the adjuster
 may examine it. Photographs should also include groups of items such as
 clothing, kitchen items, furniture, etc. The insurer will evaluate and consider
 these items and the policyholder's written inventory of damaged items.
- Samples & swatches. To minimize potential documentation issues
 and assist the adjuster's investigation, the policyholder should retain
 samples or swatches of carpeting, wallpaper, furniture upholstery, window
 treatments, and other items of exceptional value where the type and
 quality of material will influence the amount payable on the claim.

ELIGIBILITY – 4 JUNE 2023 EDITION

- Proof of Loss. The proof of loss is the policyholder's statement of the amount of money they are requesting. The policyholder must sign and swear to the proof of loss and provide documentation to support that
 - the loss is a direct physical loss by or from flood and the amount requested for the insurer to consider it completed. The policyholder (or Executor in the case of a deceased policyholder) is the only person who can sign the proof of loss.
- encourages the use of electronic signatures on proof of loss and other NFIP related submissions. FEMA will not deny the legal effect, validity, or enforceability of a signature solely because it is in electronic form. Insurers should accept electronic signatures in accordance with their general business practices and applicable laws.¹

CUSTOMER EXPERIENCE:

Electronic Signatures

Electronic signatures must comply with the following requirements:

- The signer must use an acceptable electronic form of signature (e-sign);
- The person must intend to sign the document using an e-sign;
- The e-sign must be attached to or associated with the electronic document being signed;
- There must be a means to identify and authenticate a particular person as the signer; and
- There must be a means to preserve the integrity of the signed document.
- Multiple Proofs of Loss Allowed. Policyholders must initially submit a
 completed proof of loss including documentation to support the amount
 requested within 60 days after the date of loss or within any extension of
 that deadline granted by FEMA. The policyholder must submit additional
 completed proofs of loss for additional payment with supporting
 documentation within the same time constraints.
- One Claim Per Loss. The proof of loss is not the claim. The claim is the policyholder's assertion that they are entitled to payment for a insured loss under the terms of the SFIP. A policyholder has only one claim from a flood event regardless of the number of proofs of loss and amount of documentation the policyholder may submit in support of that claim. The policyholder's ICC proof of loss is a request for benefits afforded under III.D. for the claim; it is not a separate claim.
- **Authority to Approve.** Only the NFIP insurer has the authority to approve or deny a claim, to tell the policyholder if they will approve or deny a claim, or to provide approved payment details. The insurer must rely only upon the terms and conditions established by federal statute, NFIP regulations, FEMA's interpretations, and the express terms of the SFIP.
- Document the reason for any delay in the policyholder reporting a loss to the insurer.

JUNE 2023 EDITION ELIGIBILITY – 5

¹ See Government Paperwork Elimination Act (GPEA), Pub. L. 105-277 § 1707 (44 U.S.C. § 3504 note); Electronic Signatures in Glob. & National Commerce Act (E-SIGN), Pub. L. 106-229 § 101(a) (15 U.S.C. § 7001(a)).

Eligibility Direct Physical Loss by or from Flood Dwelling II.C.14 GP II.C.14

RCBAP II.C.14

✓ A flood as defined by the SFIP must be the immediate cause of loss, damage, or change to insured property.

Additional Guidance

- The phrase "directly caused by a flood" means that a flood, defined by the SFIP at II.B, must be the cause of loss, damage, or change to insured property, with no intervening cause or factor after the flood leading to damage.
- The phrase "evidence of physical changes to the property" means there
 must be visible evidence showing flood ruined, damaged, or changed
 the property.
- In several instances, the SFIP expressly covers losses that the definition of direct physical loss by or from flood may otherwise exclude. These instances include:
 - Losses from mudflow and collapse or subsidence of land as a result of erosion specifically covered under the SFIP definition of flood (see II.B.1.c, II.B.2, and II.C.20);
 - Direct physical loss caused by water, moisture, mildew, or mold damage that results directly by or from flood, or after floodwaters recede, provided the policyholder performed all reasonable measures within their control to inspect or maintain the property (see V.D.4.b.(3));
 - Back up of water and water-borne material through sewers or drains, where a flood is the proximate cause of the sewer or drain backup (see V.D.5.a.);
 - Discharge or overflow from a sump, sump pump, or related equipment, where a flood is the proximate cause of the sump pump discharge or overflow (see V.D.5.b.);
 - Seepage or leakage on or through the insured building, where a flood is the proximate cause of the seepage of water (see V.D.5.c.); and
 - Pressure or weight of water, where a flood is the proximate cause of the damage from the pressure or weight of water (see V.D.6.).

Eligibility Our Options After a Loss Dwelling VII.H GP VII.H RCBAP VIII.H

- ✓ This section sets forth the steps that insurers may take to require action on the part of the policyholder.
- * If the policyholder fails to comply with the insurer's request, the policyholder is in breach of the insuring agreement, which may affect the payment of the claim.

Additional Guidance

 The policyholder must make the flood-damaged property available for examination as often as needed to verify the loss and claim. Insurer representatives will give the policyholder advance notice of the specific time and meeting place to inspect the damaged property. The policyholder should document their loss with photographs before removing or disposing of damaged items that pose a health hazard, such as perishable food.

ELIGIBILITY – 6 JUNE 2023 EDITION

FOR MORE INFO

See Other Insurance on Claims Journey-71.

FOR MORE INFO

See Insurable Interest on Claims Journey-28.

The SFIP will not pay more than the amount of insurance that the
policyholder is entitled to for the damaged, lost, or destroyed property
insured under this policy if non-NFIP insurance covers a loss insured by
the SFIP. The policyholder must confirm the availability of other insurance
to determine what the NFIP will pay. Examples include a homeowner's

policy water damage or sump overflow endorsement, mobilehome owner's policy, scheduled property policy, renter's policy, or builder's risk policy.

- A claim involving a unit in a condominium building requires the declarations of the condominium, bylaws, etc., to determine the policyholder's insurable interest in the building. Adjusters may have to determine if the RCBAP paid for any damages. NFIP will not pay for the same damaged item twice nor pay a claim for a residential unit that exceeds the statutory limits. Adjusters must provide documentation that a condominium association owns the insured building, not a homeowners' association or a building cooperative.
- Insurers may require the policyholder to provide information that documents the extent of the loss and the amount of the claim. Examples include books of accounts, bills,

ADJUSTER TIP:

Examination Under Oath

The insurer can require the policyholder to submit to an examination under oath, not in the presence of another policyholder, when there are questions concerning the claim. An examination under oath is a formal proceeding, conducted in the course of the initial claims investigation, during which the insurer's representative questions a policyholder under oath in the presence of a court reporter.

The insurer should ask the policyholder to present information and documentation necessary to evaluate their claim when requiring an examination under oath. This can include books of accounts, financial records, receipts, property settlement records, invoices, purchase orders, affidavits, and other materials to verify the loss.

- invoices, vouchers, and items showing the actual amounts paid to stores, contractors, or others for repair or replacement of items. This may also include photographs of the flood-damaged property that sufficiently and reasonably document the damage, quality of the item, and describe the damaged property. The policyholder can provide certified copies (a true copy of the primary document) when the originals are lost or destroyed.
- "Costs" means the amount to replace a personal property item with like kind and quality at current pricing, including the price for sales tax plus any applicable shipping and product assembly.
- The amount of loss claimed is the amount of payment the policyholder asks to receive for the damaged and insured property.
- Written plans and specifications for repair of the damaged property include contractor estimates, subcontractor bids, invoices, architectural

JUNE 2023 EDITION ELIGIBILITY – 7

- reports and drawings, engineering reports, etc. This also includes water restoration or structural drying invoices and supporting documentation. NFIP will not accept a non-itemized, lump-sum, or single-line estimate or invoice in support of a claim.
- When a policyholder files a claim under the SFIP, the SFIP will only cover direct physical loss by or from flood on the stated date of loss. Any preexisting flood damage, whether previously insured or covered, is excluded from the claim. See SFIP VII.H.2.e. If the insurer previously paid for an item of property, and that item of property remains unrepaired or unreplaced, the SFIP will not pay for that item again. This is true even when the property is sold to a new owner. When policyholders do not have proof of repairs, adjusters should request other forms of documentation such as:
 - Pre-flood photographs (social media or other family members) to compare old and replaced items.
 - Credit card or bank statements showing dates and dollar amounts of payments to contractors.
 - Itemized statements and paid invoices from contractors.

Eligibility No Benefit to Bailee Dwelling VII.I GP VII.I RCBAP VIII.I

The SFIP does not cover the bailee because bailment changes a legal relationship between two parties in common law, where assets or property are transferred from a bailor to a bailee. In this relationship, the bailor transfers physical possession of a piece of personal property to the bailee for a certain period of time but retains ownership.

Additional Guidance

- A bailee is a person or party to whom goods are delivered for a purpose such as custody or repair without transfer of ownership.
- Bailment is the delivery of personal property by one person (the bailor) to another (the bailee) who holds the property for a certain purpose, such as a service, under an expressed or implied-in-fact contract.
- An example is when a customer (bailor) takes personal clothing to the dry cleaner (bailee). A bailment exists when the bailee has the clothing. The articles of clothing in the possession of the bailee are bailee goods and are not insured.
- Consignment is a written agreement where a consignor provides owned personal property to a consignee for sale and gives the consignee a percentage of the sale price when sold. The SFIP does not cover property on consignment.

Eligibility Post-Wildfire Exception

In general, new policies for flood insurance become effective following a 30-day waiting period; however, the Biggert-Waters Flood Insurance Reform Act of 2012 (BW-12) provided an additional exception to this requirement related to flooding caused by post-wildfire conditions, referred to as the Post-Wildfire Exception. Under the Post-Wildfire Exception, the standard 30-day waiting period does not apply to new policies if:

ELIGIBILITY – 8 JUNE 2023 EDITION

- 1. The insured property is privately-owned (i.e., property not owned by a federal, state, local, territorial, or tribal government);
- 2. Post-wildfire conditions on federal lands caused or worsened the flooding; and
- 3. The policyholder purchased the new, additional, or increased coverage either:
 - a. Before the fire containment date; or
 - b. During the 60-calendar-day period following the fire containment date.

One-Day Waiting Period

For the purposes of the Post-Wildfire Exception, the federal agency responsible for the land on which the post-wildfire conditions existed determines the fire containment date.

- Where a policyholder meets the requirements of the Post-Wildfire
 Exception, the insurer must make the policy effective at 12:01 a.m. (local
 time) on the first calendar day after the application date and presentment
 of payment of premium. Once the policy is made effective, the insurer
 must adjust and pay claims in accordance with the SFIP, including
 provisions governing a flood in progress and requiring that a flood occurs
 after the purchase of the policy.
- Given the eligibility criteria for the Post-Wildfire Exception, the
 policyholder had to already have NFIP coverage in place at least one day
 before the triggering flood loss occurred. Therefore, this exception is
 relevant when a new policy or additional or increased coverage is within
 the standard 30-day waiting period and experiences a loss qualifying it
 for the Post-Wildfire Exception.
- The insurer cannot endorse the policy to change its effective date, so the insurer must cancel and rewrite the policy.

Assistance with Proper Application

FEMA supports the application of the Post-Wildfire Exception by tracking containment dates for wildfires occurring on federal lands and consulting when necessary with appropriate federal agencies to determine whether post-wildfire conditions caused or exacerbated a flood. Insurers may request assistance with the proper application of the Post-Wildfire Exception by contacting FEMA-FIDClaimsMailbox@fema.dhs.gov.

JUNE 2023 EDITION ELIGIBILITY – 9

Eligibility Repetitive Loss & Severe Repetitive Loss Properties

- Repetitive Loss (RL) property is any insurable building for which two
 or more claims of more than \$1,000 were paid by the National Flood
 Insurance Program (NFIP) within any rolling ten-year period since 1978. A
 RL property may or may not be currently insured by the NFIP.
- **Severe Repetitive Loss** (SRL) properties are defined as any insurable properties that are covered under an NFIP flood insurance policy and:
 - Have incurred flood-related damage for which four or more separate claims payments have been made, with the amount of each claim (including building and contents payments) exceeding \$5,000, and with the cumulative amount of such claims payments exceeding \$20,000; or
 - For which at least two separate claims payments (building payments only) have been made under such coverage, with cumulative amount of such claims exceeding the market value of the building.
 - In both instances, at least two of the claims must be within 10 years of each other, and claims made within 10 days of each other will be counted as one claim.

NFIP Direct, FEMA's direct servicing agent, services all flood insurance policies on SRL properties. When a property is designated as SRL, the writing company must transfer the SRL policy to the Special Direct Facility (SDF), operated by NFIP Direct, at the next renewal. Transferring the policy to the NFIP Direct ensures that FEMA can more closely monitor SRL policies and proactively identify mitigation assistance opportunities to help reduce the property's flood risk.

Questions regarding SRL handling can be directed to the NFIP Direct (1-800-638-6620).

FEMA designates a property as SRL based on the property information on file. The policyholder may request a documentation review by FEMA to correct the property's SRL status if the policyholder believes that the claims history or the market value used to determine loss history is inaccurate. The policyholder may request a review to update the property's SRL status if property mitigation has occurred to reduce future flooding potential. The policy remains with the SDF during the review.

For SRL properties, a SRL surcharge is applied to the premium. If a SRL property has more than two losses dated on or after April 1, 2023, FEMA will compare the premium with the SRL surcharge with the premium based on the losses on or after April 1, 2023, and charge the higher of the two premiums.

To remove the property's SRL designation, the building will need to be brought into compliance with the community's current floodplain management requirements using an available mitigation option (see Appendix F of the NFIP Flood Insurance Manual for more details on SRL):

ICC (see Post-Claim Mitigation Increased Cost of Compliance)

ELIGIBILITY – 10 JUNE 2023 EDITION

- Grants (see Hazard Mitigation Assistance Grants: https://www.fema.gov/grants/mitigation)
 - Hazard Mitigation Grant Program (HMGP)
 - Flood Mitigation Assistance Program (FMA)
 - Pre-Disaster Mitigation Grant Program (PDM)
- Other non-FEMA funding sources.

Eligibility Post-Loss Underwriting

The SFIP provides the right to review information and revise the policy at any time.

Prior to a loss, the policyholder provides information about the property through the application. The application contains information including the property description, information to determine eligibility, the policy form selected, the selected coverage and limits, deductible, and the premium amount. Once a loss occurs, the adjuster may notice discrepancies between what appeared on the application and what they observe at the property.

FOR MORE INFO

See Underwriting Referral on Claims Journey-33 Claims professionals should be aware that it may be necessary to refer underwriting issues that arise during claim handling to their underwriting departments.

JUNE 2023 EDITION ELIGIBILITY – 11







Coverage – Definitions NFIP-specific Terms

Dwelling II.C.4 GP II.C.4 RCBAP B.4

Base Flood

- ✓ A flood having a one percent chance of being equaled or exceeded in any given year.
- * As of October 1, 2021, no longer collected for rating purposes.
- The Base Flood Elevation (BFE) is shown on the FIRM for Zones AE, AH, A1–A30, AR, AR/A, AR/AE, AR/A1–A30, AR/AH, AR/A0, V1–V30, and VE.
- The BFE is still used for the post-FIRM elevated building waivers, elevators, and ICC.

Post-FIRM Building

✓ Refer to the NFIP Community Status Book to determine the community, initial FIRM dates, and program type (regular or emergency) to determine if the insured building meets the definition of a post-FIRM building.

Special Flood Hazard Area

- ✓ All zones listed in the definition are SFHAs.
- The post-FIRM elevated building coverage limitations listed in III.A.8 and III.B.5 apply only to zones A1–A30, AE, AH, AR, AR/A, AR/AE, AR/AH, AR/A1– A30, V1–V30, and VE.
- In addition, certain SFHA zones carry specific requirements before coverage will apply. See III.A.5.b.

Coverage – Definitions **Basements** Dwelling II.C.5 GP II.C.5

RCBAP II.C.5

- ✓ Must be below the ground level on all sides.
- May differ from what policyholders consider as their "basement."

Additional Guidance

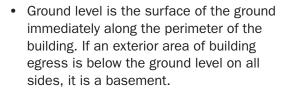
• The SFIP considers a sunken room or sunken portion of a room to be a basement if the floor level is below the ground level on all sides. Further, the entire below-ground-floor-level area, including walls and the ceiling that may extend above grade, is subject to basement coverage limitations.



Sunken living room example

FOR MORE INFO

See guidance on outside professional services at Claims Journey-36.



- The insurer may need to engage a qualified, licensed professional (for example, a surveyor) to measure the floor level in question.
- Sump wells are not basements because they are not a floor level.



▲ Below-grade egress

Coverage – Definitions **Elevated Building** *Dwelling II.C.*16

GP II.C.15

RCBAP II.C.15

If an elevated floor in the building is in part supported by a structural slabon-grade foundation, additional documentation may be necessary to verify the elevated rating for the building.

Additional Guidance

• Lowest Elevated Floor Determination. Full coverage for post-FIRM elevated buildings in an SFHA begins at the lowest elevated floor. This is the lowest floor raised above ground, even if the pilings extend beyond it. For the purposes of coverage, false floors and raised floors that appear to be elevated do not qualify as the lowest elevated floor. A hanging floor would qualify as a lowest elevated floor, for the purposes of full coverage. Full coverage starts at the top of the floor.



▲ Hanging floor



▼ False/raised floor (left); sleeper system installed over concrete (right)

- Waiver of Elevated Building Coverage Limitation. A LOMA or LOMR
 removes the post-FIRM elevated building from the SFHA, and the elevated
 building limitations of the SFIP do not apply to the area beneath the lowest
 elevated floor. The LOMA or LOMR obtained after the loss is effective as of
 the date of the loss.
 - If the lowest adjacent grade (LAG) of the property is below the BFE, this would prevent a LOMA or LOMR from being issued to the property owner, so the property owner will not be able to obtain full coverage for the enclosure.

COVERAGE – 2 JUNE 2023 EDITION

- However, there are buildings where the LAG is below the BFE, but the lowest floor elevation (LFE), the enclosure floor, is at or above the BFE. Such buildings comply with the NFIP floodplain management regulations, in that the lowest floor of the building is elevated to or above the community's BFE. This means the enclosure does not have a higher risk of flooding that elevated building enclosures normally have. In such cases, a claim may qualify for a waiver of the elevated building coverage limitation.
- The waiver applies to buildings located in SFHA zones beginning with the letter A where a BFE is available. Buildings located in SFHAs beginning with the letter V do not qualify for this waiver.

EXAMINER NOTE

Submitting Elevated Building Waiver Requests

The examiner must send the waiver request by email to the NFIP at NFIPUnderwritingMailbox@fema.dhs.gov. The email subject line should include the type of submission (e.g., Waiver for Elevated Building Coverage Limitation). Put the policy number in the body of the email. Encrypt the email before sending.

Documentation to attach to the email must include:

- Complete Underwriting file;
- Documentation used to issue the policy:
- · Current flood zone determination;
- Elevation Certificate and datum conversions, if applicable;
- Color photographs of all sides of the building and photographs showing machinery and equipment and location; and
- A copy of current claim file and any previous claim files if applicable.

The NFIP will send an acknowledgment of receipt of the waiver request to the insurer. If additional information is required, the NFIP will notify the insurer within 10 business days. Otherwise, the NFIP will submit the packaged documents to the FEMA Underwriting Branch for review and determination. If all documentation is submitted properly and in a timely manner, the entire process should not take more than 15 business days.

Coverage A – Building Property Building Property Dwelling III.A.1 GP III.A.1

- ✓ The dwelling must be at the described location.
- In certain circumstances, the dwelling is covered for up to 45 consecutive days at another location (see Property Removed to Safety).

Additional Guidance

• The SFIP at III.C.2.b.(1)-(4) will cover up to \$1,000 for the costs associated with the removal of property when there is a imminent threat of flood. III.A.1 applies to a situation where the dwelling is moved to another location.

 The policyholder must remove the property from the described location and relocate it outside the SFHA. Coverage begins the date the policyholder removes the property from the described location. A deductible is not applied to the costs associated with moving the property to safety.

Coverage A – Building Property Additions and Extensions

Dwelling III.A.2 GP III.A.3 RCBAP III.A.3

- ✓ When assessing whether an addition or extension qualifies for coverage, remember the acronym "REELS"—roof, elevated walkways, exterior rigid walls, load-bearing (solid) interior walls, stairs.
- ✓ The roof, walkway, or stairs must be permanently attached to the two buildings.
- A physical connection alone is not enough; a connection using canvas, tarp, netting, umbrellas, or any sort of portable or temporary installation will not qualify for coverage.











▲ Top row, left to right: roof, elevated walkway, exterior rigid walls

■ Bottom row, left to right: load-bearing (solid) interior walls, stairs

Additional Guidance

- A property owner has the option to separately insure an addition under its own SFIP if the addition, considered by itself, meets the definition of a building at SFIP II.C.6.
- Otherwise, the Dwelling Form covers an addition or extension as part of the building.

COVERAGE – 4 JUNE 2023 EDITION

Coverage A – Building Property **Detached**

Dwelling III.A.3

Garages

- ✓ A detached garage must qualify as a building for coverage. See SFIP II.C.6.
- ✓ A policyholder may separately insure a detached garage.
- ✓ A policyholder may apply up to 10 percent of their dwelling coverage limit to a detached garage.
- ★ The garage may not be used for residential (i.e., dwelling), business, or farming purposes.

Additional Guidance

As a garage, it must have a garage door or an opening large enough to
physically accommodate an automobile at the time of loss and a means
for the automobile to access the interior.





▲ Eligible detached garage

▲ Ineligible detached garage (residential)

- Residential means a person could live in the detached garage overnight or longer. If used entirely, partly, or held as sleeping space, the detached garage is excluded.
- The presence of household property, installed kitchen appliances, HVAC equipment, a sink, bathroom, exercise room, hobby room, or workshop does not automatically disqualify a detached garage from coverage.

Coverage A – Building Property Construction Supplies

Dwelling III.A.4 General Property III.A.5 RCBAP III.A.5

- √ Must be in a fully enclosed building (more restrictive than II.C.6 definition)
- The following items are not building property but may be covered under personal property:
 - Concrete forms,
 - Molds,
 - Cribbing, and
 - Power tools.

These items may be covered under personal property coverage.

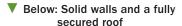
Coverage A – Building Property

Building Under Construction Dwelling III.A.5 GP III.A.6 RCBAP III.A.6

- ✓ A building under construction should follow the same guidance, documentation, and process as all other buildings.
- ✓ If a structure is not yet walled or roofed as described in the definition for building, coverage applies only while work is in progress. If work is halted, coverage applies only for a period of up to 90 continuous days.
- ✓ For a non-elevated building or an elevated building for which the lowest elevated floor is below the BFE in certain zones or below the BFE adjusted to include the effect of a wave action in Zones VE or V1–V30, coverage does not apply until the building is walled and roofed.
- ✓ (Dwelling VI.A.) When a building under construction, alteration, or repair does not have at least two rigid exterior walls and a fully secured roof at the time of loss, the deductible amount will be two times the deductible that would otherwise apply to a completed building.
- ! At the time of loss, a building under construction must have at least two rigid exterior walls and a fully secured roof.
- Framing may not constitute rigid exterior walls or a fully secured roof.



▲ Above: No coverage without solid walls and a fully secured roof





Additional Guidance

- The SFIP only covers buildings in the course of construction affixed to a
 permanent site. For example, NFIP does not cover a building on temporary
 cribbing and not affixed to a permanent site.
- When a building in the course of construction, alteration, or repair does
 not have at least two rigid exterior walls and a fully secured roof at the
 time of loss, it is not eligible for coverage when construction stops for
 more than 90 days. If the lowest floor is below the BFE, the deductible
 amount will be two times the deductible that would otherwise apply to a
 completed building.
- A building under construction that is not walled and roofed is not eligible
 for coverage if construction stops for more than 90 days or the lowest
 floor, including the basement floor, of a non-elevated building or the
 lowest elevated floor of an elevated building is below the BFE. The NFIP
 will not insure materials or supplies intended for use in such construction,
 alteration, or repair unless they are contained within an enclosed building
 on the premises or adjacent to the premises.

COVERAGE – 6 JUNE 2023 EDITION

Coverage A – Building Property Items Only Under Building Coverage

Dwelling III.A.7 GP III.A.4 RCBAP III.A.4 ✓ The SFIP will pay to replace fixtures, machinery and equipment, including its units, which are only insured under Coverage A.

Additional Guidance

- III.A.7.b: The term "blinds" includes vertical and horizontal types. However, drapes and hardware are contents (personal property), whether physically attached to the building or not.
- III.A.7.f: This includes building HVAC system components used for heating, cooling, ventilation, and other central air-handling equipment used for climate control within the building, including permanentlyinstalled equipment for humidification, dehumidification, air-filtering, and ventilation. Heaters that service the building and are permanently installed are covered.
- III.A.7.i: To qualify as a "walk-in," the equipment must be permanently installed or built-in.
- III.A.7.j: Central air conditioning; the same guidance for III.A.7.f applies.
- III.A.7.r: Ranges, cooking stoves, and ovens include cooktops, range hoods, and built-in cooking exhaust apparatuses.
- III.A.7.s: Refrigerators include beverage coolers and other major appliances that refrigerate.

Coverage A – Building Property Coverage Limitations

Dwelling III.A.8 GP III.A.8 RCBAP III.A.8

- ✓ The SFIP only covers items specifically listed under this provision.
- ✓ Basement limitations apply to the complete area defined as basement: floors, walls, and ceilings.
- Post-FIRM elevated building limitations do not apply to SFHA Zones A, AO, A99, AR/AO, V, and VO. Basement limitations apply regardless of zones.

Additional Guidance

- For a post-FIRM elevated building located in Zones A1–A30, AE, AH, AR, AR/A, AR/AH, AR/A1–A30, V1–V30, VE, full coverage begins at the lowest elevated floor. This is the lowest floor raised above ground, even if the pilings extend beyond it.
- Items of property below, at, or level with the lowest elevated floor are subject to the coverage limitation. For example, a cabinet, door, window, or refrigerator that originates below, at, or level with the lowest elevated floor is not insured, even that portion or value at or above the lowest elevated floor.
- However, coverage can be provided for building materials and finishes installed above the lowest elevated floor when the function of the building material or finish is not reduced by cutting or removing the damaged and otherwise excluded building material physically located at or below the line-level equal with the lowest elevated floor, even if the item originates or overlaps the lowest elevated floor level. Examples include exterior siding, wood trim, drywall, paint, or insulation, even if the same item extends below the level of the lowest elevated floor. The building materials and finishes below the line level with the lowest elevated floor are still

Coverage A – Building Property Coverage Limitations

- excluded. This coverage interpretation aligns with the building code for new construction and substantially improved buildings.
- The SFIP does not cover items, interior or exterior, located below the lowest elevated floor of a post-FIRM elevated building in the stated zones.

HVAC Equipment and Heating Machinery. This includes building HVAC system components used for heating, cooling, ventilation, and other central air-handling equipment used for climate control within the building, including permanently installed equipment for humidification, dehumidification, air-filtering, and ventilation. Heaters of any type must be permanently installed in building.

- HVAC Equipment. Coverage A of the SFIP insures damage to HVAC components, including air conditioning compressors located in the open or connected to and servicing the building, when a component or the entire system suffers direct physical loss by or from flood. Note: HVAC units installed on an elevated platform attached to the building are insured.
- Upgrades required due to change in cooling refrigerant or Seasonal Energy Efficiency Ratio (SEER). When a new HVAC component replaces an existing component damaged by flood but is not compatible with the existing undamaged HVAC component, the system may not function properly or at all. The reason may be due to a different type of refrigerant, or a different SEER rating designed for each unit. SEER is the standard used to measure the energy efficiency of building HVAC systems. As with refrigerants, federal regulations require periodic increases in SEER ratings. Federal law requires the phase-out of older refrigerant types starting in 2010.
 - Although not insured by the SFIP, retrofit of the existing undamaged component could solve the issue of component incompatibility. The most common retrofit in an undamaged interior HVAC unit (air-handler) is to replace the evaporator coil (E-coil). With an undamaged exterior HVAC unit, a retrofit may be possible by replacing the compressor. Depending on the system and incompatibility issues, simpler modifications may be available by installing a pressure regulator or replacing the refrigerant with a different, but equally efficient, Environmental Protection Agency (EPA)-accepted variety.
 - In accordance with SFIP V.A.6-7, and because the SFIP only covers direct physical loss by or from flood to insured property, the NFIP insurer cannot pay for the cost to upgrade the HVAC system when the policyholder is forced to do so by law, regulation, or ordinance.
 - Additionally, the Pair and Set provision under the SFIP (Section VII.A. of the Dwelling and General Property Forms and Section VIII.A. of the RCBAP Form) does not provide coverage for the undamaged components, as the provision states it will pay only the fair proportion of the total value of the pair or set that the lost, damaged, or destroyed article bears to the pair or set.
- Heating Machinery. Heating machinery installed in a detached building at the described location is covered property under Coverage A – Building Property, if it services the insured building.

COVERAGE – 8 JUNE 2023 EDITION

Coverage A – Building Property Coverage Limitations

Drywall. The SFIP covers unfinished, unfloated, and not taped drywall installed anywhere in a basement. The SFIP will also cover unfinished, unfloated, and not taped drywall in lieu of paneling or any finished wall or ceiling treatment.

 The SFIP does not cover nonstructural building elements, including non-load bearing floor, wall, or ceiling framing components, such as when installed for the purpose of improving a basement or enclosure area with finished floors, walls, and ceilings.



 Coverage includes exterior entry doors into a basement, including but not limited to overhead or sliding-glass doors. Finishing and trimming the interior side of such doors are not insured.

Electrical Junction and Circuit Breaker Boxes. Electrical junction and circuit breaker boxes include a junction box, which serves as an unfinished basic light fixture. Any alternative power component responsible for power generation or distribution must be permanently installed and hardwired into the building's main electrical system.

Electrical Outlets and Switches. The SFIP does not cover finished lighting. For electrical outlets and switches, coverage is limited to direct components of the building's main electrical service.

Elevators. When an elevator, dumbwaiter, or chairlift is located outside of the building, it must be attached directly to the building or directly to the 16



An insured chair lift attached directly to a building or covered 4x4 16 SF landing.



A non-insured chair lift.

Coverage A – Building Property

Coverage Limitations continued square foot landing area immediately in front of a door into the building. A stairlift must be attached to an exterior staircase used for egress.

- If an elevator, dumbwaiter, or chairlift is not attached directly to the building or directly to the 16 square foot landing area immediately in front of a door into the building, then the elevator or chairlift is not covered.
- The phrase "related equipment" means everything except the cab for an elevator or dumbwaiter, the lift platform for a chairlift, or chair with a stairlift, and the related controls in or attached directly to the cab, lift platform or chair. When installed after September 30, 1987, related equipment is only covered if installed at or above the BFE.

Fuel Tanks includes a connected fuel gauge or fuel filter.

Furnaces and Hot Water Heaters. Equipment used to heat the insured building's water supply must be affixed to or inside a building, provided the equipment services the insured building. Hot water heaters exclusively used to heat non-covered property (e.g., pools) are excluded wherever installed.

Nonflammable Insulation in a Basement. The Dwelling, General Property, and RCBAP forms at III.A.8.a.(10) limit coverage to nonflammable insulation in basements only.



▲ Tankless water heater affixed to a building servicing the insured property.

- Nonflammable insulation in a basement includes nonflammable insulation for walls and ceilings.
- If basement insulation has a foil or paper-facing, this provision only pays to replace the equivalent of nonflammable insulation with no facing (un-faced batt insulation).
- The SFIP will cover insulation installed between joists within the lowest elevated floor of an elevated post-FIRM building.

This provision will provide coverage to:

- Installed protective barriers such as exterior-rated wood, plastics, or fiber-mesh products used to shield floor insulation from the outdoor environment.
- Protective barriers for the purpose to shield floor insulation must be installed above the ground level directly to the building's floor framing (band boards, sills plates, rim or floor joists, beams and girders), although the material may hang below by design.

This provision will not cover:

- Barriers not principally used to protect floor insulation such as vapor barriers covering the ground, or moisture or water barriers covering walls or floors in a basement.
- Plastic vapor barriers or ground covers installed loosely or secured to the ground with landscaping pins are not building property and are not covered

COVERAGE – 10 JUNE 2023 EDITION

Coverage A – Building Property

Coverage Limitations continued under this provision. They may be covered as personal property but are subject to the limitations stated in SFIP III.B.5.

Stairways. The SFIP covers unfinished base support material for staircases and stairways (underneath the finished treads and risers) attached to the building,

not separated from it by elevated walkways, including an exterior staircase into a basement that is part of the building and enclosed by an addition defined under SFIP Section III.A.2. This also includes interior basement or post-FIRM elevated building staircases.

- The SFIP does not cover the cost to treat, paint, or stain the base support material in a basement or below the lowest elevated floor of a post-FIRM elevated building in an SFHA.
- The SFIP does not cover damage to finish materials used for a tread, riser, or stringer if such material is installed onto unfinished base support material for stairways and staircases. If the finish material is the base support material, such as with a floating



Finished stairs are not covered.

staircase or step, the finish material is insured but not the cost to apply a finish coating or paint for stairways and staircases.

- Unfinished base stairs are insured in a basement or below a post-FIRM elevated building; however, improvements to paint or finish treads, risers, and stringers are not.
- Stairs where the finish material is the base material are covered, but paint, stain, and coat are not.
- The SFIP does not cover the basement exterior egress staircase located outside of the perimeter building walls, even if covered by a roof or door. See IV.9.

Required Utility Connections. Examples of required utility connections include an interior air-conditioning unit (III.A.8.a.(1)) that may have a



▲ Exterior egress in a basement is not covered.

condensation pipe and condensate pump to send the condensation to drainage plumbing. Both items would be considered a required utility connection.

Footings, Foundations, Posts, Pilings, Piers, or Other Foundation Walls and Anchorage Systems Required to Support a Building. Includes windows and doors installed in the perimeter foundation walls of an SFIP-defined basement area such as a perimeter wall basement garage door or sliding glass door. Coverage to finish or paint an exterior door or window under this provision is covered on the exterior side only.

Coverage A – Building Property Coverage Limitations continued

- Includes vents installed in and considered part of the insured foundation walls of a post-FIRM elevated building; however, there is no coverage for breakaway walls or vents in breakaway walls.
- Does not include screen or storm doors, or a door covering for enclosing an exterior egress in a basement.
- Does not include doors and windows of any type in an enclosure subject to post-FIRM limitations when located below the lowest elevated floor.
- With an elevated building subject to this provision, a 6-inch or thicker concrete slab with steel reinforcement bar (rebar) which is tied into piers, posts, columns, pilings, or foundation walls is covered under this provision as a structural component that supports the elevated building's foundation. The 6-inch concrete slab here does not make the elevated building non-elevated.

Recognized Foundation Types Have Changed

Previously FEMA recognized nine foundation types under its prior rating methodologies. Under RR2.0 we have simplified rating and there are six foundations type options on the Application and Adjuster Preliminary Form. The foundations are:

- 1. Slab on Grade (Non-Elevated);
- 2. Basement (Non-Elevated);
- 3. Elevated Without Enclosure on Posts Piles or Piers;
- 4. Elevated With Enclosure on Posts Piles or Piers:
- 5. Elevated With Enclosure Not on Post, Piles, Piers, (Solid Foundation Walls); and
- 6. Crawlspace (Elevated or non-Elevated Subgrade Crawlspace).

Cisterns, Water Softeners, and Well Water Pumps.

Cisterns. The SFIP at III.A.8.a.(2) insures cisterns, their components, and the water in them when installed or located within the building, an eligible detached garage, or an enclosed porch, including within an enclosure or basement. The SFIP does not cover these items when installed or located outside



▲ Non-insured cisterns outside (I) and underground (r)

of the areas defined above, including underground.

Water Softeners. The SFIP at III.A.8.a.(14) insures water softeners and the chemicals in them if installed in a building at the described location and connected to and servicing the insured building. The SFIP allows for a faucet

COVERAGE – 12 JUNE 2023 EDITION

Coverage A – Building Property

Coverage Limitations continued that is affixed directly to the plumbing line, as opposed to a faucet that is connected to plumbing lines but mounted onto a sink as a finished fixture.

Well Water Pumps. The SFIP at III.A.8.a.(15) insures well water pumps and related components (including the pressure switch, pressure valve,and gauge) when located inside the insured building, including underneath the insured building, inside an attached utility shed, attached pump house, or an eligible detached garage. This equipment must be installed at or above ground level. The pumps and related components for building water supply or landscaping are eligible property.

- The SFIP does not cover a well water pump or its related components if they are below ground level or installed inside a detached pump house or inside another building or structure that is not insured property.
- The SFIP does not insure pumps or related equipment used for hot tubs, spas, or swimming pools.

Clean-up. Clean-up includes:

- Pumping out trapped floodwater;
- Labor to remove or extract spent cleaning solutions;
- · Treatment for mold and mildew; and
- Structural drying of salvageable interior foundation elements.

The SFIP does not cover clean-up of an item or property located in areas subject to basement and post-FIRM coverage limitations – that is, the property must itself be insured under III.A.8.a. – or for items or loss otherwise excluded under this policy. Clean-up is not the removal of flood-damaged items or debris removal. See III.C.1 for Debris Removal.

Coverage A Countertops

FEMA is aware of unique instances when a countertop can be damaged beyond repair directly by or from the flood. If an adjuster recommends replacement of the countertop, the claim file must include documentation that explains and supports the judgment to replace, rather than remove and reset.

Adjuster Documentation

At the initial loss inspection, the adjuster should examine, photograph, and document the condition of the surface, edge, and underside of the countertop in the Adjuster's Narrative Report. The adjuster should note the number of adjoining seams of the countertop and the material thickness. Typically, the thickness of the granite is in centimeters. The adjuster should also note substrate material covering any cabinet framing located underneath the countertop. This documentation process applies to any countertop, sink, toilet, vanity top, bathtub, shower stall, or other such fixture.

Discussion with Policyholder

The adjuster should discuss removal and re-installation with the policyholder and contractor (if present) at the initial loss inspection. The adjuster should set the expectation that the policyholder and contractor salvage any countertop, sink, toilet, vanity top, bathtub, shower stall, or other similar items for re-

Coverage A Countertops continued

use. The adjuster should inform the policyholder that the policyholder should notify the adjuster immediately if damage occurs during removal and provide photographs when necessary. The policyholder must not discard items damaged during removal.

Determining Unavoidable Damage

Policyholders and contractors repairing or replacing damaged items must use reasonable care when removing undamaged items. When the removal process irreparably damages a previously undamaged item, the removal effort must support a finding that the damage was unavoidable. The SFIP covers direct physical loss by or from a flood. The SFIP will not cover avoidable damage.

Policyholder Documentation

The policyholder can best support a request for payment when unavoidable damage occurs during the removal and replacement process with:

- Clear photographs of the damage at the time of occurrence; and
- A signed detailed statement from the removal or repair contractor. The signed detailed statement must:
 - Explain the action taken to remove the item;
 - State how the damage occurred; and
 - Address salvage.

Completing the Adjustment

Once the policyholder provides the documentation noted above, the adjuster should adjust the claim accordingly. Adjusters should factor in the additional time and labor to safely remove and reset salvageable items. The adjustment should also apply the appropriate credit reflecting any previously estimated allowance to reinstall. If the adjuster recommends no payment, the adjuster should include an explanation in the estimate and narrative report.

Coverage B – Personal Property Personal Property Coverage

Dwelling III.B GP III.B RCBAP III.B

- √ The personal property must be inside any building (as defined at II.C.6)
 at the described location under the Dwelling Form. For the GP/RCBAP,
 personal property must be inside the insured building.
- ✓ Eligible personal property removed to safety at another location to protect it from flood (or imminent damage of flood) is covered for a period of 45 days.
- Post-FIRM elevated building limitations do not apply to SFHA Zones A, AO, A99, AR/AO, V, and VO. Basement limitations apply regardless of zones.

Additional Guidance

- **III.B.4.a:** Coverage A includes permanently installed through-the-wall air conditioning units.
- **III.B.4.d:** includes the dryer exhaust vent kit. However, connectors and plumbing lines for a gas dryer are insured under Coverage A only.
- **III.B.4.f:** applies to food freezers only. FEMA considers an appliance that both refrigerates and freezes as a refrigerator under Coverage A.

COVERAGE – 14 JUNE 2023 EDITION

Coverage B – Personal Property **Personal Property**

> Coverage Dwelling III.B GP III.B RCBAP III.B continued

• III.B.5: The same guidance from III.B.4 applies to the specific items listed here. This provision does not apply to Zones A, AO, A99, AR/AO, V, and VO.

Improvements. Tenant-owned appliances, such as refrigerators, stoves, and ovens, are personal property, not building improvements, and therefore the 10 percent building improvement limitation does not apply to them. Adjusters should obtain evidence of ownership.



 The Dwelling and GP forms define improvements as fixtures, alterations, installations, or additions comprising a part of the insured dwelling or the apartment in which the policyholder resides (see Dwelling Form at II.C.19 and GP Form at II.C.18). However,

the RCBAP defines improvements as fixtures, alterations, installations, or additions comprising a part of the residential condominium building, including improvements in the units, see II.C.18.

- As explained in the SFIP Dwelling Form at III.B.6, if the policyholder is a tenant and has purchased Coverage B – Personal Property (contents coverage), the SFIP will cover such property, including the policyholder's cooking stove or range and refrigerator. The SFIP will also cover improvements made or acquired solely at the policyholder's expense in the dwelling or apartment in which the policyholder resides, but not for more than 10 percent of the limit of liability shown for personal property on the Declarations Page. Use of this insurance is at the policyholder's option but reduces the personal property limit.
- The GP Form at III.B.8-9 specifies coverage conditions for improvements for a tenant or condominium unit owner. Paragraph 8 makes clear that improvements acquired by or made at the expense of the tenant are covered, even if the tenant cannot legally remove them, such as a built-in walk-in freezer. Paragraph 9, which applies to condominium unit owners, provides coverage for improvements but will require documentation from the condominium association (e.g., bylaws, insurance policies, etc.) to avoid duplication of any coverage benefits and establish insurable interest.
- · If a tenant has a contents policy in his or her own name, flood-damaged items that the tenant may claim as improvements under an insured loss will include all items purchased at the tenant's expense for which coverage would be provided under building coverage (Coverage A), and that have not been paid under Coverage A for the same loss event under a policy held in the building owner's name. Note: Insurers may refer to the lease agreement to determine which policy will respond.
- Under the NFIP, the building owner must be named on a flood insurance policy with Coverage A. If the building coverage is purchased by a tenant due to a lease agreement, the tenant may be named as an additional policyholder on the policy. The NFIP does not designate any of the named policyholders as primary or secondary. The rule is intended to ensure that all parties with an insurable interest in the building are named on any

claim settlement proceeds for building damage. Any claim payment would be made to all parties named as policyholders on the policy.

Condominium Units. III.B.7 applies only to a condominium unit owner who purchased Coverage B. Coverage is not provided for loss assessments charged to the unit owner by a condominium association and does not require an assessment to trigger coverage (see III.C.3) and is comparable to the provision that provides coverage to a tenant's betterments and improvements to the building.

Coverage B – Personal Property **Special Limits** *Dwelling III.B.8 GP III.B.6 RCBAP II.B.4*

The adjuster must apply the \$2,500 special limit to the aggregate ACV of all applicable contents described in the Dwelling Form at III.B.8, General Property Form at III.B.8, and the RCBAP at III.B.5, such as jewelry, furs, contents used in business or held as stock. The adjuster should add documentation to support the payment recommended under this provision. The aggregate ACV is subject to the policy deductible, and any excess loss to items subject to the \$2,500 special limits cannot be applied to the contents deductible.

Functional Value. The SFIP does not value an antique based on the rarity of the item, nor does it apply depreciation based solely on age or its physical condition.

• **Example:** A 400-year-old fully restored chair formerly owned by a historical figure is appraised by a certified industry professional at \$25,000. The chair has seen general usage for 3 years after its restoration date. Applying judgment, a new chair with the same or similar functional design, material quality, and craftsmanship is comparably worth \$3,500. Less 10 percent depreciation, the SFIP would pay the functional value of \$3,150.

Coverage C – Other Coverages Debris Dwelling III.C.1 GP III.C.1

RCBAP III C.1

√ The SFIP will pay the expense to remove non-owned debris that is on or in insured property and debris of insured property anywhere.

Additional Guidance

- Insured property means the insured dwelling, an SFIP-eligible detached garage, and insured personal property.
- The SFIP does not pay for removal of:
 - Non-insured debris owned by the policyholder anywhere, such as noninsured damaged property or debris located in the yard, driveway, or on another parcel of land.
 - Non-insured items of property, even if the removal of the item facilitates cleanup of insured building repairs, such as the removal of carpet installed inside a basement, or the



removal of plants, shrubs, or trees along the perimeter of the building to access foundation or siding repairs.

COVERAGE – 16 JUNE 2023 EDITION

Coverage C –Other Coverages Loss Avoidance Dwelling III.C.2 GP III.C.2. RCBAP III.C.2.

- √ Flood loss avoidance is a protective action the policyholder takes to minimize flood damage and loss to their building and personal property before a loss occurs.
- ! Only the items specifically listed in the SFIP are covered.
- No coverage is provided for permanently installed measures to protect property.

Additional Guidance

- The SFIP only covers those items specifically listed. The policyholder must provide receipts for such items.
- FEMA considers water-filled bladders
 a temporary levee for the purposes
 of loss avoidance coverage. The SFIP
 will only reimburse the costs incurred
 for labor and materials for the subject
 event. If previously purchased materials
 used for any purpose are reused for
 the subject event, they are ineligible for
 reimbursement under this provision.



▲ Water-filled bladder

Coverage C –
Other Coverages
Property Moved
to Safety
Dwelling III.C.2.b
GP III.C.2.b

RCBAP III.C.2.b

- ✓ Coverage is for incurred costs with receipts.
- ✗ If multiple perils are involved, the SFIP does not cover moving uninsured property if the damage is not from flood.
- ➤ Property must be moved from the described location, i.e., not to an upstairs location or a garage at the described location.

Additional Guidance

- The SFIP coverage of "reasonable expenses" under this provision is limited to the policyholder's removal, storage, and return of insured building and personal property to the location described on the declarations page. The insurer may reimburse the policyholder for related expenses for the labor of the policyholder and family members at the federal minimum wage and incurred transportation and storage costs. The policyholder must itemize and support these expenses with valid proof of payment. Coverage here is limited only to the length of time that a flood or the imminent danger of flood exists. Payment under this provision does not increase Coverage A Building Property or Coverage B Personal Property limits of liability.
- The SFIP will cover from the peril of flood the property relocated to another location for a period of 45 consecutive days from the date the policyholder began to move the property. If the policyholder does not place the property in a fully enclosed building, the guidance from III.B.3 applies and the SFIP conclusively presumes that property which floats out or away was not reasonably protected from the elements.

Coverage C – Other Coverages Condo Loss Assessments

Dwelling III.C.3

- ✓ You must have Coverage A Building Property for this coverage to attach.
- This coverage does not include any property not insured or invalidate any exclusions.

Additional Guidance

- The SFIP covers a condominium association's loss assessments to an insured property for direct physical damage by flood to the building under Coverage A.
- This does not include property not insured or property excluded by the SFIP.
- This provision does not increase building limits. The SFIP will not pay more
 than once for any building item regardless of the number of policies. The
 total payments for an individual unit from all NFIP policies may not exceed
 \$250,000, the maximum insurance available for a single-family residence.

Coverage – Not Insured Property Not Insured

Dwelling IV GP IV RCBAP IV ! The SFIP restricts coverage for specific buildings and certain personal property.

Additional Guidance

- Buildings and Property Entirely In, On, or Over Water. The SFIP limits coverage for buildings in, on, or over water that were constructed or substantially improved after September 30, 1982. The SFIP allows coverage for a building not entirely over water, for example, when any part of the exterior perimeter wall and foundation of the building is on land or the landward side of mean high tide (mean highwater). See National Tidal Datum for datum on base elevation used as a reference for water heights and depths.
 - When the exterior perimeter walls of the building are completely over water and the support system or foundation underneath the insured building extends onto land, or any mechanism for access into a building (including, but not limited to, stairs, decks, walkways, piers, posts, pilings, docks, or driveways) is extended, even if the mechanism is on or partially on land, the building and the access will not be eligible for coverage.
 - If the exterior perimeter walls of a building are completely over water, but connected to another eligible building by means of an elevated walkway, stairway, roof, or rigid exterior wall, or

▲▼ Ineligible for coverage



there is an appurtenant structure on the same slab, foundation, or other continuous support systems that is on land (such as a shed or garage), III.A.2 does not apply. A connected building or appurtenant

COVERAGE – 18 JUNE 2023 EDITION

Coverage – Not Insured **Property Not Insured** *Dwelling IV*

Dwelling IV GP IV RCBAP IV continued

- structure on land does not extend coverage to the building that has exterior perimeter walls entirely over water.
- Open Structures/Boathouses On or Over Water. The SFIP does not cover boathouses or buildings into which boats can float and personal property located within buildings used solely as boathouses.
 - When a boathouse is also used as a dwelling, the SFIP covers the dwelling portion and its foundation, even when the foundation includes other building elements shared with the boathouse, provided the building is not located entirely in, on, or over water or seaward of mean high tide as set forth in IV.2.



▲ A boathouse over water

- **Recreational Vehicles.** The term manufactured home does not include a recreational vehicle. A recreational vehicle is:
 - 1. Built on a single chassis;
 - 2. 400 square feet or less when measured at the largest horizontal projection;
 - 3. Designed to be self-propelled or permanently towable by a light truck duty truck; and
 - 4. Designed primarily not for use as a permanent dwelling but as a temporary living quarters for recreational, camping, travel, or seasonal use.
- Self-propelled Vehicles. Under both IV.5.a and IV.5.b, the vehicle or machinery must be inside a building (Dwelling) or the insured building (GP/ RCBAP) at the location described on the declarations page for coverage, provided all other policy terms and conditions apply.
 - Under IV.5.b the vehicle or machinery is not covered if it is not designed to assist persons with disabilities or not used by persons with disabilities. As an example, a typical golf cart is not covered under this provision, even if it is used by persons with disabilities, unless designed specifically to assist persons with disabilities.
 - This exclusion does not apply to motorized toys and machinery designed, marketed, or sold for the exclusive use by youth, including children's dirt bikes solely powered by a battery. If a motorized toy or machinery can be



▲ RVs are self-propelled vehicles



▲ A travel trailer is not self-propelled and is towed behind a vehicle. Coverage only attaches when wheels are removed and tied down.

reasonably used by an adult, it is not a youth's toy and is not covered.

JUNE 2023 EDITION COVERAGE – 19

Coverage – Not Insured Property Not Insured Dwelling IV GP IV RCBAP IV continued

- Plants and Living Things. The SFIP does not cover any type of live plant, pets, or live bait located inside or outside of the building. This provision does not apply to artificial plants used as indoor decor.
- **Valuable Papers.** Scrip is a valued paper, such as gift cards, coupons, or any substitute for legal tender.
 - The SFIP does not cover financial loss from damage or destruction of electronic data or the cost of restoring that data.
 - Other valuable papers include stocks, certificates, and bonds.
- Underground Structures and Equipment. Underground structures and equipment include, but are not limited to, wires, conduits, pipes, sewers, tanks, tunnels, sprinkler systems, similar property, and any apparatus connected beneath the surface of the ground. The SFIP provides coverage, if other SFIP requirements are met, for equipment installed and used in the operation of underground structures and equipment installed above ground and within a building, for example, a sprinkler timer.
 - When installed, a sewage grinder pump is an integral part of the building's septic system. The grinder pump pulverizes waste for discharge into the septic drainage field. This item of property is not insured; however, the SFIP covers the sewage grinder pump's alarm service panel, if installed above ground level and affixed to the building or its foundation. The SFIP does not cover the pump's alarm service panel installed to an item of property that is not insured, such as a support post to a deck.
- Walks, Walkways, Decks, Driveways, Patios and Other Surfaces. In general, the SFIP does not cover items outside the perimeter walls of the building. However, the SFIP covers the following:
 - The SFIP pays to repair or replace damage to any existing egress on the sides of a building, including underneath an elevated building, subject to the coverage limitations in III.a.8. For each existing egress, the SFIP covers one 16 SF landing and a single set of stairs and one landing per staircase.
 - The SFIP covers materials of a like kind and quality, such as concrete, wood, or composite wood material. Insured items include any existing hand or support rail, support posts, and hardware, but not cover improvements such as lighting or finishing (paint or preservative stains).



▲ A deck with a single set of stairs providing access to the building through two doors.



▲ A deck with two sets of stairs; only one is covered for egress.

COVERAGE – 20 JUNE 2023 EDITION

Coverage – Not Insured Property Not Insured Dwelling IV GP IV RCBAP IV continued

- The SFIP does not cover the cost to comply with Americans with Disabilities Act of 1990 (ADA) regulations; however, the SFIP will repair or replace an existing flood damaged ramp for egress, as shown at right, in lieu of the 16 SF of landing and stairs.
- Containers. The SFIP does not cover fuel
 tanks, pressure tanks, and well water tanks located outside of the
 insured building or an eligible detached garage. The SFIP does not cover
 containers outside of the building, including shipping containers used for
 storage or residential purposes, unless the container meets the definition
 of a building.
 - The SFIP covers fuel tanks, water tanks, and pressure tanks inside or directly underneath the building, including in a basement or crawlspace, under Coverage A – Building Property, when installed as part of a utility system that services the building.
 - Under Coverage B Personal Property, the SFIP will cover any container inside of a building that is used for household or personal purposes such as oxygen tanks for medical reasons, small fuel tanks for filling lawn equipment, or sealed portable fuel canisters for cooking such as for camping or outdoor grilling. Containers used for the storage of food do not apply to this provision. Containers such as paint cans can be insured but only for the value of what is stored and not for the value of the container.
 - Because containers and tanks are either sealed or made of material meant for contact with liquid, including corrosive liquids, the claim should take into account the proper scope of damage and, first, consider if the item is reusable after rinsing and cleaning.
- **Buildings Below Ground.** A building must have 51 percent or more of its actual cash value above ground level. This calculation relies solely upon the ACV, not on concepts like square footage, volume, or otherwise. Do not include items of property not insured under Coverage A in the building valuation. Claims handling should pay close attention to subterranean or earth dwellings.
- Fences, Retaining Walls, Seawalls, Bulkheads, Wharves, Piers, Bridges, and Docks. Coverage may exist if the item directly supports and is integral to the building's foundation, even if it has a secondary purpose such as a retaining wall. The adjuster should submit a request to the insurer for expert support such as an engineer to inspect the building and provide an evaluation of the structure's foundation, etc., as soon as possible.
- Aircraft or Watercraft. The SFIP covers remote-controlled boats, aircraft, and drones or UAVs (Unmanned Aerial Vehicles) designed and intended for recreational use only, not used to carry people or cargo, or for commercial use. The same policy provisions that apply to other personal property apply to these items.

JUNE 2023 EDITION COVERAGE – 21

Coverage – Not Insured

Property Not Insured

Dwelling IV GP IV RCBAP IV continued

- The SFIP does not cover drones or UAVs registered with the Federal Aviation Administration for purposes other than recreational model aircraft.
- Watercraft includes any vessel that travels on water. Pool toys are not watercraft.
- The phrase "furnishings and equipment" includes parts and other items identified for use with watercraft and aircraft.
- Property Not Eligible for Flood Insurance (CBRA/CBIA). The SFIP
 does not provide flood insurance coverage for a building constructed or
 substantially improved after the U.S. Department of Interior's Fish and
 Wildlife Service (USFWS) designates it as within Coastal Barrier Resources
 System (CBRS) boundaries or as Otherwise Protected Areas (OPAs).
 - Areas designated under the CBRS are typically undeveloped coastal barriers within the boundaries of areas established under federal, state, or local law, or that are held by a qualified organization, primarily for wildlife refuge, sanctuary, recreational, or natural resources conservation purposes.
 - See the USFWS website for more information.

Coverage – Exclusions

Exclusions

Dwelling V GP V RCBAP V * The SFIP does not cover other causes of loss.

Additional Guidance

Economic Loss. The SFIP does not cover the costs to pack, move, or store personal property from the insured building or return it to the building when an owner repairs the building or cannot occupy it. The SFIP does not cover replacing non-flood damaged property required to comply with government codes, ordinances, or regulations. For example, the SFIP does not cover the cost of replacing an undamaged interior HVAC unit to match a replaced exterior HVAC unit because of a change in size, SEER-rating, refrigerant, or any other reason even if local, state, or federal code required the upgrade.

FOR MORE INFO

See Flood in Progress on Claims Journey-21 **Flood-in-progress.** The SFIP will not pay for damage caused by a flood that was a continuation of a flood that existed (1) prior to coverage becoming effective; or (2) on or before the day the application and payment for coverage were submitted to the insurer.

Earth Movement. The SFIP is a single-peril policy that only pays for covered damage due to direct physical loss by or from flood (II.C.14). The SFIP does not cover damage resulting from an intervening cause of loss, even if the resulting cause is due to flooding. The SFIP does not cover damage that results when saturated soils cause the soil below ground level to sink, expand, compact, destabilize, or otherwise lose its load-bearing capacity, such as from voids or rotten organic matter when the soil dries. The SFIP does not cover earth movement; each form of earth movement is an intervening cause of loss and a separate peril.

• The SFIP's exclusion for other perils, such as fire, exemplifies the exclusion of earth movement as a cause of loss. When a flood causes a

COVERAGE – 22 JUNE 2023 EDITION





▲ A structure experiences sudden erosion during Yellowstone flooding in 2022.

fire, which damages the building during inundation or after floodwaters recede, the SFIP does not cover the resulting fire and smoke damage to the building even if flood directly caused the fire.

The SFIP covers damage to a building if the damage results from the
collapse or subsidence of land that is the direct result of sudden erosion
or undermining to the building's support soil underneath or directly
along the perimeter foundation of the building from waves or currents of
floodwater (velocity flow) during a flood from the overflow of inland or tidal
waters or mudflow. This includes damage to the foundation of the building
and any resulting damage to the interior and exterior finishes. The SFIP
does not cover damage caused by gradual erosion.

Within the Policyholder's Control. When the policyholder is prevented access to promptly remove wetted building and personal property items and this delay directly results in water, moisture, mildew or mold damage to the building and personal property items not in physical contact with surface floodwater, this damage could be insured because it is not within the control of the policyholder. As examples:

- Local authorities restrict access to the area, or
- Prolonged inundation of floodwater prevents access to the area.

The claim file must include proper documentation such as photographs, an acceptable explanation provided by the adjuster, or a signed statement from the policyholder or community official that supports the payment for such damages. For instances where the damage is substantially confined to the dwelling or within the policyholder's control, the claim file should include information that documents the policyholder's failure to inspect and maintain their insured property or take reasonable measures to reduce damage when it is feasible to do so.

The SFIP does not cover damage caused by long-term exposure to moisture, water, rot, and insect infestation. This includes damage from the lack of climate control inside the building when the approach to repair does not include the timely repair of the building HVAC system.

The SFIP does not cover pre-existing damage to structural building components, such as damage caused by rot, or for any resulting damage to non-structural finish building material.

JUNE 2023 EDITION COVERAGE – 23

Coverage – Exclusions Exclusions Dwelling V GP V RCBAP V continued Sewer/Drain Backup, Sump Pump Discharge/Overflow, Seepage. The adjuster must document that a flood occurred in the area and that the flood was the proximate cause of the back-up of the sewer or drain, overflow of the sump pump, pump failure, seepage of water, or damage due to the pressure or weight of water (hydrostatic pressure), in the claim file. The insurer must document the claim file to show that a homeowner's policy endorsement or policy rider did not also cover the loss. If the homeowner's policy does provide coverage, the SFIP payment must apply a proportional loss distribution as stated under VII.B. (Other Insurance).

For coverage under this provision, the condition of flood may be within the proximate area.

Pressure or Weight of Water. Example: A horizontal crack in a basement foundation block wall may result from hydrostatic pressure during a flood, from non-flood related pressure due to the weight of saturated soil, or from the freeze-thaw cycle.

Power, Heating, or Cooling Failure. The SFIP does not cover damage to insured property when caused by a power surge or power outage that originates from the failure or shutting down of equipment that is not located at the described location, even if the reason is a direct result of a flood. For example, the local utility operator may shut down a section of the electrical grid to avoid system damage from a flood. When the power returns to the electrical grid, the initial surge of electricity can damage insured property. Under this loss description, the damage is not covered.

The SFIP covers damage to any insured building or personal property item, such as the building's main service, home security system, a plugged-in television, or to the HVAC system, when a flood physically damages related system equipment installed at the described location. For example, if the flood damages power equipment at the described location, creating an electrical short within the power system that results in damage to another item of property that is part of or connected to the power system, the damage to the item is also covered even though it was not physically touched by floodwater. To cover the loss described, the adjuster must document the cause of loss in the claim file to rule out the possibility of a noncovered cause.

Alteration of the Insured Property That Significantly Increases the Risk of Flooding. The SFIP will not cover a flood loss or increased flood damage to insured property that the policyholder purposely or inadvertently causes. For example: a policyholder constructs a flood barrier to prevent floodwater from a river from reaching the building, but the improvement causes runoff to collect behind the barrier and flood the building during heavy rainfall events or causes a prolonged condition of inundation creating additional damage inside the building.

When the investigation of a loss reveals this provision might apply, the adjuster should notify the insurer at once and request immediate guidance.

COVERAGE – 24 JUNE 2023 EDITION

Coverage – General Topics

Identification of Building Equipment, Appliances, Electronics, and Mechanicals FEMA requires the adjuster to include in the claim file identifying information on major and minor building equipment such as furnaces and central air conditioning units, and major appliances such as refrigerators, washers, dryers, televisions, etc. The adjuster must provide available identifying information on all insured flood-damaged items, to include the manufacturer, model number, serial number, capacity, etc. and photographs of any identifying tags or labels. If this information is not accessible or is unavailable, the adjuster should document the items with a detailed description and explanation in the claims file.

Air conditioning condensers and solar panels are insured, even if set apart from the insured building. The SFIP does not cover other equipment, like electrical supply generators, air compressors, and substation transformers



▲ A gas-fired flash water heater affixed to the building's exterior siding, making it part of the building and therefore covered.



▲ A non-insured generator. If hardwired to the building's electrical system and in an attached utility shed, as below, it could be eligible.



owned by the policyholder

that may service the insured building, unless the equipment is hard-wired and in an insured building, as defined in the SFIP II.C.6 or in a building physically attached to the insured structure by means of a qualifying addition or extension (per Dwelling Form at III.A.2, General Property or RCBAP at III.A.3). Generators stored in a building at the described location are personal property. Generators and other such equipment in a basement are not insured.

Discussion **Pollutants**

- ✓ The GP form only covers up to \$10,000 damage caused by pollutants to covered property if the discharge, seepage, migration, release, or escape of the pollutants is caused by or results from flood. Dwelling and RCBAP do not have a sublimit.
- Testing for or monitoring of pollutants is not covered unless required by law. In such instances, a copy of the law (or other

COVERAGE NOTE

General Property

Pollutants are handled differently in the General Property form. For GP, any excess costs from damage related to a pollutant (i.e., above the \$10,000 limit), cannot be applied to the deductible under Coverage A or Coverage B.

JUNE 2023 EDITION COVERAGE – 25

Pollutants continued

appropriate documentation) must be included in the claim file.

Additional Guidance

- Treatment of pollutants differs between the three policy forms.
- The SFIP covers all related tasks to remove a pollutant— containment, removal, and disposal. All charges for labor, materials, and equipment usage should be accounted for in the unit price.
- Prior to including the coverage for pollutant removal on the claims, the
 adjuster should confirm the pollutant exists in the building first, with
 either documentation or photographs. Common pollutants encountered
 are typically in older buildings that have not been renovated, which could
 include lead paint, non-residential pipe insulation, eight-inch vinyl-asbestos
 floor tiles, or cement asbestos-fiber exterior siding. When the adjuster,



ADJUSTER TIP

Pollutants Example

To illustrate this, consider vinyl-asbestos floor tiles ruined by a flood. If these tiles are insured property, the SFIP will replace the tiles as normal. However, because the replacement may require professional services to follow industry protocols to ensure the safety of their workers and proper removal, the required scope to remove may include other tasks.

Therefore, the SFIP will cover reasonable and customary costs to contain the affected area, personal-protection equipment, wipe-cleaning of affected surfaces, and to collect and properly dispose of the pollutant materials as required. If these costs or the scope of work is extensive, the adjuster should obtain supporting documentation, such as an itemized estimate or invoice from a professional service.

If the vinyl-asbestos tiles are not insured property, the SFIP will not cover the tiles and the cost for the removal and disposal of the pollutant.

policyholder, or the contractor cannot confirm the existence of pollutant, the adjuster should inform the policyholder that a test is only covered on the claim if a copy of the law or ordinance which requires the testing is included in the claim file. On larger cleanups, the law or ordinance may require monitoring after cleanup or supervision of the work by licensed state-certified personnel. The adjuster should communicate to the parties involved that such services can be covered on the claim if:

- 1. The measures are required by law or ordinance;
- Proper documentation that requires it is provided;
- 3. A copy of hazmat removal state certification is provided; and
- 4. There is an itemized service invoice.
- The SFIP will not cover costs related to any pollutants in the building if the damage from the pollutant is not caused by flood. This is true even if other parts of the building are damaged by flood. For example, vinyl tile on the first floor of a building is damaged by flood and found to contain

COVERAGE – 26 JUNE 2023 EDITION

- asbestos. Lead is also found in the paint on walls in the second floor, which is not damaged by flood. The SFIP will only cover related costs for the asbestos removal and cleanup in the living room and will not cover costs associated with lead paint on the second floor.
- The cost for removal and disposal of a pollutant is not covered in areas of the building that are subject to SFIP coverage restrictions for basement and areas below the building's lowest elevated floor. The SFIP will only cover pollutants in connection with the items specifically listed in Coverage A or Coverage B that are flood damaged.

Coverage General Topics

Exceptions to Prohibition on Duplicate Policies There are two exceptions that allow duplicate building policies on a single building:

- Residential Condominium Building: The insurer may issue a Dwelling Form
 policy with building coverage to a residential condominium unit owner in a
 residential building. If the building is insured by an RCBAP, the combined
 building coverage between the Dwelling Form policy and the RCBAP cannot
 exceed \$250,000 for the unit. Policyholders may not claim damaged items
 under more than one policy. The NFIP will only pay for damaged items
 under one policy.
- Mixed Use Buildings with Multiple Forms of Ownership: When the policyholders have multiple policies, the policyholder must provide detailed information describing ownership and insurable interest that pertains to each policy. This prevents issues of duplicate coverage or claim payments exceeding the statutory limits.

Excluding residential condominium buildings and mixed-use buildings with multiple forms of ownership, NFIP-insured buildings can have only one policy with building coverage (Coverage A). Section 100228 of the Biggert-Waters Flood Insurance Reform Act of 2012, codified at 42 U.S.C. § 4013(b), clarifies that the total aggregate liability for a non-residential building or noncondominium building designed for five or more families is \$500,000 per structure. The law also reiterates that the maximum coverage available for a residential 1–4 family building or condominium unit is \$250,000 per policy. The SFIP prohibits duplicate building coverage by the same policyholder. This means that the NFIP will only pay for building coverage under one policy, and the owner must be a named policyholder.

The NFIP also will not pay twice for the same insured loss (either Coverage A or Coverage B) when an RCBAP provides coverage for a condominium unit insured under the Dwelling Form.

JUNE 2023 EDITION COVERAGE – 27

Coverage General Topics Continuous Lake Flooding

The only Closed Basin Lake recognized by FEMA at this time is Devils Lake, North Dakota. Subject to all other provisions of the SFIP, if an insured building is subject to continuous lake flooding from Devils Lake, the following requirements must be met to be eligible for coverage under the terms of all SFIP forms:



- The building must be in a participating community eligible for this coverage;
- The subject building must have had NFIP flood insurance coverage continuously beginning on November 30, 1999, and any subsequent owner on or after November 30, 1999, must have an NFIP policy in effect within 60 days of the transfer of title (see: Q.2.g.);
- The policyholder must grant a conservation easement (see: Q.2.b.(2)) and the community must have adopted a permanent land-use ordinance on or before July 15, 2001 (see: Q.2.e.(1), (2), and (3)); and
- FEMA will not recognize any increases in coverage limits with effective dates on or after November 30, 1999 (see: Q.2.g.), except when offered by the insurer as a routine inflation-guard increase and purchased by the policyholder. Insured buildings not eligible for the provisions of Q.2. described above, but damaged by continuous lake flooding, will be eligible for those provisions described at Q.1. of the SFIP, subject to the terms and conditions of the Q.1. and the SFIP. Buildings in eligible communities that are subject to damage from the effects of the Closed Basin Lake, Devils Lake, North Dakota, may file claims if any portion of the insured building, as defined in the SFIP, is at the still-water level derived by official National Weather Service (NWS) still-water levels. See Appendix B in this Manual "Policy Guidance for Closed Basin Lakes."


Coverage **Porches**

Porch design and construction has varied over time. It may be original to the building or an attached addition. A porch can be fully or partially enclosed, screened or open; it can be built on the ground or elevated. An SFIP-covered porch is not a covered deck or a covered patio.

A porch is an addition or extension attached to and in contact with the insured building by one of the five means of connection included in the additional explanation to Coverage A. A porch is considered part of the building and insured under the SFIP, provided it is constructed in a manner that is not subject to SFIP IV.9.

Adjusters should also keep in mind building materials that are used to construct a porch are exterior-rated, which generally resist inundation damage from floodwater. The same is true with common porch furniture. The scope of loss should first consider if cleaning, repairing, or refinishing is the extent of the loss. A scope that considers porch building materials or contents requiring replacement should be documented in the claim file.

COVERAGE – 28 JUNE 2023 EDITION





Scope

Considerations for Different Types of Material Used in Construction Adjusters and examiners should be familiar with what is reasonable and necessary when evaluating different types of building materials.

Countertops. FEMA developed the following guidelines to enhance the adjuster's knowledge of the various types of materials and precautions regarding removal and resetting countertops.

- Post-form, roll-top laminate countertops. These countertops are manufactured prior to installation. The plastic resin laminated surface is sometimes referred to as Formica®. The common identifier for this type is that the laminated surface is molded over and around the front edge and backsplash. The front edge of this type may have a more ornate style than the common bull nose or rounded edge. Removal of single straight length roll-top countertops can be performed without damage; however, if a single section of the countertop has a mitered corner joint creating an "L-shape," the removal process may cause delamination of the top finish surface or separation of the mitered corner joint, exposing the seam and requiring replacement.
- Job-built, laid flat, or self-edge laminate countertops. These countertops are similar in material to the above described "roll-top," but are built at the job site to exact specifications. Its common identifier is that the front edge and sides are always squared. When removal is necessary to facilitate repairs, replacement is often required, as the finished surface may partially delaminate, resulting in damage to the substrate base material or the backsplash. When a job-built laminate



▲ Self-edge laminate countertop

- countertop layout design is curved or L-shaped, the difficulty involved in removing the countertop increases. If unavoidable, and damage occurs during the removal, replacement is required.
- Formed concrete and ceramic tile countertops. These countertops are built on the job site to exact specifications. They are constructed over a wood or rock-board type substrate material that may be screwed, glued, or both to the cabinet framing or both. When removal is possible, handling may cause twisting or bending of the countertop, which will crack mortar or separate the finish material from the substrate. Replacing the top may be necessary.
- Natural or man-made stone materials. These countertops can typically be removed and reinstalled without damage. If the top is joined by two or more individual pieces, a chemical is applied to the seam to dissolve the polymer which bonds the material together prior to removal. If two or more slabs of this type of countertop are installed over a wooden substrate, the likelihood of successful removal decreases. If a backsplash is made of the same material and set over top of the countertop's rear edge, it is also possible to remove it without damage. If the backsplash is a

JUNE 2023 EDITION SCOPE – 1

material such as ceramic tile, its removal is necessary to prevent damage to the countertop and replacement of the backsplash is required. Only supervised labor experienced in handling this material should attempt to remove this type of countertop, as the SFIP does not cover avoidable damage resulting from poor handling.

• Solid-surface (acrylic polymer) countertops. These countertops can typically be removed and reinstalled without damage. If the material cracks or breaks off during removal or handling, the countertop material can be successfully repaired with the application of an epoxy applied to the surface of each crack, creating an invisible or near-invisible bond.

Lath and Plaster. A characteristic of gypsum plaster makes it resilient to water damage even when saturated with water. When developing the estimate, keep in mind that plaster repair usually does not require removing and replacing above the water line, with some exceptions. When unsure of proper scope, be sure to consult an expert or licensed professional as needed.

Scope
Pair and Set
Dwelling VII.A
GP VII.A
RCBAP VIII.A

- √ If it is not possible to replace an item as a single item, then the SFIP may
 pay for the pair or the set (e.g., a pair of shoes) when no functional value
 remains for the undamaged item.
- * A building system (e.g., indoor HVAC and exterior HVAC units) is not a set.
- The ability to classify items of property as a system or a set does not answer the question of whether pair or set applies.

Additional Guidance

Adjusters and examiners should be familiar with what is reasonable and necessary when evaluating different types of building materials.

- The SFIP will not pay to match undamaged property except as provided in pair and set.
- Examples of when to apply the pair and set clause:
 - A flood ruins a single (left) shoe, and the other (right) shoe is undamaged. The SFIP allows for a new pair of shoes.
 - A flood ruins the base cabinet of a china cabinet, leaving the base top undamaged.
 - Only one section of a sectional sofa is damaged.
- Examples of when not to apply pair and set:
 - Where the exclusion for ordinance or law at V.A.6 applies, e.g., an exterior HVAC unit is ruined by flood, and the interior HVAC unit is undamaged.
 - To replace undamaged upper cabinets to match damaged lower cabinets.
 - When the policyholder can replace one or more items of a pair and set with like kind and quality, making the other undamaged items of the pair and set usable. The SFIP will only cover the reasonable cost to repair or replace the ruined item with like kind and quality.

SCOPE – 2 JUNE 2023 EDITION





Valuation – Price Appraisal

The SFIP provides both the policyholder and the insurer with the option to demand appraisal. Claims professionals should only use appraisal to resolve disputes involving the amount to pay for flood damages. The Appraisal Clause cannot be used to determine the scope, coverage, or causation of damage. FEMA encourages the policyholder and the insurer to exhaust all other avenues available to determine the fair price of the agreed loss before invoking appraisal. For example, prior to appraisal, the policyholder should provide the insurer with contractors' estimates, receipts, invoices, photographs, and any other relevant documentation or a written explanation to support their claim.

However, when a pricing dispute remains, the SFIP allows appraisal under the following conditions:

- The policyholder and the insurer must agree on the scope of loss (i.e., covered damage). There must be an agreed list of insured items damaged by flood. Appraisal is not available if the policyholder and insurer cannot agree on the scope of loss.
- Policyholders and insurers cannot use appraisal if the policyholder submits an appeal to FEMA or initiates litigation. Appraisal must result in a complete resolution of the entire claim.
- The policyholder must submit a timely and completed proof of loss with supporting documentation for the items subject to appraisal. If the policyholder submitted a signed and sworn proof of loss and the insurer paid the amount in full, there is no dispute regarding pricing and no need for appraisal.
- A condition precedent to appraisal is a proof of loss, signed by the
 policyholder, that includes adequate documentation to justify the
 increased unit costs and pricing. An estimate not supported by any other
 information (e.g., from a public adjuster or contractor) is not adequate.
 Absent this information, appraisal is not proper. Appraisal is only available
 for differences with unit pricing, meaning the scope of damage is agreed
 upon. Price differences related to different approaches to repair the
 agreed-to damage may arise in appraisal.
- If the policyholder invokes appraisal and then attempts to resolve issues
 regarding eligibility, coverage, or scoping of loss, the policyholder did
 not properly invoke appraisal, rendering the appraisal process, including
 any award, invalid. If the WYO inappropriately issues payment to the
 policyholder or if the WYO inappropriately used the Appraisal Clause, the
 WYO is responsible to FEMA for any erroneous payments, including fees.

Appraisers must be competent and impartial. Appraisers and umpires cannot profit from a higher claim payment made to a policyholder. If the policyholder hires a public adjuster or attorney and the basis of their fee is securing a higher claims payment for the policyholder, no one employed, affiliated with, or related to the public adjuster or attorney can serve as the appraiser or the umpire. The same rule applies to the insurer. In order to avoid a conflict of interest, no one employed, affiliated with, or related to the adjuster or owner of the adjusting company who receives a fee based upon the policyholder receiving a higher payment can serve as an appraiser or umpire.

JUNE 2023 EDITION VALUATION – 1

Valuation – Settlement

Principal Residence

Dwelling II.C.25

- √ The NFIP uses the term "principal residence" to determine eligibility for replacement cost loss settlement.
- * "Principal residence" is not the same as "primary residence." Primary residence is used to determine whether the policyholder pays a \$25 or a \$250 surcharge pursuant to the Homeowner Flood Insurance Affordability Act of 2014.

Valuation – Settlement

Deductibles

Dwelling II.C.12, VI GP II.C.12, VI RCBAP II.C.12, VI

- ✓ The SFIP will only pay that portion of the loss that exceeds the
 applicable deductibles.
- To reduce the personal property deductible, the SFIP does not apply the excess loss to items subject to Special Limits and to the \$10,000 pollution limit in the GP.

Additional Guidance

- For building (residence and a detached garage) and personal property losses, the insurer should take the deductible from the gross loss before applying policy limits. For example, if the insured loss is \$110,000, the policy limit is \$100,000, and the deductible is \$5,000, the insurer should apply the deductible to the \$110,000 loss, which leaves \$105,000, meaning the insurer should pay the \$100,000 policy limit.
- The SFIP applies a separate deductible to both building and personal property losses.
- When a building under construction, alteration, or repair does not have at least two rigid exterior walls and a fully secured roof at the time of loss, the deductible amount will be two times the deductible that would otherwise apply to a completed building.



FOR MORE INFO

See Deductibles in Section 3: How to Write of the NFIP Flood Insurance Manual at 3.II.D.3

VALUATION – 2 JUNE 2023 EDITION

Valuation – Settlement

Other Insurance

Dwelling VII.B General Property VII.B RCBAP VIII.B. √ Other insurance includes primary flood coverage provided by a private insurer or any other insurance that duplicates SFIP coverage.

Additional Guidance

- Note: The insurer must apply this provision on the claim when the state
 insurance code includes an efficient proximate cause doctrine. For
 example, a fire insurance policy will cover what the SFIP defines is direct
 physical loss by or from flood, including mudflow, when fire is the efficient
 proximate cause of the flood or mudflow, even though flood and mudflow
 are excluded perils in the fire policy.
- Personal lines and commercial policies may have endorsements for sewer and sump or drain backup. Considerations include:
 - 1. The other insurance clause of the other policy would determine whether it is excess coverage.
 - 2. If the other policy is silent, proportion the claim.
 - 3. If the endorsement excludes the peril of flood, the SFIP is primary for the direct physical damage by or from flood.
- Use the following formula to determine the NFIP's share of the loss:
 NFIP share = (SFIP policy limit ÷ total insurance) × (loss other insurance deductible)
- Use the following formula to determine the NFIP payment: NFIP payment =
 NFIP share + other insurance deductible SFIP deductible

| Insurance | Coverage | Deductible | |
|---------------|-----------|------------|--|
| NFIP | \$250,000 | \$5,000 | |
| O ther | \$500,000 | \$15,000 | |
| TOTAL | \$750,000 | | |

Example: Below is an example of how to apply the formulas to compute the insurer's shares and NFIP payment for a \$480,000 loss.

- NFIP share: $(\$250,000 \div \$750,000) \times (\$480,000 \$15,000) = \$155,000.00$
- NFIP payment: \$155,000.00 + \$15,000 \$5,000 = \$165,000.00

Important: Use the order of operations as shown, starting within the innermost parentheses, for accurate calculation.

JUNE 2023 EDITION VALUATION – 3

Valuation -Settlement

Amendments/ Waivers/ **Assignment**

> Dwelling VII.C GP VII.C RCBAP VIII.C

* The SFIP does not allow policyholders to assign a claim.

Additional Guidance

• In very limited circumstances, a policyholder may assign an ICC claim, but only when it can be transferred in conjunction with an eligible FEMA project, such as a Hazard Mitigation Grant Program (HMGP) grant. Typically, the policyholder assigns the claim to a community, which then uses the payment for the community's required financial contribution to the project. The policyholder may only assign the part of the ICC benefit used to meet the project requirements.

Valuation -Settlement

Loss Payment

Dwelling VII.J **GP VII.J** RCBAP VIII.J

- ✓ Adjusters and examiners should work with a policyholder to understand the loss, prepare the estimate, and reach an agreed value for the loss.
- ✓ The insurer should promptly process all claims and payment requests.
- I The insurer should communicate to policyholders any unforeseen delays in the claim examination process and advance undisputed claimed amounts at the earliest opportunity.
- * The phrase "reject your proof of loss" may be insufficient to communicate to the policyholder that the insurer has denied their CUSTOMER EXPERIENCE claim in whole or in part. Accordingly, insurers should

Additional Guidance

The insurer's obligation and timeframe to pay begins when:

all or part of a claim.

 The policyholder meets the requirements in Paragraph J;

not use this language to deny

- The policyholder submits a POL satisfying NFIP requirements; or
- · The signed and sworn to adjuster's report is received; and
 - The insurer and the policyholder agree on the payment amount; or
 - There is an entry of final judgment or an appraisal award by a court of competent jurisdiction.

Payment and Paying the Undisputed Loss

If the insurer receives a POL that is not fully supported or agreed to, the insurer should work to pay the undisputed claim and issue a partial POL rejection letter. Remember, the lien holder is not required on Coverage B (Personal Property) payments unless there is a loan specific to the coverage. SBA loans can apply to personal property, Coverage C (Other Coverages), or Coverage D (Increased Cost of Compliance).

In instances where a POL is not timely, FEMA will only consider a request directly from the insurer to waive the time limit associated with the POL and does not extend to any issue relating to coverage, scope, or price.

When the insurer cannot pay a completed POL, the examiner and the adjuster should promptly communicate the necessary adjustments or documentation required to the policyholder. Insurers should work with

VALUATION - 4 JUNE 2023 EDITION

Valuation – Settlement

Loss Payment

Dwelling VII.J GP VII.J RCBAP VIII.J continued

- policyholders to settle the loss without resorting to a denial of the claim by the insurer.
- when the insurer issues a written denial, the policyholder has certain rights, which include filing an appeal directly to FEMA, filing suit against the insurer, or submitting an amended proof of loss with the documentation to support the requested loss and payment amount.
- The one-year statute of limitations for filing suit begins when the insurer issues the first denial letter (42 U.S.C. § 4072; 44 C.F.R. § 62.22(a)). Submitting subsequent additional or amended proofs of loss does not reset the one-year statute of limitations.

CUSTOMER EXPERIENCE

Withdrawal and Denial Letters

Withdrawal Letters

The examiner will issue a letter of withdrawal confirming the policyholder's voluntary withdrawal of the claim prior to or after inspection. A policyholder's withdrawal is not a denial and does not trigger the one-year limit to file suit or the 60-day timeframe to file an appeal; however, if an inspection occurred, the letter should reflect the findings of the adjuster and address any applicable exclusions.

Denial Letters

Send letters to policyholders so that they are aware of the disposition of the claim and provide copies of estimates and inventories to support the claim payment and settlement.

Adjusters and examiners must assist policyholders in identifying all opportunities for payment. This helps the policyholder recover, ensures customer satisfaction, and prevents unnecessary appeals and lawsuits.

Valuation – Settlement

Loss Settlement

- ✓ Types of loss settlement—replacement cost, special loss, actual cash value, proportional loss.
- Most loss settlement approaches include an eligibility threshold.

Additional Guidance

- Replacement Cost Loss Settlement (Dwelling, RCBAP). The insurer does not have to withhold the recoverable depreciation until the owner makes the building repairs as required in VII.R.2.b. and c. when the structure is eligible for replacement cost loss settlement.
- **Special Loss Settlement.** Please see the discussion of Manufactured Homes in section 4 (Special Handling for Adjusters & Examiners).
- Actual Cash Value Loss Settlement (Dwelling, GP). An actual cash value loss settlement is the cost to repair or replace, less depreciation and deductible.
 - Appliances include refrigerators, stoves, ovens, ranges, trash compactors, and garbage disposals.

JUNE 2023 EDITION VALUATION – 5

Valuation – Settlement Loss Settlement continued

- Proportional Loss (Dwelling Only). When the dwelling is a single-family building and the policyholder's principal residence, but the insurance carried does not meet the criteria for the replacement cost loss settlement (80 percent of the dwelling's full replacement cost or maximum policy limits), proportional loss settlement can be more advantageous than the actual cash value settlement. If proportional settlement benefits the policyholder, use the following formulas to calculate a proportional loss settlement:
 - **RCV to pay** = (Insurance carried ÷ insurance required) × RCV loss
 - **Proportional loss payable** = RCV to pay deductible
- Proportional loss payments should not be:
 - Less than the ACV payable loss, because you would then settle at ACV;
 - More than the RCV payable loss;
 - More than the policy building limit; or
 - More than the maximum statutory amount available for the coverage.

Below is an example of how to calculate a proportional loss settlement.

| Item | Building RCV | Insurance Required (80%) RCV | Insurance Carried | Deductible | RCV Loss |
|------|-----------------|------------------------------------|----------------------|------------|----------|
| | | | | | |

 $($92,000 \div $108,000) \times $50,500 = $43,018.52 - $2,000 = $41,018.52$

Important: Use the order of operations as shown, starting within the innermost parentheses, for accurate calculation.

To illustrate how this works: if the ACV in the above example was \$50,000, pay ACV (ACV > proportional loss). But if the ACV is \$35,000, pay proportional loss (proportional loss > ACV).

• Amount of Insurance Required. The RCV and the amount of insurance required to qualify for replacement cost loss settlement are two separate amounts. The RCV of the building is pertinent to the adjuster completing the Adjuster's Preliminary Damage Assessment form or determining a potential total loss. Adjusters use adjustment valuation software to generate RCV, which typically includes the value to excavate and install foundation components that are below the ground level of a building with no basement, underneath the floor of a building with a basement, and the cost to install underground utility connections. The adjuster should not include the value of the items listed when determining the amount of insurance required. If the loss meets all the criteria for replacement cost loss settlement except for the required amount of insurance, the adjuster and examiner must adjust the RCV to exclude the value of the items listed before adjusting the loss settlement at Actual Cash Value.

VALUATION – 6 JUNE 2023 EDITION

Valuation – Settlement Coinsurance RCBAP VII

- ✓ Because some unit owners may have purchased coverage under the Dwelling Form, the adjuster should show how the coinsurance provision applied on a unit-by-unit basis and on common property under the RCBAP claim.
- Do not use the formula on the RCBAP form to determine the coinsurance amount; use the formula below.

Additional Guidance

- **Replacement Cost Coverage Loss** (RCCL) is the replacement cost value of the loss minus non-recoverable depreciation.
- **Coinsurance calculations.** To determine whether coinsurance applies, follow these steps:
 - First, determine if the buildings properly insured. The buildings must be insured to at least:
 - 1. 80 percent of the replacement cost; or
 - 2. The maximum coverage available under the building under the Act, whichever is less.
 - Second, compare the Coverage A amount to the required amount.
 If the Coverage A amount is greater, then the loss is not subject to coinsurance. If the Coverage A amount is lower, the loss is subject to coinsurance.
 - Third, determine the loss payment amount. Use the order of operations as shown, starting within the innermost parentheses, for accurate calculation:

(Coverage A ÷ Required amount) × Replacement Cost Coverage Loss = Insurer's Share (covered proportion)

The policyholder's share, or coinsurance, is the Replacement Cost Coverage Loss less the insurer's share (as shown here):

RCCL – Insurer's Share = Policyholder's Share (coinsurance)

- Below is an example of inadequate insurance:
 - A building has 10 units and a building RCV of \$2,499,872.60. The building has \$1,800,000 in Coverage A, with a deductible of \$5,000, and has an RCCL of \$46,132.16.
 - The applicable amounts of insurance are \$1,999,898.08 (80 percent of building RCV) and \$2,500,000 (maximum amount available, i.e., 10 units \times \$250,000).
 - The required amount is the lesser of the two, or \$1,999,898.08.
 - Because the Coverage A amount is \$1,800,000 is lower than the required amount, the loss is subject to coinsurance.
 - The insurer's share is $(\$1,800,000 \times \$1,999,898.08) \times \$46,132.16$, which equals \$41,521.06.
 - The policyholder's share is 46,132.16 41,521.06 = 4,611.10.
 - Less the \$5.000 deductible, the net claim is \$36.521.06

JUNE 2023 EDITION VALUATION – 7

Valuation Condominium Claims Handling

Section 1312 of the National Flood Insurance Act (42 U.S.C. § 4019) prohibits the NFIP insurer from denying a payment requested by the condominium unit owner who has building coverage under the Dwelling Form when insured damages under the Dwelling Form are not payable under the association's RCBAP due to policy limits or the application of coinsurance. In general, the law permits the unit owner's building coverage under the Dwelling Form to act as excess flood insurance coverage after the RCBAP addresses the building loss and the condominium association's claim is settled.

In a situation where the coinsurance provision of the RCBAP applies, the Dwelling Form may respond as if the RCBAP coverage is exhausted. In all other cases, the RCBAP will continue to be primary, and the Dwelling Form will act as an excess flood insurance policy.

The limits of coverage established under 42 U.S.C. § 4013 continue to apply, and the SFIP does not allow more than one payment for the same damaged item. Accordingly, the combined building coverage of the RCBAP and the Dwelling Forms for units within the building insured by the RCBAP cannot exceed \$250,000 times the number of units, nor can the payment for any one unit exceed \$250,000 respectively.

VALUATION – 8 JUNE 2023 EDITION



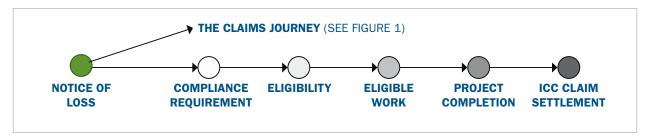


Increased Cost of Compliance (ICC) may provide up to \$30,000 toward the cost of bringing a flood-damaged structure into compliance with minimum NFIP floodplain management regulation, state floodplain management laws, or community floodplain management ordinances governing repair or reconstruction following a flood.

ICC Overview

Coverage D of the Standard Flood Insurance Policy (SFIP) provides eligible policyholders with an insurance benefit they may use to mitigate future flood risks. ICC is not a separate claim from the underlying flood claim but requires ICC eligibility requirements be met with its own steps and considerations.

FIGURE 4: ICC JOURNEY



- Notice of Loss. As with the claims journey, a flood loss must occur for ICC coverage to apply.
- O Compliance Requirement. The state or community must require the compliance activity before the policyholder begins work.
- O *Eligibility.* ICC eligibility conditions must be met for Coverage D to apply.
- O Eligible Work. ICC will pay for floodproofing, relocation, elevation, demolition, or a combination of these activities. Other activities, even if they reduce flood risk, are not eligible for ICC.
- Project Completion. FEMA authorizes payment of up to 50% of ICC coverage in advance to undertake the eligible activity.
- ICC Claim Settlement. Addresses how to perfect the Coverage D claim and special grant-related community assignments.

Eligible Work

Floodproofing primarily applies to nonresidential buildings, with only limited exceptions for residential buildings.

Relocation involves moving the entire building to another location of the same lot or to another lot, usually outside the floodplain.

Elevation is the most common means of reducing a building's flood risk. The process consists of raising the building to or above the BFE.

Demolition may be necessary in cases where damage is too severe to warrant elevation, floodproofing, or relocation, or where the building is in such poor condition that it is not worth the investment to undertake any combination of the above activities.

JUNE 2023 EDITION ICC - 1 While illustrated on parallel tracks above, claims professionals should note that the ICC process may trail the claims journey by weeks, months, or years. Since many mitigation projects can take many months to several years to complete, FEMA allows policyholders up to six years from the date of loss of the underlying flood claim to complete eligible ICC activities.

When the adjuster arrives to conduct the initial inspection, they should provide the policyholder with the ICC brochure and be prepared to answer questions.

Interplay Between Coverage A & ICC

Federal law limits the amount the NFIP can pay to any one building. Accordingly, while there is a \$30,000 limit for ICC, and ICC is an

additional amount of insurance above the Coverage A (Building) limit, the combined Coverage A and Coverage D payment cannot result in a payment beyond the current Program maximums:

- \$250,000 for dwelling;
- \$500,000 for commercial; or
- \$250,000 × the number of units under the RCBAP.

CUSTOMER EXPERIENCE

Coverage D & the Mortgage Clause

Please note that Coverage D payments **are not** subject to the Mortgage Clause.

ICC is not available for contents-only policies, condominium unit policies, Group Flood Insurance Policy (GFIP) claims, or appurtenant structures.

Example ICC Scenarios NFIP Max-\$250K Policyholder has \$200,000 NFIP Max-\$250K Policyholder has \$250,000 of Coverage A under the SFIP of Coverage A under the ICC: \$30K Dwelling Form. SFIP Dwelling Form and is ICC: \$30K paid \$220,000 on Even if the Coverage A limit their claim. Coverage A: is reached, \$30,000 remains **Coverage A:** available for ICC because it is \$250K; \$30,000 remains available \$200K Paid \$220K less than the NFIP maximum for ICC if the policyholder of \$250,000. is eligible. NFIP Max-\$250K Policyholder has \$250,000 NFIP Max-\$250K Policyholder has \$250,000 ICC: \$10K of Coverage A under the SFIP of Coverage A under the Dwelling Form and is paid SFIP Dwelling Form and is \$240,000 on their claim. paid coverage limits on Coverage A: their claim. Coverage A: **Only \$10,000 remains** \$250K; \$250K: available for ICC if the No money remains **Paid \$250K Paid \$240K** policyholder is eligible. available for ICC whether or not the policyholder is eligible.

ICC – 2 JUNE 2023 EDITION

ICC: Notice of Loss

- The date of loss of the ICC claim is the same as the date of loss for the underlying flood claim that triggers the requirement to comply with a community law or ordinance.
- Policyholders have up to six years from the date of the flood loss to complete the eligible mitigation activity.
 - Adjusters should inform the policyholder that initiating a mitigation project before receiving a substantial damage declaration from the community may jeopardize their eligibility to receive an ICC payment.
 - Adjusters and examiners should note any disaster-specific bulletins that may further extend ICC deadlines.
- For buildings in Zones B, C, X, D, unnumbered A and V, and A99, the adjuster must document why a building must undergo mitigation and obtain a written statement from the community to substantiate the ICC claim.

ICC: **Compliance** Requirement

For ICC to apply, the community must first declare in writing that the insured building has been substantially damaged. In other words, the policyholder must be required to comply by law or ordinance.

The community has the sole authority to determine substantial damage, not FEMA nor the insurer. Establishing that substantial damage was caused by flood is ideal but is not a requirement of the local official, as their ordinance requires a multi-peril approach. Substantial damage can be caused from other perils such as wind, earthquake, rain, fire, or other natural or human-induced hazard. At the stated percentage threshold of damage, the requirement to comply with local floodplain management ordinances is triggered (see 44 C.F.R. § 59.1, definition of "substantial damage").

The policyholder must receive a substantial damage declaration letter written by the authorizing official on community letterhead. The letter will inform the policyholder that they are required to comply with state or local floodplain management law or ordinance affecting repair or reconstruction of their building.

To establish substantial damage, the NFIP must consider only direct physical loss by or from flood to the policyholder's insured property. While questioning the community's call is rare, the insurer must question the community's declaration when it is not consistent with the NFIP regulations.


► Land-use management authority: Make sure to determine who has land-use management authority when handling an ICC claim. A community is a governmental body with the statutory authority to enact and enforce zoning, building codes, subdivision, and other land use control measures. The authority of each unit of government varies by state. Eligible communities can include cities, villages, towns, townships, counties, parishes, states, and Native American tribes and Alaskan villages. Accordingly, floodplain management guidelines may be in state law or in a community ordinance. It is always good practice to include both in the claim file if there are questions.

JUNE 2023 EDITION ICC - 3 In order to initiate an ICC claim, the policyholder provides to the insurer a copy of the letter confirming that the building is "substantially or repetitively damaged" ("substantially" and "repetitively" are both defined in the SFIP at Section III.D.3.(1) and (2)). This letter requires the property owner to comply with floodplain management regulations. For the purposes of ICC eligibility, either substantial damage or a repetitive loss provision must be adopted by the community in their floodplain management ordinance and enforced uniformly in the community. Submission of the declaration letter to the insurer serves as the policyholder's official notice of their intent to file for ICC Coverage D benefits and starts the ICC process.

Percentages

As noted above, once a community declares a property substantially damaged by any peril (e.g., flood, wind, fire), the requirement to comply with the floodplain management ordinance triggers compliance. The percentage threshold is typically 50 percent, but the community may establish a lower threshold by law or ordinance.

However, for purposes of ICC coverage, the building must be damaged by flood to the percentage threshold adopted by law or ordinance. The flood damage does not need to be SFIP covered flood damage only but the damage to the insured building must be caused by flood to be considered for the purposes of substantial damage.



Market Value

The community official uses market value (not replacement cost value) when determining substantial damage. If the community official's letter advises of the specific standard to be enforced against the building in an elevation project or other projects, this information can be used instead of obtaining the ordinance copy. The letter must also indicate the market value amount.

Market value can be obtained in the following ways:

- Independent appraisals by professional appraisers.
- If the community prefers, a detailed estimate of the building's ACV as a substitute for market value.
- Qualified estimates based on the sound professional judgment made by the staff of the local building department or local or state tax assessor's office.
- As a screening tool, it is acceptable to use property appraisals used for tax assessment purposes or the value of the building taken from NFIP claims data.
- Property Values used for tax assessments by the tax appraiser to reflect current market conditions.

ICC – 4 JUNE 2023 EDITION

Exceeding Minimum Standards

ICC pays for compliance with the NFIP minimum floodplain management standards found at 44 CFR § 60.3. It will pay for activities that exceed those standards for:

- Repetitive Loss Properties. If a state or community adopts and enforces a cumulative substantial damage provision or repetitive loss provision requiring action by property owners to comply with floodplain management laws or ordinances, this may also qualify a structure for ICC after a flood loss. The community must declare the structure to be substantially damaged or the structure must meet the NFIP's repetitive loss structure definition.
- Certain Elevation Exceptions. For iii.D.3.b.(2) and (3) to apply, the community must first adopt and enforce FEMA provided ABFEs, preliminary or work maps, or best available data and the policyholder must receive notice from the community requiring compliance with the community ordinance. However, the community may enforce elevation requirements in a non-SFHA that must be specified in the ordinance.

There are situations in which the community may have derived its own elevation or flood-proofing requirements which it enforces within a non-SFHA. This would be specified in the community's floodplain ordinance, but the community must be able to show that this requirement and enforcement is based at least in part on guidance from FEMA, and not entirely its own for ICC consideration.

ICC: **Eligibility**

- ✓ ICC is only available when the policyholder insures an eligible building in a Regular Program community under Coverage A.
- Insurers may only open an ICC claim upon receipt of the community's written declaration under Coverage D.

ICC Eligibility: Documents Required



Copy of the community's floodplain management ordinance



Permit copy for floodplain development associated with the compliance measure



Photographs



Elevation Certificate for elevation projects

JUNE 2023 EDITION ICC - 5

Floodplain management ordinance

- Once FEMA provides the flood hazard information upon which floodplain management regulations are based, the community is required to adopt a floodplain management ordinance that meets or exceeds minimum NFIP requirements.
- The overriding purpose of floodplain management regulations is to ensure that participating communities take into account flood hazards, to the extent that they are known, in all official actions relating to land use management.

Permit for floodplain development

- The permit must be dated and valid and must not be expired.
- A permit is required before construction or development begins within any special flood hazard area (SFHA). Permits are required to ensure that proposed development projects meet the requirements of the NFIP and the community's floodplain management ordinance.
- A community must also review all proposed developments to ensure that all necessary permits have been received from those governmental agencies from which approval is required by federal or state law.

Photographs

 Photographs should detail the progress of the compliance measures from start to completion.

Elevation Certificate for elevation projects

- This can be pre- or post-construction.
- The elevation certificate (EC) is an administrative tool of the NFIP which
 is to be used to provide elevation information necessary to ensure
 compliance with community floodplain management ordinances or support
 a request for a Letter of Map Amendment (LOMA) or a Letter of Map
 Revision (LOMR).
 - Letter of Map Amendment. An amendment to the current effective FEMA map, which establishes that a property is not located in an SFHA. A LOMA is issued only by FEMA.
 - Letter of Map Revision. An official amendment to the current effective FEMA map. A LOMR is issued by FEMA and changes flood zones, delineations, and elevations.

Advance or partial ICC payments Requirements for Advance or Partial Payment. The policyholder may request an advance or partial payment from their insurer to help cover the cost of the eligible compliance measures, subject to the insurer's approval once supporting documentation and a signed ICC proof of loss has been sent.

Under the terms of the Policy, ICC benefits are not payable until after the eligible work is completed. However, the NFIP encourages mitigation efforts and supports individual and local initiatives to mitigate future risks, and allowing advance payments support that goal. To support and effect mitigation measures to reduce the risk of future loss, FEMA issued a conditional waiver of

ICC – 6 JUNE 2023 EDITION

Advance or Partial ICC payments continued the provision in the SFIP Coverage D, subpart (5)(e), that requires completion of ICC work before payment, and authorizes partial or advance payments up to 50 percent of the available ICC limit. Specifically, insurers may advance up to onehalf of the available mitigation costs under an SFIP to an eligible policyholder if:

- The policyholder signs a written agreement that the funds will be used only for eligible ICC work; and
- The policyholder signs a written agreement that if all or part of the advanced funds are not used within the permitted time limits for completing the eligible work (or any extension of time that may be granted), the policyholder agrees that those amounts not spent on such eligible work will be refunded.

If a policyholder fails to complete the eligible work within the authorized time, the policyholder must return the ICC funds provided. Failure to do so will subject the policyholder to any available administrative, civil, or criminal remedies. Those remedies include, but are not limited to, a determination that an SFIP is void pursuant to its Policy Nullification, Cancellation, and Non-Renewal, Sections (VIII)(A) and (D)(3) or (VIII)(B) and (G)(3), a federal debt collection action, and legal actions under state or federal laws.

If the policyholder does not agree to the above conditions, the terms of the SFIP will apply (for example: no amount of ICC benefits will be paid until after completion of the eligible work).

Note: All other terms and conditions of the SFIP for ICC claims, including the ICC proof of loss requirements, are not affected by the conditional waiver.

Eligible Work

- √ Floodproofing reduces the potential for flood damage by keeping floodwater out of a building, for nonresidential structures and for certain residential structures that satisfy FEMA's standards under 44 C.F.R. 60.6(b) or (c).
- ✓ Elevation raises a building to or above the BFE plus freeboard adopted by a community, adopted Advisory Base Flood Elevations (ABFE), or the best available data provided by FEMA.
- ✓ Demolition when a building is in such poor condition that elevation and relocation are not technically feasible or cost effective.
- ✓ Relocation moves a building outside of the floodplain.
- ICC coverage cannot duplicate allowances considered in the underlying flood claim.
- ICC does not pay for testing, monitoring, clean up, removal, containment, treatment, detoxification, or neutralization of pollutants even if required by community law or ordinance.
- ICC does not provide coverage for deterioration or rot conditions of the building, additional costs associated with structural modifications, upgrades, or any additional increase in square footage of the insured building.
- ICC coverage does not apply to any structure other than the insured building.

JUNE 2023 EDITION ICC - 7

Elevation

The claim file should include the following documentation, associated costs, and eligible expenses:

Planning

- Documentation on the elevation to which the insured building will be permanently raised, including the required Base Flood Elevation (BFE), the adoption of a freeboard requirement above the BFE; and Best Available Data:
- · Permit for floodplain development;
- Drawings of the projected building perimeter footprint, including dimensions of any attached garage and ground-level utility room, if applicable;
- · Pre-mitigation elevation certificate, if needed; and
- Architectural and engineering fees associated with a design for elevating an eligible insured building.

Setup

- Clearing of plants and excavation around the insured building for the setup and installation of lifting equipment and supports;
- Costs to set up equipment;
- · Costs to temporarily support the building (cribbing); and
- Costs associated with disconnecting required utilities (electricity, water, sewer, or gas).

Work

- · Cost to build the new compliant foundation;
- Costs to elevate the insured building to the minimum height requirement (BFE or freeboard);
- Confirmation of the total number of vents and height requirements, if applicable to the elevation project;
- Removal and disposal of the pre-mitigation insured building foundation components, when applicable (see Demolition);
- Costs associated with reconnecting required utilities (electricity, water, sewer, or gas; extensions and modifications);
- Costs associated with reconstruction of egress (steps and railing plus allowances of 16 square feet of landing) front and rear or under the building;
- · Cost of the installation of a platform for an air conditioning unit; and
- Cost to separate an attached garage, if applicable.

Closeout

- Post-mitigation elevation certificate;
- Confirmation of the first-floor living space square footage in comparison to the original flood-damaged building, as the ICC payment will be limited to the costs to mitigate the building as it was at the time of loss, as

ICC – 8 JUNE 2023 EDITION



Elevation continued

there is no coverage for any additional costs associated with structural modification, upgrades, or any additional square footage increase; and

· Before and after photographs of the structure and site.

► Elevation Work that is Ineligible Under ICC:

- Insured buildings already at the minimum required height;
- Elevation of the insured building above the minimum required height;
- Elevation outside the SFHA, except when required according to an existing local community floodplain management ordinance;
- Code upgrades unrelated to floodplain management;
- * Added improvements, remodeling, additions;
- * Any work related to decks, walkways, other surfaces or structures outside the perimeter exterior walls of the insured building;
- Reattachment of garages or grade-level utility closets;
- Repair, removal, reinstallation, or replacement of exterior siding or masonry veneer; and
- * Regrading/reseeding of lawns or replacement of plants.
- * Raising of machinery and equipment only without elevating the building.

Demolition

The claim file should include the following documentation, associated costs, and eligible expenses:

Planning:

Cost of permits.

Work:

- Cost to demolish the insured building or foundation (plus associated cartage and dump fees);
- Costs to demolish items and structures other than the insured building if applicable;
- · Cost to grade and stabilize the building site or fill for basements:
- Cost of clearing the existing building site of any remaining materials of the insured building, such as the foundation;
- Cost to disconnect and cap required utilities (electricity, water, sewer, or gas); and
- Cost to grade and stabilize the site in accordance with state or local regulations.

JUNE 2023 EDITION ICC - 9



Demolition continued

Closeout:

Before and after photographs of the structure and site.

The property may be redeveloped after demolition is complete, subject to all applicable federal, state, and local community laws and regulations.

► Demolition Work that is Ineligible Under ICC:

- Insured buildings already in compliance with the applicable floodplain management law or ordinance;
- Demolition of other surfaces (e.g., sidewalks, driveways, patios, etc.) or structures (e.g., detached garages, carports, sheds, fences, etc.) outside the perimeter exterior walls of the insured building; and
- * Regrading and reseeding of lawns or the replacement of plants.

Relocation

The claim file should include the following documentation, associated costs, and eligible expenses:

Planning:

- Architectural and engineering fees associated with a design for relocating an eligible insured building;
- · Permit for floodplain development; and
- Confirmation of the moving route preparation.

Setup:

- Costs to disconnect electricity, water, sewer; and gas;
- Costs associated with clearing of plants and excavation around the insured building to allow setup, installation of lifting and transportation of equipment and supports;
- Cost to clear the existing building site of any remaining materials of the insured building, such as the foundation; and
- Costs associated with preparation, elevation, and transport of the insured building to the new site.

Work:

- Costs for the building, transport, mileage, and cost;
- Costs associated with installation and anchoring of the building to the new foundation;
- Costs to reconnect electricity, water, sewer, and gas;
- Cost to construct the compliant foundation of the new site;
- Cost to install and anchor the insured building to the foundation at the new site; and
- Cost to connect required utilities at the new site, electricity, water, sewer, or gas.

ICC – 10 JUNE 2023 EDITION

Relocation continued

Closeout:

- Before and after photographs of the structure and site.
- ► Relocation Work that is Ineligible Under ICC:
- Relocation of any structure other than the insured building; and
- Elevating the insured building at the new site located in a non-SFHA.

Floodproofing

Eligible structures for floodproofing include:

 Non-residential buildings in A zones (floodproofing is not allowable in any V zones). The specifications for floodproofing ensure that the building is watertight, its floodproofed walls will not collapse, and the floor at the base of the floodproofed walls will resist flotation during flooding conditions; and



· Residential dwellings with basements, located in zones A1-30, AE, AR, AR Dual, AO, AH, and A with BFEs that are within communities specifically approved and authorized for residential floodproofing by FEMA. For residential buildings, the building must be watertight without the need for human intervention.

The claim file should include the following documentation, associated costs, and eligible expenses:

Planning:

- Architectural and engineering fees associated with a design for floodproofing an eligible insured building; and
- · Cost of permits.

Work:

- Anchoring the building to resist flotation, collapse, and lateral movement;
- Installation of watertight shields for doors and windows;
- Reinforcement of walls to withstand floodwater pressures and impact forces generated by floating debris;
- Membranes and other sealants to reduce seepage of floodwater through walls and wall penetrations;
- Installation of drainage collection systems and sump pumps to control interior water levels, collect seepage, and reduce hydrostatic pressures on the slab and walls: and
- Installation of check valves to prevent backup of floodwater or sewage through utilities.

Closeout:

Completed Floodproofing Certificate;

FOR MORE INFO

See Floodproofing in the How to Write section of the NFIP Flood Insurance Manual at 3.II.C.6

JUNE 2023 EDITION

Floodproofing continued

- Photographs of shields, gates, barriers, or components designed to provide floodproofing protection to the building; and
- Written certification from a licensed professional engineer that all portions
 of the building below the BFE are made watertight or substantially
 impermeable to the passage of water and perform in accordance with Title
 44 Code of Federal Regulations (44 CFR § 60.3(c)(3)).

► Floodproofing Work that is Ineligible Under ICC:

- Code upgrades unrelated to state or local floodplain management ordinance; and
- Measures such as flood walls independent from the building, berms, and levees around buildings are not allowable floodproofing measures.

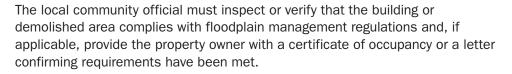
ICC: Project Completion

FOR MORE INFO

See the ICC Policyholder's Processing Checklist

Required ICC Claim File Documents and Requirements. As noted in each of the Eligible Work discussions above, once the work is complete, the policyholder must provide the flood adjuster or insurer with required documentation. This includes:

- All final ICC documents, such as a post-FIRM elevation certificate or a floodproofing certificate;
- A copy of the detailed signed contract from the policyholder's contractor confirming a start and completion date of the mitigation work to be performed, signed by the contractor and policyholder (property owner); and
- Any other supporting documentation confirming completion.



Once work is complete, NFIP insurers are required to review and update the policy rating based on the completed mitigation activity.



Once all required ICC documents are received, including meeting all other eligibility criteria, an insurer sends the policyholder an ICC proof of loss form for final payment that must be signed, dated, and returned to the insurer for processing.

The insurer issues the final ICC payment once all required steps have been completed relating to the eligible compliance measures and the building complies with minimum NFIP standards and the community ordinance.



▲ Project in progress

▼ Completed



ICC: Settlement continued

This process requires that the policyholder work collaboratively with their local officials to ensure that the ICC work is completed in a timely manner, including working with the flood adjuster and claims examiner to ensure timely submission of all required ICC documents.

Assignment of ICC

As a general rule, a policyholder may not assign an ICC claim. However, FEMA authorizes policyholders to assign their ICC claim, when eligible, for inclusion in a FEMA-sponsored flood mitigation grant or other Department of Housing and Urban Development (HUD) grants involving eligible ICC compliance activities.

FOR MORE INFO

See Assignment of Coverage D Increased Cost of Compliance Coverage National Flood Insurance Program for the form.

The policyholder's agreement to transfer their interest is accomplished by submitting the Assignment of Coverage D – Increased Cost of Compliance Coverage Form to the local authorities, state, or community administering the grant. Once the policyholder assigns the ICC claim, the local authorities, state, or community will be responsible for hiring contractors, producing contracts, bids, and providing required claims information and supporting documentation ensuring completion of the eligible mitigation activity. Upon receipt of the completed Assignment of Coverage D Form, the insurer should process the ICC claim in the customary manner up to the available ICC benefit amount.

Therefore, adjusters and insurers must verify and include the required ICC documentation based on the selected mitigation activity as they normally would.

Process to Assign ICC for Grants

- 1. Policyholder consents to the assignment of the ICC claim payment.
- 2. The community official provides the policyholder with an Assignment of Coverage D Form.
- 3. Policyholder signs the form and returns it to the community official.
- 4. The community official sends a copy of the completed form, along with the community's signed declaration of substantial damage, to the NFIP Standard Ops contractor at NFIPClaimsMailbox@fema.dhs.gov (taking appropriate steps to protect any PII). The NFIP maintains a database of all ICC information submitted by the community.
- 5. NFIP sends the documents to the appropriate insurer with instructions.
- 6. The insurer assigns an adjuster, who contacts the policyholder to advise them that they have the claim. The adjuster also contacts the local community official to coordinate and help complete the claim.
- 7. The adjuster receives and reviews the contract for demolition, elevation, relocation, or floodproofing to determine the eligible ICC costs.
- 8. The adjuster has the community official sign the proof of loss once the claim value has been determined.
- 9. The adjuster sends the proof of loss to the insurer for payment.
- 10. The insurer issues the check to the community and advises the NFIP of the amount of the claim payment.

JUNE 2023 EDITION ICC - 13

Assignment of ICC continued

Grants. ICC benefits can be used as the non-federal cost share that is the policyholder's responsibility for SFIP policyholders participating in a mitigation grant.

FEMA offers Hazard Mitigation Assistance (HMA) under four individual grant programs to assist states, U.S. territories, federally recognized tribal governments, and local communities in implementing cost-effective, long-term hazard mitigation measures for eligible compliance activities. All four have different periods of funding availability and eligibility considerations.

- Hazard Mitigation Grant Program provides grants to states and local governments to protect public or private property through various mitigation methods after a major disaster declaration. When a federal disaster declaration is made, new opportunities for mitigation funding may be available.
- Pre-Disaster Mitigation (PDM) Program provides funds to states and local
 communities annually, so they may continue to achieve a higher level
 of risk management capability through the implementation of hazard
 mitigation planning and mitigation projects prior to a disaster event. This
 is a competitive grant program that addresses many different types of
 natural hazards.
- Flood Mitigation Assistance (FMA) Program is competitive and focuses solely on flood mitigation. The FMA program provides funds on an annual basis to states, territories, federally recognized tribes, and local communities for projects that reduce or eliminate the long-term risk of flood damage to buildings insured under the National Flood Insurance Program.
- Building Resilient Infrastructure and Communities (BRIC), implemented in 2020, is a competitive mitigation grant program providing states, local communities, tribes, and territories funding for eligible mitigation activities to strengthen our nation's ability to build a culture of preparedness by reducing disaster losses and protecting life and property from future disaster damage.

Individuals may not apply directly to the state for assistance from any of these programs; however, local governments may sponsor an application on their behalf. FEMA awards mitigation grant funds to the state, which disburses those funds to its communities. States have the primary responsibility for prioritizing, selecting, and administering state and local hazard mitigation projects.

Other Grant Sources. ICC has been expanded to accept ICC assignments from other non-FEMA sponsored state, local, or community grant programs that align with our mission to help people before, during, and after disasters. Nationwide, similar grant-funded housing rehabilitation programs through HUD also cover compliance measures such as elevation or demolition projects within a community and may be used in conjunction with Coverage D, ICC. These initiatives expand FEMA's mitigation investment to help all NFIP policyholders recover more quickly and fully regardless of location.

Cost Share. Also known as the "non-federal share" or "non-federal match," cost share is the portion of the costs of a FEMA mitigation grant that is the policyholder's responsibility not borne by the federal government. The

FOR MORE INFO

See Appendix B: FEMA Policy Guidance for Closed Basin Lakes at page B-2.

ICC – 14 JUNE 2023 EDITION

Assignment of ICC continued

authorizing statute for each HMA program establishes the minimum cost share. The total cost to implement approved mitigation activities is generally funded by a combination of federal and non-federal sources. Both the federal share and the non-federal cost share must be for eligible ICC costs used in direct support of activities that FEMA has approved in the grant award. Contributions of cash, third-party in-kind services, materials, or any combination thereof, may be accepted as part of the non-federal cost share.

To meet cost-sharing requirements, the non-federal contributions must be reasonable, allowable, allocable, and necessary under the grant program and must comply with all federal requirements and regulations.

The terms of the SFIP, Coverage D, control what a policyholder is paid under the policy. The terms of the grant and any non-federal cost-share are separate and distinct from the terms of the SFIP. The recipient (state, territory, or federally recognized tribe) and FEMA's regional HMA program offices will make and verify a determination that an assignment of the ICC claim has not resulted in a duplication of benefits for purposes of the grant including federally backed HUD programs.

Additional **Considerations**

Sale of the Structure. The sale of a building from one individual to another is a contract between those individuals and should not involve the NFIP. The NFIP contract is with the policyholder who owned and insured the building on the date of loss, and it will meet or has met those obligations. If the purchaser must repair the building to meet the community's floodplain management ordinance, the cost of that obligation should be reflected in the purchase price to the new owner.

Converting or Retrofitting a Building. ICC covers a second-story conversion, an alternative mitigation method that successfully converts a non-elevated building to an elevated building by replacing or modifying the walls and repurposing ground-floor living space where physically raising the building is not feasible or cost-effective. When a local community determines a building has been substantially damaged, this method abandons the lower non-elevated firstfloor interior, removes the roof, and retrofits the foundation to support a code compliant second story, sometimes referred to as a second story retrofit.

A policyholder may choose a second-story conversion after considering such factors as the existing building, costs, future use, personal preference, or the need to address other natural hazards. Other specific factors that favor a second story conversion may include:

- Allows a non-elevated building to be successfully converted to an elevated building by replacing or modifying the walls and repurposing ground-floor living space.
- Elevating the existing single-story slab-on-grade foundation is not feasible or cost-effective.
- The required elevation height of a compliant first floor is only a few feet above the ground.

JUNE 2023 EDITION ICC - 15 Eligible mitigation expenses for ICC from a second-story conversion include:

- Pre- and post-mitigation elevation certificates;
- Planning and design fees for second story construction;
- Disconnection and reconnection for required utilities – water supply, sewer, gas, and electricity (but not CATV, internet, phone, or security);
- Demolition of the first story interior:
 - Interior framing on the first-floor level is not compliant and must be removed;
 - Only open space for storage or a garage is permitted;
- Demolition of the first story roof;

eligible under ICC.

- Excavation, footers, piers, posts, columns, pilings, or structural or shear walls as necessary to fully support the second story build;
- Second story floor framing and platform for building the second story;
- Flood vents within the perimeter exterior walls of the first story, if the walls are to remain;
- Raised platform(s) to the compliant elevation only for HVAC units or water heater; and
- Two points of egress front and rear entries or underneath the building: one 16 square foot landing for each egress, along with standard-width steps, hand and support rails, and support posts; quality equivalent to the existing building.

The building must also meet the requirements of floodplain management and the community ordinance and, after reconstruction, meet the SFIP definition of an elevated building. The policyholder is required to submit a certification statement from a registered design professional to certify under seal that the structural design, plans, specifications, and method of construction are in accordance with accepted standards of practice in addition to meeting or exceeding NFIP minimum standards and building codes. If the design calls for

additional elevation above the required BFE, these additional costs are not

Filling a Subgrade Basement. Coverage is available under ICC to fill in a basement and then elevate the existing home to meet the SFIP definition of an elevated building, if this activity is required by the community enforcing their

floodplain management ordinance as it relates to elevation.

Mitigation Measures. Mitigation measures completed prior to the issuance of the substantial damage declaration will not be considered. Substantial damage determinations, for the purposes of ICC claims, cannot be issued after repairs

Important

Because the ground level concrete floor or slab must not bear the load from the second story, the first floor perimeter wall framing must not carry the weight onto the floor or slab. The foundation walls, shear walls, posts, piers, pilings, or columns that elevate the building must have independent footings or other engineered supports that bear the load instead of the concrete floor or slab.

FOR MORE INFO

See FEMA Fact Sheet: Second-Story Conversion

ICC - 16

or mitigation have been completed because it is no longer possible to verify that the building was out of compliance and attribute the cost of repairs directly to flood.

Elevating on Fill. Elevation on Fill is allowed in A and AE zones to comply with NFIP minimum standards; however, some communities prohibit the use of fill in their ordinances. The insurer should review the community ordinance to verify the use of fill. Note: fill dirt alone is not true mitigation without a structure in place.

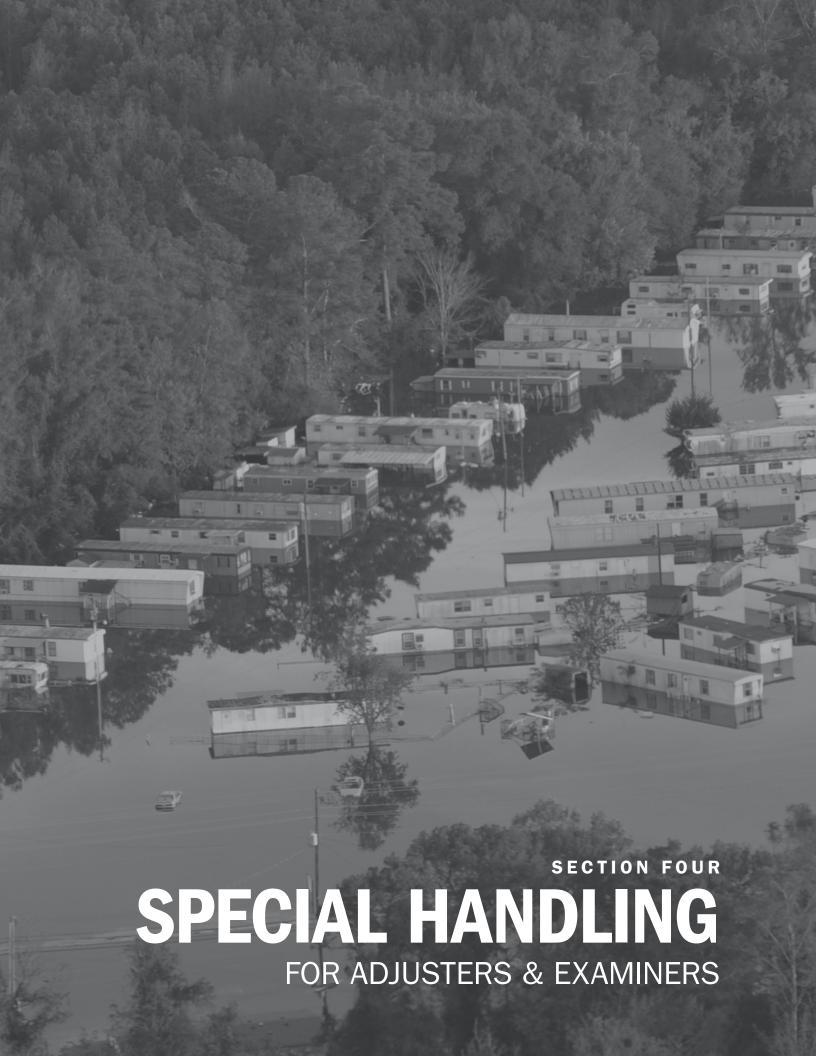
Itemized Contractor Estimates. Lump-sum estimates are not acceptable for ICC purposes. The ICC adjuster is required to write their own estimate to ensure the integrity of the pricing provided by the contractor is correct. The examiner must also review the ICC estimate for validity, which includes identifying allowances related to ICC that are not covered.

Asbestos Abatement. The SFIP excludes the cost associated with enforcement of any ordinance or law that requires any policyholder or others to test for, monitor, clean up, remove, contain, treat, detoxify, neutralize, or in any way respond to or assess the effects of pollutants.

Opening in Foundation Walls and Wall Enclosures. Non-engineered openings are used to meet the NFIP's prescriptive requirement for one square inch of net open area for every square foot of enclosed area. As an alternative, engineered openings that have characteristics that differ from non-engineered openings may be used, provided they are designed and certified by a registered design professional as meeting certain performance characteristics. For more information see NFIP Technical Bulletin 1, Requirements for Flood Openings in Foundation Walls and Walls.

JUNE 2023 EDITION ICC - 17







Group Flood Insurance Policy (GFIP)

A Group Flood Insurance Policy (GFIP) is a policy covering all individuals named by a state as recipients under section 408 of the Robert T. Stafford Disaster Relief and Emergency Assistance Act (P.L. 93-288 § 408, 42 U.S.C. § 5174) (Stafford Act) of an Individuals and Households Program (IHP) award for flood damage as a result of a major disaster declaration by the President. The NFIP Direct issues individual GFIP certificates covering building, contents, or both for up to a three-year policy period.

GFIP Claims Handling

Only the NFIP Direct services GFIPs. Claim handling for the GFIP should mirror the SFIP Dwelling Form with the following exceptions:

- The homeowner certificate holder has the choice of whether to use the funds solely for owned building damages, solely for owned contents damages, or for a combination of owned building and contents damages; however, the total cannot exceed the maximum GFIP limits. A separate \$200 deductible is applied to each coverage.
- The adjuster must verify the certificate holder is the owner of the home to qualify for building coverage.
- For policyholders who are renters, the GFIP only provides coverage for damaged contents that the certificate holder owns.
- There is no underwriting review performed on a new GFIP. A GFIP does not
 include building rating information, and, among other items, the ownership,
 property address, and loss payee may be inaccurate. Before executing
 a proof of loss for the certificate holder's signature, the adjuster should
 ensure the required policy information is accurate.

JUNE 2023 EDITION SPECIAL HANDLING – 1

TABLE 9: GFIP POLICY DETAILS

| SECTION | DETAILS |
|---------------------------------|---|
| GFIP | The GFIP is the SFIP Dwelling Form with the same provisions, restrictions, exclusions, and limitations in coverage, except: FEMA established by regulation separate deductibles of \$200 each to any building or personal property loss. The deductible does not apply to the SFIP Section III.C.2. Loss Avoidance Measures, or Section III.C.3. Condominium Loss Assessments Coverage. |
| Coverage Amount | The amount of coverage is equivalent to the maximum grant amount established under section 408 of the Stafford Act (42 U.S.C. § 5174), which FEMA determines annually. The GFIP certificate holder has the choice of whether to use the funds solely for building damages, solely for personal property damages, or for a combination of building and personal property. |
| Insured Property | The GFIP is the SFIP Dwelling Form as modified by regulation. The GFIP covers a building and personal property owned by a GFIP certificate holder. |
| | There is no ICC coverage under the GFIP. |
| Replacement Cost Coverage | As a result of the Disaster Recovery Reform Act of 2018 (DRRA), section 1212 (Expanded Individuals and Households Assistance), a GFIP certificate holder may qualify for replacement cost coverage if they meet the eligibility requirements in the SFIP, Dwelling Form, VII.R. There are no special terms in the GFIP regarding RCV eligibility. If it is the certificate holder's principal residence and the building is insured up to 80 percent or more of the RCV, they may receive replacement cost coverages as stated in the Dwelling Form; see Section VII. General Conditions, R. Loss Settlement. |
| Term | The term of the GFIP is for 36 months and begins 60 days after the date of the disaster declaration. Coverage for certificate holders begins on the thirtieth day after NFIP Direct receives the required data for individual grantees and their premium payments. The NFIP Direct will send a Certificate of Flood Insurance to each individual under the GFIP. |
| Cancellation | By regulation, FEMA has established that Section VIII. Policy Nullification, Cancellation, and Non-Renewal, C. Cancellation of the Policy by You, does not apply to the GFIP. Accordingly, a GFIP certificate holder cannot cancel their GFIP. However, at any time during the term of the GFIP, a certificate holder may purchase a SFIP and thereby void their GFIP certificate. Upon the purchase of an SFIP, the group flood certificate becomes void. The amount of coverage purchased must be at least the same amount of assistance that was awarded. FEMA will not apply a waiting period to the SFIP provided the certificate holder purchases the SFIP within 30 days of the GFIP's expiration date. |
| Renewal | By regulation, FEMA has established that Section VII. General Conditions, E. Policy Renewal, does not apply to the GFIP. Accordingly, a GFIP certificate holder cannot renew their GFIP. NFIP Direct will send a notice to the GFIP certificate holders approximately 60 days before the end of the 36-month term of the GFIP. FEMA's notice encourages GFIP certificate holders to obtain the flood insurance coverage necessary to maintain future disaster assistance eligibility. |

SPECIAL HANDLING – 2 JUNE 2023 EDITION

Remote Claim Adjusting

While adjusters will inspect most NFIP claims in person, FEMA allows remote adjusting when certain conditions exist. Policyholders may request remote adjusting, but the SFIP gives the insurer the right to inspect the damaged property. See SFIP VII.H.1.a. Therefore, before agreeing to any remote adjusting request, claims professionals should analyze whether the claim is appropriate for remote adjustment.

Certain eligibility conditions exist for remote adjusting:

- Dwelling Form only. Remote adjusting is only appropriate under the Dwelling Form; FEMA does not permit remote adjusting for General Property or RCBAP claims.
- Adequate technology. The policyholder must have equipment (e.g., smart phone, tablet) and internet or cellular service that supports transmitting images and satisfies communication needs.
- Property characteristics. The policyholder must be able to access the property. It must not have substantial damage or require an unreasonable amount of policyholder time to provide the level of detail necessary to support a payment recommendation. In addition, if the property experienced a prior loss, then the adjuster must be able to substantiate prior loss repairs.
- Loss characteristics. The cause of loss must clearly be a general condition of flood. If the cause of loss is in question, requires neighborhood canvassing, or if there is damage from other perils, remote adjusting is improper. The policyholder must have timely reported the loss.

CUSTOMER EXPERIENCE

Remote Adjusting

- Policyholders must always be confident that their adjuster will address each detail of their loss and work in their best interests regardless of in-person or remote adjustment.
- Remote adjusting does not waive any SFIP documentation requirements. The policyholder must timely submit the POL and cooperate with the adjuster.
- Adjusters must provide plain language explanations about coverage and have full command of SFIP conditions, provisions, and exclusions.

• **No third-party involvement.** When the policyholder has someone representing them (e.g., public adjuster, attorney), remote adjusting is not permitted. Similarly, when the insurer needs to involve other professionals (e.g., engineer, accountant) in the claim investigation, remote adjusting is not appropriate.

When eligible, note the following:

- **Documentation needed.** When a policyholder agrees to remote adjust a claim, the insurer must document the decision to do so in the narrative report.
- Adjuster qualification. Only adjusters with an active registered FCN can perform remote adjustments. Adjuster trainees or mentored adjusters may not remote adjust claims.

FOR MORE INFO

See Release of Claim File on Claims Journey-70.

JUNE 2023 EDITION SPECIAL HANDLING – 3

Remote Claim Adjusting

FOR MORE INFO

See Protect Policyholder Privacy on Claims Journey-3 • **Claims over \$25,000.** When the remote adjusted claim is more than \$25,000, the adjuster should inspect the property in person prior to making final payment in order to confirm the accuracy of the adjustment.

Special considerations for remote adjusting:

- Normal business practices. The insurer may already have apps, websites,
 or other technology to remotely survey policyholder damage. The adjuster
 should use methods approved by the insurer to remotely survey the
 damage. FEMA encourages use of electronic signatures and encryption to
 protect privacy.
- Documenting information. Help the policyholder document a general and temporary condition of flood and how to locate and measure water lines. Guide the policyholder through how to frame and photograph damage and undamaged parts of the interior and exterior. Assist the policyholder with logging the make, model, and serial number for each major appliance, electronics, or item of exceptional value.
- Verifying information. Advise the policyholder to keep swatches of carpet, drapes, and upholstery of unrepairable contents to show the adjuster if necessary, and to carefully photograph materials that require removal. Note in the narrative report any publicly available information used to verify measurements or valuation (e.g., tax records, realty sites, prior losses, etc.) and include documentation in the claim file.

EXAMINER NOTE

NFIP Insurer Responsibilities

NFIP insurers must adhere to the following when remote adjusting a loss:

- NFIP insurers must ensure that coverage is confirmed; that cause, extent of damage, and direct physical damage by or from flood is clearly documented and supported; and that files contain all required documentation prior to payment.
- NFIP insurers must continue to protect policyholder PII.
- FEMA may conduct a quality review (RCQC) on claims that are remote adjusted. FEMA will identify these claims through the data reporting codes below and request them from companies.

Data Reporting

For claims using remote adjusting, you must use/append code "D" when entering cause of loss (the "Cause of Loss" string) under any claims API call to the Pivot system. If there is an in-person site inspection following a remote inspection, you must use/append code "C" when entering cause of loss to the Pivot system. If you have further questions, please refer to the Pivot API documentation.

SPECIAL HANDLING – 4 JUNE 2023 EDITION

Manufactured (Mobile) Homes

A manufactured home, mobile home, or travel trailer is a building unit that is constructed in one or more sections and transported from a factory location to the building site using a permanent chassis. The SFIP insures these building units when they are correctly affixed to a permanent foundation.

- The U.S. Department of Housing and Urban Development began regulating the manufactured home industry on June 15, 1976. The industry adopted the term "manufactured home" for all building units built after that date. Prior to that date, the building unit is

Example of a tie down.

- A manufactured home or mobile home is not a "modular" home. Modular home construction is regulated by the same local and state rules that apply to site-built buildings.
- The SFIP only insures a manufactured home, mobile home, or travel trailer — look for a chassis frame underneath the building.

Additional Guidance

considered a "mobile home."

- When located in a SFHA, the manufactured home or travel trailer must be secured with anchoring devices. If the manufactured home or travel trailer does not have anchoring devices such as over-the-top straps or tie-down devices underneath the chassis, the manufactured home or travel trailer must be connected securely to its foundation based on manufacturer's specifications, or in a manner that is in compliance with floodplain management requirements (unless it is continuously insured under the NFIP at the same location since September 30, 1982).
- For manufactured homes, mobile homes, and travel trailers, look for and photograph over-the-top anchor straps or tie-downs that hook into the chassis frame underneath the building.
 - If anchor straps or tie-downs are not installed, the building must be installed based on local community's regulations or manufacturer's specification, such as when the building has an improved or a higher elevated foundation.
 - In such instances, look for and photograph the means which the building is affixed to the foundation.
- A travel trailer must be installed under the regulation from floodplain management and building ordinances or laws and must have its wheels



Modern manufactured home



▲ 1975 mobile home

JUNE 2023 EDITION SPECIAL HANDLING - 5

Manufactured (Mobile) Homes

continued

removed. A travel trailer installed outside of floodplain management and building ordinances or laws, such as in a recreational camping park (i.e., park trailer), is not eligible for coverage under the SFIP.

- If the manufactured home, mobile home, or travel trailer has site-built
 additions greater than its original square foot area, provide an underwriting
 referral with the Preliminary Report. The referral should request a review to
 see if the building should remain insured as a manufactured home or if it
 should change to a framed dwelling.
- Determining the date of construction differs for manufactured/ mobile homes and travel trailers depending on whether they are in a manufactured home park or subdivision versus individually owned lots or tracts of land. Refer to Table 10.
- Many materials installed in manufactured homes, mobile homes, and travel trailers are different than those common in site constructed buildings. The adjuster must perform a full and proper damage assessment. This includes inspecting, documenting, and photographing the type of materials flooded to account for details like height and width dimensions for doors, thickness for wall board and other materials, trim work, sheathing, and subfloor.
- When scoping with estimating software, select the manufactured home specific pricing schedule and ensure that the most accurate unit price for the corresponding line item is selected. If the corresponding line item is not available, a unit price adjustment should account for the material's price difference, and document with a notation in the estimate detailing the item's description.


TABLE 10: Determining Date Of Construction

| LOCATION | DETERMINE CONSTRUCTION DATE |
|--|--|
| Manufactured Home or Subdivision | The date facilities were constructed for servicing the manufactured home site; or The date of the building permit, provided that construction began within 180 days of the permit date. |
| Individually Owned Lots or Tracts of Land | The date the manufactured home was permanently affixed to the site; or The permit date, if affixed to the site within 180 days of the building permit date. |

SPECIAL HANDLING – 6 JUNE 2023 EDITION

Data Plates

- The adjuster should locate and photograph the data plate on the manufactured home or mobile home.
- The data plate is a sheet of paper that contains important information.
 - It can be found glued to the inside the building usually on the wall adjacent the main electric service panel, or on the interior side of the main utility closet door, master bedroom closet door, or the cabinet door beneath the kitchen sink.
- The data plate confirms information such as manufacturer name, make, model or style, serial number, size, year of manufacture, and other code-related or elected improvements with the build.
- In case of a travel trailer, a data plate may not be available. The adjuster should locate and photograph the metal tag on the trailer's metal chassis frame.
- If the data tag is not available or in case of a travel trailer, the adjuster should obtain



Example of a manufactured home data plate

- a copy of property title or the property card and one of the following to document the full description of the building:
- Bill of sale;
- The manufacturer's build sheet; or
- The homeowners insurance appraisal.

Building Valuation for Manufactured Homes

Accurate building valuations are imperative to settle manufactured home claims. Relying only on the building unit appraisal does not complete the building valuation. The correct building valuation always includes the appraisal plus any site-built additions, improved foundations, and other modifications or costs not accounted for in the appraisal.

 Appraisals should document options selected by the purchaser that are included by the manufacturer such as local code-required or elected improvements above the base model listed on the data plate.

JUNE 2023 EDITION SPECIAL HANDLING – 7

Manufactured (Mobile) Homes

continued

 The RCV appraisal should include the value of a new building with all manufacturer-built improvements, and any extra costs for sales tax and delivery not accounted for within the base value of the RCV appraisal.

- A complete RCV building valuation should include site-built additions, egresses, porches, improved foundations above the base value provided in the appraisal, and the new value of any other modification, improvement, and costs (such as tax, overhead, and profit) not accounted for in the appraisal.
- With the completed RCV building valuation, depreciation is applied from a reputable the appraisal guide and other itemized depreciation adjustments based on the age of any repairs and improvements to complete the ACV building valuation.

When concluding an insured loss on an SFIP-eligible manufactured home or travel trailer, the adjuster's closing report should include the NFIP manufactured home worksheet ((Manufactured (Mobile) Home/Travel Trailer Worksheet, FEMA Form FF-206-FY-21-111 (formerly 086-0-17) at Appendix E), the itemized building valuations, and building diagram.

The Manufactured (Mobile) Home/Travel Trailer Worksheet requires valuations for both new (replacement) values and used (pre-loss) values based upon complete, industry-accepted methods.

The valuation should be for the manufactured home unit and any extras that were installed at the factory. Any modifications, upgrades, and additions built or added on or in the unit after its purchase must be valued separately and explained in the adjuster's narrative report. When establishing the value of the manufactured home, consider the following:

- The cost to disconnect and reconnect existing utility connections;
- The cost to remove the damaged manufactured home;
- Transportation costs; and
- The cost to set up the replacement manufactured home on the existing foundation, including tie-downs or anchors, etc.

The value would not include:

- The cost to comply with any code compliance;
- · Upgrades; or
- The cost to relocate the manufactured home on another location requiring a new foundation, extending or moving utility connections, etc.

Important: Do not use the Special Loss Settlement Calculation Table in the 2021 manufactured home worksheet.

Manufactured Homes Loss Settlement

Before selecting a loss settlement method and to ensure the proper loss assessment is applied to the claim, the adjuster should complete the building valuations and estimate flood damages.

SPECIAL HANDLING – 8 JUNE 2023 EDITION

Manufactured (Mobile) Homes

continued

Special Loss settlement applies when the following criteria is met:

- The manufactured home, mobile home, or travel trailer is a total loss, i.e.
 the RCV of the building estimate is more than the RCV building valuation
 or the building is damaged to such a degree it is physically not possible
 to repair.
- The manufactured home or mobile home is at least 16 feet wide, 600 square feet in total, and the policyholder's principal residence. Note the 16-foot wide criteria must extend down the full length of the manufactured home or mobile home.

Insurer will pay the lesser of RCV building valuation less deductible, 1.5 times ACV building valuation less deductible, or policy limits.

When the special loss settlement is used, the result of multiplying the ACV by 1.5 may result in a valuation that is lower than the ACV of the repairs. In such instances, the loss is not economically feasible to repair, and the payable claim is the lesser amount (i.e., $1.5 \times \text{ACV}$). To properly account for this situation, the payable amount reflected in the estimate must be adjusted downwards. There are several ways the adjuster can account for this adjustment in the claim file:

- Apply the dollar amount (the difference between the ACV repair total amount and $1.5 \times ACV$ of the building valuation) to the deductible;
- Add the dollar difference as a negative entry at the end of the estimate under summary section as an appendix;
- Enter the negative dollar amount under a special coverage limit in the file setup option, if the software has that capability; or

The adjuster should not enter a negative dollar value in the estimate to adjust for the special loss settlement, as this will lead to confusion or misapply end-of-estimate calculations involving sales tax and overhead and profit.

Important: Do not use the Special Loss Settlement Calculation Table in the 2021 manufactured home worksheet. A correction to this table is forthcoming.

If the criteria for Special Loss settlement are not met, Replacement Cost Loss settlement is applicable if the following criteria apply:

- The manufactured home, mobile home, or travel trailer is not a total loss, i.e. the RCV of the building estimate does not exceed the RCV building valuation and the building is feasible to repair.
- The manufactured home, mobile home, or travel trailer is at least 16 feet wide and 600 square foot in total, and is the policyholder's principal residence. Note the 16 foot wide criteria must extend down the full length of the manufactured home or mobile home.

The claim payment equals the RCV estimate of damage less any non-recoverable depreciation and deductible.

JUNE 2023 EDITION SPECIAL HANDLING – 9

Manufactured (Mobile) Homes

continued

If the criteria for Replacement Cost Loss settlement are not met, Actual Cash Value Loss settlement applies and the insurer will pay the greater between the following:

- ACV loss payment: the claim payment equals the ACV building valuation for a total loss or the ACV estimate of damage for a repairable loss, less the deductible.
- **Proportional loss payment:** if the insured building is the policyholder's principal residence, the claim payment equals the RCV building valuation times the proportional loss rate less the deductible for a total loss, or the RCV estimate of damage times the proportional loss rate less the deductible for a repairable loss. The proportional loss rate is determined this way:
 - When 80 percent of the RCV building valuation is less than the maximum amount available under the NFIP:

Proportional loss rate = amount of building coverage \div 80 percent of the RCV building valuation

 When 80 percent of the RCV building valuation is greater than the maximum amount available under the NFIP:

Proportional loss rate = amount of building coverage ÷ the maximum amount available under the NFIP

SPECIAL HANDLING – 10 JUNE 2023 EDITION



CLAIMS OVERSIGHT





NFIP Claims Oversight

FEMA maintains oversight of the NFIP claims processing performed by the insurers. This oversight is conducted primarily through claims Operation Reviews and Random Claims Quality Checks (RCQC). The Operation Reviews are typically performed on closed claim files. An RCQC is conducted during disasters on open and closed claims. The RCQC review involves reviewing the adjuster's work on the claim to determine if the claim is on the right path and provide guidance, as necessary. Additionally, insurers engage Certified Public Accounting (CPA) firms to perform biennial audits that include a claims audit section.

Adjusters and insurers should be mindful of the findings from the Operation Reviews, RCQC, and biennial audits and provide the necessary training to ensure consistent oversight.

The NFIP is a federal program subject to the scrutiny of the Department of Homeland Security (DHS) and other federal agencies, including the Government Accountability Office (GAO), the DHS Office of Inspector General (OIG), and the Office of Management and Budget (OMB). Adjusters and insurers should be aware of findings from the following audits: DHS Payment Integrity Information Act of 2019 (PIIA), DHS Financial Statement Audit, and various GAO and OIG studies and reports.

Many of the findings can be avoided simply by adhering to good claims handling practices and knowing the terms and provisions of the SFIP. Helpful tips may be included in the findings.

Incorrect Estimate/ Worksheet Calculation

Criteria for findings:

- Estimates are line-by-line, room-by-room using unit costs.
- Depreciation to both building and contents are taken on a line-by-line basis.
- Rooms are described and identified. The adjuster should verify that the estimate/worksheet and the building diagram match.
- The adjuster should be careful to include only building items on the building estimate/worksheet and contents items on the contents inventory. For instance, refrigerators, even wine refrigerators, are always building and clothes washers and dryers are always contents.
- Qualifications for Replacement Cost Loss Settlement should be clearly documented, including single-family residence, principal residence, and property must be insured to at least 80 percent of full replacement cost or maximum amount of insurance available under the NFIP.

Insufficient Damage Documentation

- Invoices may be needed to adequately support a commercial inventory or other complex claim items. A salvor or CPA may be required and must be approved by the insurer.
- Photographs should adequately document the claimed damage.
 Photographs of undamaged building elements and contents are also important, and damage from causes other than flood.

Payment Processing Errors

The adjuster should make all payment recommendations clear. Other claim documents, including the estimate/worksheet and the proof of loss, should support the recommendations.

Covered Loss Exceeded the Value of Certain Items

- When items with Special Limits are claimed, care is taken not to exceed the amount of special limits in the aggregate.
- Loss Avoidance Measures should be properly documented and supported by invoices or other documentation.
- Property Removed to Safety claims should be properly documented and supported with invoices or other documentation.

Case Loss Reserves

The individual Case Loss Reserves (CLR) of the insurers do not effect the NFIP's balance sheet. The minimal test will compare the final case loss reserves with the final payments. The insurer will need to revise its case reserve to reflect new information about an individual claim. However, it is not critical that reserves are decreased or increased in the same PIVOT (NFIP system of record) cycle that new information is learned. FEMA recognizes that there will be occasions where the insurer will want additional time to evaluate the new information before revising case reserves. However, it is important that the claims examiner revise the reserves before the next payment. FEMA further recognizes that it is sound business practice for case reserves, collectively, to be somewhat redundant. Reserve redundancy of 10–15 percent is not discouraged. *Note: The aforementioned is not exhaustive and may be changed with adequate notice.*

 The following Case Loss Reserves (CLR) procedures rescind and replace the procedures communicated in bulletin W-10100, dated December 17, 2010, and are effective for claims reported on or after the date of this communication, February 2, 2021.

Questions and Answers about Case Loss Reserves

What is a CLR?

A CLR is the company's estimate of the value of future payments for an individual claim.

Do NFIP CLRs include claim Allocated Loss Adjusting Expenses (ALAE), Unallocated Loss Adjustment Expenses (ULAE), or Special Allocated Loss Adjusting Expenses (SALAE)?

No. NFIP CLRs do not include ALAE, ULAE, or SALAE.

When to establish a CLR?

The initial CLR is set for each coverage opened that follows reporting of the claim. The initial CLR may be a system-generated amount based on criteria established by the company/vendor or it may be a CLR that is set based on the information available at the time the claim is reported and the initial CLR is set.

OVERSIGHT – 2 JUNE 2023 EDITION

Case Loss Reserves continued

When to revise the initial CLR?

The CLR must be revised (increase or decrease) when new information is received from the adjuster's preliminary report and interim report or whenever a company/vendor is aware that additional facts, inspections, and/or damage estimates will affect the projected repair amount.

What is the adjuster's responsibility?

The adjuster supplies a CLR recommendation upon submission of the Preliminary Report (due 15 days from assignment of the claim). The CLR recommendation is based on the first loss inspection and should reflect the amount of damage subject to coverage limitations and policy deductible. FEMA requires a status report every 30 days thereafter and include CLR updates when applicable.

Should CLRs automatically reduce when payments are issued?

Yes. CLR changes should be transparent in system reporting and show all revisions. If no additional information to the contrary is known, advance payments and other partial payments will decrease the CLR. The goal is for the CLR to closely reflect the value of future payments.

Should the examiner evaluate the accuracy of the CLR throughout the life cycle of the claim?

Yes. In addition to the adjuster's recommendation, examiners evaluate the accuracy of the claim file documents and make CLR revisions, as necessary.

When paying and closing the claim the same day the closing report is received, does the examiner need to update the CLR?

No. If the examiner can pay and close the claim the same day of receiving the closing report there is no benefit to updating the CLR. However, if the examiner cannot make payment and close coverage the same day, the CLR must be updated to reflect the recommended payment, less any advances or partial payments previously issued, based on the time requirements provided below.

What are the time requirements for changing CLRs?

With the implementation of Pivot as FEMA's system of record, CLRs report daily. Therefore, FEMA's expectation is that examiners review and update CLRs promptly based on the following requirements:

- Upon receipt of notice of a loss, a system generated minimum CLR(s) is set for each open coverage; and
- Revise the CLR within five business days of receipt of the preliminary report (due within 15 days of assignment), interim status report, closing report, or upon receipt of new information.

When to close coverage, or reduce the CLR to zero?

Close coverage(s) when:

- There is no expectation of payment;
- The claim and/or coverage is less than deductible;

Case Loss Reserves continued

- The policyholder withdraws the claim, or it becomes clear that the policyholder is no longer pursuing the claim in whole or in part; or
- Final payment is made and there is no expectation for an additional payment.

At a minimum, reduce the CLR to zero if the examiner cannot close the claim within five business days of receipt of closing report. **Note:** When there is a claim for payment, the CLR should not reduce to zero until after the final payment processes and the coverage is closed.

Should a new CLR be set up on a closed claim or a closed coverage after receiving a request for additional payment?

No. FEMA understands that company reporting systems do not accommodate setting or reactivating new CLRs on a closed claim or coverage.

What are FEMA's expectations on how to report CLRs in the claim file?

While company reporting systems may vary, CLR reporting must be transparent and easy to follow to confirm adherence to program guidelines. Companies should report CLRs in a manner that shows logical sequence of activities over the life cycle of the claim. This includes reporting any system generated or manual changes by examiners to show the date and time when a CLR is open, revised, or reduced following advance/partial payments and when the CLR reduces to zero after final payment. FEMA expects this information to be available at the time of an audit.

What is FEMA's expectation of reserving when merging policies between companies or vendors?

Company transition documents/Standard Operating Procedures for transferring policies and claims from one company or vendor to another should include guidance about the preservation of CLRs during the transfer.

Description of Findings

FEMA conducts annual Operation Reviews on closed claims. This document is a resource for understanding the criteria FEMA uses to review a claims file and the classification for errors found during an operation review.

The Claims Operation Review includes four major categories: Documentation, Operations, Payment, and Policyholder Experience. There are several subcategories such as SALAE, Underwriting, and Mortgagee/Loss Payee that are shown under more than one major category. These sub-categories can yield payment or non-payment errors. Companies must account for errors resulting in an overpayment or underpayment under the Payment section for tracking and reporting purposes.

The claims error types known as Violations are based upon the SFIP rules and regulations. Other Findings errors are based upon published NFIP guidance in the Claims Manual and FEMA Bulletins.

OVERSIGHT – 4 JUNE 2023 EDITION

The section does not list all errors that FEMA may identify, and FEMA reserves the right to modify or add violations and other findings not outlined and to amend violations and other findings as needed. Please refer to NFIP Regulations, the Flood Insurance Manual, the WYO Financial Control Plan, and the FEMA Assistance/Subsidy Arrangement for complete guidance on the claims process.

Documentation

FEMA will review the following documentation in the claims file.

Improper Denial and Withdrawal Letters

The Claims Manual requires examiners to send appropriate letters to the policyholder so they are aware of the disposition of their claim. Examiners must send a letter when the policyholder withdraws a claim (before or after inspection) or send a formal letter of denial when the examiner is denying the claim in whole or in part for all non-covered items for which the policyholder is requesting payment.

A proper denial letter must be written in plain language, provide a clear explanation for non-payment or non-coverage (including all reasons for denial known at the time of the letter), cite the specific section(s) of the Standard Flood Insurance Policy (SFIP) supporting the denial, attach the Policyholder Rights document, and, when applicable, provide a copy of the expert's report.

| Violations | Denial letter is missing one or more of the following: Policyholder name(s) Date of loss Loss location The date of the denial The date(s) policyholder submitted request for payment or failed to comply with a material requirement of the SFIP Failure to include Policyholder Rights with option to appeal claim decision or when to file suit No denial letter Incorrect denial reason(s) Failure to cite the appropriate policy language |
|----------------|--|
| Other Findings | No Withdrawal letter Policyholder's mailing address is not included in denial letter File documentation unclear about policyholder's agreement to verbal explanation of coverage for noncovered item(s). |

Mortgagee and Loss Payee

Per the Mortgage Clause section of the SFIP, any loss payable under Coverage A (Building) will be paid to any mortgagee(s) known at the time of payment and all mortgagees determined to exist at the time of loss must be listed on each building claim payment. **Note:** any Coverage B payment should include named commercial contents/inventory loss payees.

| Violations | None |
|----------------|--|
| Other Findings | Mortgagee not included on the paymentLoss Payee not included on the payment |

No Proof of Loss Waiver

The insurer must request a POL waiver from the Administrator for the late filing of the POL when the POL is received from the policyholder after the 60-day requirement, or after any extension of time or waiver granted by the Administrator. The insurer does not have authority to extend the time for filing a POL per the Amendments, Waivers, Assignment section of the SFIP. A copy of the POL waiver must be in the file at the time of review.

| Violations | No POL Waiver No Increased Cost of Compliance (ICC) POL Waiver |
|----------------|--|
| Other Findings | None |

No Signed Proof of Loss

In accordance with the Requirements in Case of Loss section of the SFIP, the policyholder is required to send the carrier a signed and sworn to POL (or for claim payments of \$7,500 or less), the adjuster's final report signed by the policyholder within 60 days after the loss or within any extension of time or waiver granted by the Administrator. **Note:** in certain catastrophic events the Administrator may issue a conditional waiver of filing a POL and may accept a signed adjuster's report instead of a POL.

| organisa dajustor e report meteda er a r ezi | |
|--|---|
| Violations | No signed POL (initial or supplemental) Values on POL do not match loss settlement No partial POL rejection POL amount paid without obtaining the required signature(s) POL signed by someone other than the named insured(s) |
| Other Findings | None |

OVERSIGHT – 6 JUNE 2023 EDITION

Operations

FEMA will review the claims file to confirm that the appropriate actions were taken to process the claim in compliance with NFIP rules, regulations, and guidelines.

Adjuster Registration—Approval

All adjusters must be registered to work flood claims under the NFIP: they must have an active FCN, specialized SFIP/NFIP knowledge, and be qualified, registered, and approved to work specific claim types based on the SFIP Forms. Adjusters cannot work claims when lacking the expertise, knowledge, or approval to do so. WYO staff adjusters are not required to have an FCN but FEMA requires the same specialized knowledge standards as those with an FCN.

| Violations | None |
|----------------|--|
| Other Findings | No FCN Not approved by supervising adjuster Not registered to work dwelling Not registered to work mobile home Not registered to work general property Not registered to work RCBAP The FCN provided does not belong to the adjuster handling the claim The adjuster is a public adjuster and presents a conflict of interest |

Incorrect CWOP Reason Code

The claims examiner should carefully review the adjuster's report for claims that are to be CWOP and close the claim file using the correct CWOP reason code in accordance with FEMA's code transactions. The majority of the CWOP reason codes are associated with SFIP exclusions and coverage limitations, which are Violations. The exceptions are for reasons such as erroneous assignments, claim deletion or the generic "other" category, which are Other Findings errors.

| Violations | Incorrect CWOP code – Building Incorrect CWOP code – Contents |
|----------------|--|
| Other Findings | Incorrect CWOP code – Building Incorrect CWOP code – Contents |

| Deficient Adjustment | |
|---|---|
| A claim file is deficient when the facts are not explained satisfactorily enough to determine coverage, the coverage is misapplied, or file documentation is deficient. | |
| Violations | No Substantial Damage Determination Letter/ Market Value No Variance granted No Assignment of Coverage D Form |
| Other Findings | The FCN provided does not belong to the adjuster handling the claim. The adjuster is a Public Adjuster and presents a conflict of interest. Proper direction to adjuster was not provided. Inadequate/no adjuster explanation. Insufficient file documentation. Adjuster's judgment lacks support. Other issues observed. |

Case Loss Reserves (CLR)

CLR is the insurer's estimate of future claim payments. The CLR must be adjusted to reflect the building and content loss value and should exhibit, as accurately as possible, the final amount(s) paid to the policyholder prior to payment. Advance and partial payments issued will decrease the CLR amount. CLR must be set to zero after the final claim payment(s) and coverage is closed. If payment is made on the same day the closing report with signed and sworn-to POL is received and payment processed, reserves do not have to be revised.

| Violations | Reserves were not updated. Reserves were not updated upon receipt of the Preliminary report. Reserves were not updated based on the interim/ status report received from adjuster. Reserves were not updated upon receipt of closing report and prior to payment. Reserves were not set to zero after issuing closing payment. |
|----------------|--|
| Other Findings | Vendor conversion, reserve updates cannot be confirmed in carrier's activity log notes. Premature closure of reserve(s). |

OVERSIGHT – 8 JUNE 2023 EDITION

Underwriting

The claims examiner should carefully review the adjuster's reports for any discrepancies from the Declaration page and refer all discrepancies to the Underwriting Department for review.

| Violations | ICC non-compliant after mitigation |
|----------------|------------------------------------|
| Other Findings | Underwriting discrepancy |

SALAE 1, 2, 4

WYOs/NFIP Direct must obtain and document FEMA approval to pay all SALAEs regardless of the dollar amount. All SALAE payments must be properly documented with a valid reason for the payment request and the correct SALAE type must be used. Engineers must be appropriately licensed in the state of the property or loss location. These will become violations in FY 2024.

| Violations | None |
|----------------|--|
| Other Findings | Wrong payee Expenses excessive due to failure to manage assignment. Engineer and/or firm not compliant with state requirements. No pre-inspection fee quote. No evidence in file to document company authorized the expense to be incurred or increased expense. File does not contain assignment requirements. Expert Invoices not written based on time and expense. Receipts not provided to support SALAE expenses. Failure to follow guidance set forth in the Claims Manual for SALAE Types 1,2, and 4. |

Payment

FEMA will review the claims file to determine that all payment-related processes are correct and were followed appropriately.

| Loss Adjustment | | |
|--|--|--|
| A claim file is deficient when the facts are not explained satisfactorily enough to determine coverage, or when coverage is misapplied. These issues may result in violations depending upon circumstances, material evidence, or monetary consequences. | | |
| Violations | Incorrect classification of covered item (coverage misapplied) Adjuster's judgment lacks support Items of Property for Post-Firm Elevated (PFE) Building not allowed Items of Property for Basement not allowed Items of property subject to Actual Cost Value (ACV) Loss Settlement are paid on a Replacement Cost (RC) Loss Settlement basis Item of property subject to Replacement Cost (RC) Loss Settlement is paid on an ACV basis Incorrect adjuster expense payment issued Ineligible Item for ICC. | |
| Other Findings | None | |

Advance Payments

FEMA expects adjusters to offer NFIP policyholders an Advance payment when warranted under their building and/or content coverage. Advance payments assist the policyholder with the recovery process. The adjuster's reports must address the status of any/all Advance or Partial payments. The adjuster must describe the reason(s) for not offering the Advance Payment when an Advance or Partial payment is not recommended.

| Violations | None |
|----------------|---|
| Other Findings | No Advance Payment Request form No ICC Advance Payment Request form Advance Payment Request form unsigned Advance payment not addressed or offered to policyholder Advance payment requested but not issued Insufficient file documentation No supporting documentation BVLA error |

OVERSIGHT – 10 JUNE 2023 EDITION

Mortgagee and Loss Payee

Coverage A (Building) claim payment should list all mortgagees and or loss payees known at the time of payment in accordance with the SFIP, VII. General Conditions, N. Mortgage Clause. If the failure to name the mortgagee or loss payee results in expenditures of federal funds, that failure is an overpayment. **Note:** ICC is Coverage D not Coverage A.

| V | iol | ati | on | S |
|---|-----|-----|----|---|
| | | | | |

- Mortgagee not included on the payment
- · Loss Payee not included on the payment

Other Findings

None

Incorrect Payment (Overpayment/Underpayment)

Incorrect payments are claim payments and adjuster fees that are found to have been improperly paid. The insurer should make immediate arrangements to address the incorrect payments. The insurer should issue a reimbursement to the NFIP, if overpaid, or make the correct payment to the policyholder or independent adjuster, if underpaid. Use of an improper CWOP code can generate an incorrect allocated loss adjustment expense payment. The claim file must include all necessary documents to support payment. Insurers may not revise estimates or make adjustments to a claim after submission to FEMA to offset any overpayments or underpayments.

| | Overpayment (Payment Amount) | |
|-------------------------------|--|--|
| Violations | Misapplication of building coverage Misapplication of contents coverage Deductible improperly applied No deductible applied Duplicate payment Other issues observed | |
| Other Findings | None | |
| Underpayment (Payment Amount) | | |
| Violations | Misapplication of building coverage Misapplication of contents coverage Deductible improperly applied No deductible applied Other issues observed | |
| Other Findings | None | |

SALAE 1, 2, and 4

WYOs/NFIP Direct must obtain and document FEMA approval to pay all SALAEs regardless of the dollar amount. All SALAE payments must be properly documented with a valid reason for the payment request and the correct SALAE type must be used. SALAE payments made without the required FEMA approval are improper payments.

| Violations | Expense paid without SALAE authorization.Duplicate expense paid. |
|----------------|---|
| Other Findings | Expense paid under the wrong SALAE type. Expense paid for amount other than the amount authorized. |

Underwriting

It is important that adjusters alert carriers to any issue involving a potentially improperly rated policy or ineligible building or contents promptly upon discovery.

| Violations | Monetary underwriting discrepancy |
|----------------|-----------------------------------|
| Other Findings | None |

Policyholder Experience

FEMA will review the claim file to determine that appropriate and timely communication with the policyholder occurred. The review will consider the policyholder's end-to-end claims experience provided by the independent adjuster and insurance examiner. FEMA will assess if the claim has accurate information to ensure that a policyholder receives a fair and equitable claim resolution.

| Communications | | | |
|----------------|---|--|--|
| | The claim file should document appropriate communication with the policyholder. | | |
| Violations | Claims handbook was not provided to policyholder. Numerous attempts made by the policyholder to reach the adjuster resulting in unnecessary delays in the claim payment. | | |
| Other Findings | Adjuster did not provide regular and clear communication to policyholder throughout the duration of the claim. WYO/NFIP Direct did not provide regular and clear communication to policyholder throughout the duration of the claim. ICC brochure was not provided to policyholder. | | |

OVERSIGHT – 12 JUNE 2023 EDITION

| Time Standards | | |
|--|--|--|
| The claim file should document timely communication with the policyholder. Beginning in January of 2021, WYO claim files must be examined within 7 business days upon receipt of the closing report. FEMA expects that claims are paid after completion of the file review within 7 business days pursuant to FEMA Guidance. | | |
| Violations | Elapsed time standards result in significant delay in payment (exceeds 7 business days from review by examiner). Assignment not made to adjuster within one business day without explanation. Closing report not submitted within 45 business days of DOL. | |
| Other Findings | Policyholder not contacted within two business days. Preliminary report not received with 15 business days of assignment date. Elapsed time resulting in delay to examine file (exceeds 7 business days). | |

GFIP Claims

GFIP Referral Discrepancy and Verification

The claims examiner should carefully review the adjuster's reports against the GFIP certificate. Any discrepancies or property questions should be noted and handled accordingly.

| noted and nandled accordingly. | | |
|--------------------------------|--|--|
| GFIP – Individual Assistance | | |
| Violations | A FEMA Referral was not submitted to allow verification. Risk is not eligible under the SFIP. The current flood zone is not a SFHA. | |
| Other Findings | A FEMA Referral was not submitted to allow verification. There are multiple dwellings at the described location. The certificate holder is not the homeowner or tenant. Risk determined to be a travel trailer. The dwelling damaged by the Presidentially declared disaster is no longer at the described location. | |
| GFIP Adjustments | | |
| Violations | Verification must be provided within the claim file to review. Current flood zone and current flood map effective date must be determined. Verification needed for all other risk rating factors to ensure coverage and restrictions are applied properly. | |

| GFIP Referral Discrepancy and Verification | | |
|--|--|--|
| Other Findings | Verification must be provided within claim file to review. Ownership for building(s) and/or personal property is not documented. Verification is needed for other insureds, including mortgage companies. Coverage amount does not align with the correct CPI for the date of loss. | |

| | GFIP Underwriting |
|---|-------------------|
| The claims examiner should carefully review the adjuster's reports and claim file to determine if the GFIP is valid. All policies that are deemed null/invalid must be referred to the Underwriting Department. | |
| GFIP should not have been awarded. Policy was not voided. | |
| Other Findings | None |

OVERSIGHT – 14 JUNE 2023 EDITION





Important: All SALAE expenses need FEMA authority to pay regardless of dollar amount. Insurers must calibrate their claims systems to ensure proper reporting of SALAE Type to PIVOT, the system of record.

SALAE Type 1 – Engineering and Other Expert Fees

SALAE Type 1 expenses include pre-litigation engineering, attorney (expert), and other expert fees and requires FEMA's approval of the exact amount of the incurred expense. Following are guidelines to aid examiners in evaluating SALAE Type 1 expenses. All expense submissions to FEMA requires the specific recommendation for payment by the insurer's Principal Coordinator or their designee.

Note: Exceptions to the following guidelines must be documented by the insurer and reasoning supported in the claim file and in the SALAE Type 1 submission. See Use of Professional Services in Section 1 for guidance.

General Guidance

Examiners must consider the following when requesting a SALAE Type 1. Examiners must address any discrepancies prior to submitting the request to FEMA:

- Provide all information to support the SALAE Type 1 expense, including report(s), invoices, receipts, etc.
- Provide the pre-inspection fee quote and supplemental approved fee quote (when applicable) to support the SALAE Type 1 expense.
- Confirm the report complies with FEMA reporting guidelines and state regulatory requirements and report the Certificate of Authorization (COA) or Registration Number as applicable within the SALAE Type 1 reporting form.
- Confirm the invoice complies with FEMA billing guidelines, e.g., itemized by time and expense (no lump sums), hours are rounded to the nearest quarter hour, hourly rate is reported, and the invoice amount is within the pre-inspection fee quote and/or approved supplemental fee quote. These requirements also apply to billing by secondary experts used by the contracted firm.
- Invoices must separately report:
 - The site study/inspection time
 - Travel time (hourly rate reasonably reduced/discounted)
 - Report writing
 - Administrative fee
 - Travel expense(s) supported by receipts
- Provide support for and explain any exceptions.

The following expenses are never reimbursable under SALAE Type 1:

- Expenses charged for non-compliant reports and/or non-licensed firms or engineers.
- Fees charged that exceed the pre-inspection fee quote without prior approval.
- Expenses charged to inspect or evaluate non-covered property without a reasonable explanation.

- · Non-supported expenses.
- Expenses invoiced for multiple engineers to conduct an inspection without pre-approval from the insurer or vendor if authorized.
- Lump sum charges and catastrophe or gas surcharges. All expenses on the invoice must be considered in the pre-inspection fee quote and itemized by time and expense with hours rounded to the nearest quarter hour, supported by receipts, and included in the hourly rate.
- Expenses that do not conform to GSA travel rates.
- Mileage within 100 miles of loss location, round trip.
- Lodging within the contiguous United States.
- · Food expenses.
- · Photos.

Navigating to the SALAE Type 1 Module in Pivot

Instructions for accessing Pivot and requesting access to Pivot for a New User are:

- Access the Pivot site: https://pivot.fema.gov.
- · Click on the "Register" hyperlink.
- · Complete the Registration form.
- Request access to Special Allocated Loss Adjustment Expenses (SALAE) module and include a reason for access to complete the registration.
- Following administrator approval via email, affirm the Rules of Behavior to access Pivot.

Instructions for navigating to the SALAE homepage in Pivot are:

- After logging in to Pivot, select the "Special Allocated Loss Adjustment Expenses" navigational tile under "Claims Operations." This brings you to the SALAE homepage.
- Some SALAE Homepage Features include:
 - The "create new request" button, which allows you to start a new SALAE
 Type 1 reimbursement request.
 - The Filter panel, which allows you to search and filter SALAE requests by policyholder name, policy number, insurer, engineering entity, owner, and status
 - The "in-progress" tab, which displays SALAE requests that are in draft, in FEMA's queue for review, or ones that require additional information from the insurer prior to FEMA's determination.
 - The "complete" tab, which displays SALAE requests that are approved, rejected, or closed.

Submitting a New SALAE Type 1 Request

Step 1: Requestor Information Page

- The first step of the SALAE request submission process is to verify (or update, if needed) the requestor information that is auto populated on the Requestor Information Page.
- After the requestor's information is verified, click "next" to continue to the SALAE Type Designation Page.

SALAE – 2 JUNE 2023 EDITION

Step 2: SALAE Type Designation Page

- Verify that "Type 1 (Expert Expense)" is chosen from the drop-down menu on the "SALAE Type Designation" page.
- After "Type 1 (Expert Expense)" is chosen, click "next" to continue to the Policy Information Page.

Step 3: Policy Information Page

- Enter all the policy information on the Policy Information Page.
- After inputting the required information (denoted with "*"), click "next" to navigate to the Expert Service Information Page.

Step 4: Expert Service Information Page

- Select the "type of expert" from the drop-down menu on the Expert Service Information Page.
- Click the "add new entity" button to add the expert services entity name(s) and address(es). Click "update" to save the entity details to the request. You can add up to three entities per request.
- Report the state Certificate of Authorization (COA)/Registration Number and expiration date. Some states do not license engineering firms; however, there may be a requirement for the firm to register with the Secretary of State.
- Enter the request details and justification for the expense.
- For engineering or surveyor services only, respond to additional questions.
- For engineering services only, click "add new engineer" to report the names and license information of the engineer(s) conducting the inspection. Add a separate line entry to report the co-signer of the report, when listed as a P.E. Click "update" to save the engineer's information to the request.
- For engineering or surveyor services only, you must certify the request and electronically sign and date the certification.
- Click "next" to continue to the Documentation Upload Page.

Step 5: Documentation Upload Page

Upload all expert invoices and enter the invoice date and invoice number on the Documentation Upload Page. Click "select file" to browse for the appropriate file on your computer and then click "upload invoice" to save the file to the request.

- Upload all engineering reports and amended reports. Click "select file" to browse for the appropriate file on your computer and then click "upload report" to save the file to the request.
- Use the optional "Other" section on the Documentation Upload Page to upload. Click "select file" to browse for the appropriate file on your computer and then click "upload other" to save the file to the request.
- Click "next" to continue to the Final Review Page.

Step 6: Final Review Page

 On the Final Review Page, you can review the information pertaining to the request that was previously entered.

- If you need to update information prior to sending it to FEMA, use the "edit" link in the section headers to navigate back to the appropriate page.
- After reviewing and verifying the information on the Final Review Page, you
 can choose to provide any additional comments or files they wish to attach
 to the SALAE request and submit to FEMA. You are required to click "add
 comment/file(s)" to save comments/files to the request.
- Click "submit to FEMA" at the bottom of the Final Review Page to officially submit the request to FEMA for review. You will be redirected back to the SALAE homepage.

Once FEMA provides a determination, insurer users will receive an email notification informing you of FEMA's review decision (approved, rejected, or additional information requested).

Providing Additional Information for a Specific SALAE Request To supply additional information on a request returned by FEMA:

- Filter requests by status: "Action Needed" on the SALAE homepage.
- Verify the policyholder's name, date of loss, and policy number to ensure you are entering the correct request.
- Click "open request" to enter the request and supply additional information.
- To review the request for more information:
- Scroll to the comment section on the Final Review Page and review the comment left by FEMA (comment also available in the email from UCORT)
- Respond to or carry-out FEMA's request prior to resubmitting the request
- To edit information, go to the correct page and update the information and return to the Final Review Page for review and submission.
- To supply more files, utilize the comment section on the Final Review page to upload documents and provide a description of the file. Click "add comment/file(s)" to save the file to the request.
- Click "return to FEMA" to re-submit the SALAE Type 1 request for review.
 Upon FEMA's review, you will receive an email notification informing you that your request has been approved, rejected, or if more information is needed.

Important: If FEMA returns a request to the insurer, the requestor has 14 business days to provide the additional documentation or the request is automatically closed.

For technical support, contact fema-nfippivotsupport@fema.dhs.gov.

SALAE – 4 JUNE 2023 EDITION

SALAE Type 2 - Adjustment Expenses

SALAE Type 2 is for extraordinary adjustment expenses not compensated by the applicable NFIP Adjuster Fee Schedule, including efforts by the adjuster to establish the loss or coverage and necessary travel expenses. It is the insurer's responsibility, or vendor's if authorized, to confirm that adjuster expenses are reasonable for the work performed. Following are guidelines to aid examiners in evaluating SALAE Type 2 expenses.

Note: Exceptions to the following guidelines must be documented by the insurer and reasoning supported in the claim file and in the SALAE Type 2 submission.

General Guidance

- Reimbursement of SALAE Type 2 expenses need FEMA's approval of the exact amount of the incurred expense.
- Adjusting firms and adjusters must have pre-approval and agreement from the insurer before incurring or billing SALAE Type 2 expenses.
- FEMA will not pre-approve adjuster fees; this is the responsibility of the insurer, or vendor if authorized.
- The insurer, and vendor if authorized, must thoroughly explain in writing the
 reason it was necessary for the adjuster to incur the SALAE Type 2 expense
 including details of the activity, what effect this activity or work had on the
 adjustment, any unusual circumstances, and why FEMA should approve the
 expense.
- All SALAE Type 2 approval requests must be accompanied by copies of the report (including any previous reports), all actual bills, and itemized time and expense sheets that outlines the date, time (rounded to the nearest quarter hour), and description of activities.
- The adjuster fee schedule fairly compensates adjusters for their time to adjust flood claims. When it is necessary for an adjuster to revise a claim, the adjuster fee schedule pays the adjuster the greater of the difference in the fee based on the revised claim and the CWOP fee. CWOP fees are always paid as ALAE because it is compensated under the approved adjuster fee schedule and do not qualify for SALAE Type 2.

SALAE Type 2 Expense Details and Terms

- Total expenses amount previously approved = The total of all previously paid adjusting expenses including SALAE Type 2 expenses
- Total adjusting expenses under this claim = The gross amount of all adjuster invoices including SALAE amounts for mileage, rental, etc.
- Requested amount for approval = The SALAE Type 2 expense amount you are seeking authority to pay
- Deduct applicable scheduled fee = The amount(s) payable under the approved NFIP Adjuster Fee Schedule (do not include SALAE amounts)
- Authorized SALAE 2 paid to date = SALAE Type 2 expenses previously approved by FEMA and paid by insurer
- Fee Schedule = The applicable adjuster fee schedule for the DOL

Time and Expense Billing

When the complexity of the claim revision or adjustment warrants time and expense billing, the insurer or authorized vendor, must approve before the adjuster can bill on time and expense.

When an adjuster is authorized to bill on time and expense, the adjuster will only be paid time and expense, not time and expense AND the fee under the adjuster fee schedule. The hourly rate charged by the adjuster must be reasonable and customary and approved by the insured. The insurer must also offset the time and expense amount by the applicable fee under the adjuster fee schedule to determine the correct amount to be paid as SALAE Type 2.

Example: SALAE Type 2 for time and expense:

• The initial adjuster fee paid under the published fee schedule: \$800.00

• The adjuster time and expense invoice: \$ 937.50

The total revised expenses under this claim: \$ 1,737.50

• Under the approved fee schedule, the adjuster would receive the \$395 CWOP fee. This amount will offset the amount owed under SALAE Type 2. The examiner would enter the following in the SALAE Type 2.

Expense Details:

- Total adjusting expenses under this claim: \$1,737.50 (Original fee \$800 + Time and Expense \$937.50)
- Requested amount for approval: \$542.50 (\$1,737.50 \$1,195).
- Deduct applicable scheduled fee: \$1,195 (The original fee of \$800 + the \$395 CWOP fee that would be payable if the adjuster did not bill on time and expense)
- Authorized SALAE 2 paid to date: \$0.00 if no prior SALAE Type 2 paid
- Adjuster Payment: The adjuster is paid \$937.50 (\$395 paid under ALAE and \$542.50 SALAE Type 2)
- Enter values in the SALAE Type 2 as follows:

| Expense Details | | William Committee on the Committee of th | |
|---|--|--|---|
| Total expense amount previous approved: | Total adjusting expenses under this claim: | Requested amount for 1737.50 approval | 542.50 |
| Deduct applicable scheduled fee: | Authorized SALAE 2 paid 1195 to date: | Fee schedule: | Adjuster Fee Schedule for DOL on or after 8/24/17 |

SALAE – 6 JUNE 2023 EDITION

Travel Expenses

Travel, when necessary, must conform with GSA travel rates. Independent Adjusters are responsible for arranging and incurring lodging expenses within the 48 contiguous states.

FEMA will only reimburse lodging expenses that exceed the average lodging expense normally incurred with the 48 contiguous states, not to exceed the GSA travel rates for lodging, excluding room tax. Adjuster should make every effort to find a room within the GSA rate.

Example: SALAE Type 2 for travel expense:

Adjuster normally incurs a \$65 a night room rate in the 48 contiguous states. The adjuster will deduct the \$65 from the nightly lodging rate, excluding room tax, for each night.

How to calculate:

- GSA Rate: \$177 per night Available Room Rate \$235 \$65 = \$170.
 FEMA will reimburse \$170 per night since that is within the GSA Rate plus room taxes.
- GSA Rate \$177 per night Room Rate \$300 \$65 = \$235 exceeds GSA rate. FEMA will reimburse \$177 per night unless adjuster can demonstrate:
 - That this is the only lodging available, and
 - Received pre-approval from WYO/NFIP Direct before incurring the increased rate.

SALAE Type 2 to Pay Adjuster Fees

Adjuster expenses payable under the NFIP Fee Schedule are LAE payments and do not qualify for payment under SALAE Type 2 except in the following circumstances and when all criteria are met.

Scenario 1: Claim Withdrawn by Policyholder After Inspection AND Estimate Written

When a policyholder withdraws a claim after an adjuster conducts an inspection, on a covered flood claim with an active policy, AND the adjuster has prepared an estimate prior to receiving notice from the policyholder, the adjuster is paid the CWOP fee under Loss Adjusting Expense (LAE) and can request payment of the remaining adjuster fee as SALAE Type 2.

Scenario 2: Policyholder Fails to Pursue After Inspection AND Estimate Written

When a policyholder fails to sign and return the proof of loss, the adjuster is paid the CWOP fee under LAE. The adjuster and the insurer are expected to make every effort to contact the policyholder to either secure the signed

Proof of Loss so that the claim can be paid or to confirm the policyholder's intent to pursue the claim.

If it becomes clear that the policyholder will not pursue the claim by providing the signed Proof of Loss, and all available contact sources (phone, mail, email, etc.) have been exhausted, the adjuster can request payment of the remaining adjuster fee as SALAE Type 2. The WYO must provide evidence of all reasonable attempts to contact the policyholder.

Example:

- Gross loss: \$1,300 NFIP Adjuster Fee Schedule: \$800
- The examiner will enter the following in the SALAE Type 2 request:
- Total expense amount previously approved: \$0.00
- Total adjusting expenses under this claim: \$800 (Amount of Adjuster Fee and invoice)
- Request amount for approval: \$400 (\$800 CWOP Fee \$395)
- Deductible applicable scheduled fee: \$395 (CWOP Fee)
- Authorized SALAE 2 paid to date: \$0.00

Important: FEMA will not give approval in the following circumstances:

- The policyholder refuses to sign the Proof of Loss due to a disagreement with the settlement or a coverage dispute.
- When the amount of the payable claim would not lend itself to an insured not pursuing the claim, particularly when there is a mortgage interest.
- When the policyholder gives any indication of an intent to pursue the claim.
- The following expenses are never reimbursable under SALAE Type 2:
 - Lump sum charges.
 - Mileage within 100 miles of loss location round trip.
 - CWOP adjuster fees for supplemental adjustments, regardless of the number of CWOP adjuster fees under any one claim
 - Texas tax expenses are only payable as LAE per the published adjuster fee schedule and are never reimbursable under SALAE Type 2.
 - To reimburse adjusting expenses on an invalid policy. For examples, if it is determined after the inspection and estimate that the insured property is in a CBRA requiring the policy to be rescinded.
 - Undocumented expenses and expenses that exceed the GSA travel rates.

SALAE – 8 JUNE 2023 EDITION

Navigating to the SALAE Type 2 Module in Pivot

To access Pivot and request access to Pivot for a New User:

- Access the Pivot site: https://pivot.fema.gov "Special Allocated Loss Adjustment Expenses" navigational tile under "Claims Operations." This brings you to the SALAE homepage.
- SALAE Homepage features include:
 - The "Create new request" button, which allows you to start a new SALAE
 Type 2 reimbursement request;
 - The Filter panel, which allows you to search and filter SALAE requests by policyholder name, policy number, insurer, engineering entity, owner, and status;
 - The "In-progress" tab, which displays SALAE requests that are in draft, in FEMA's queue for review, or ones that require additional information from the insurer prior to FEMA's determination; and
 - The "Complete" tab, which displays SALAE requests that are approved, rejected, or closed.

Submitting a New SALAE Type 2 Request

Step 1: Requestor Information

• Edit your personal and company information (as needed) and click "Next".

Step 2: SALAE Type Designation

- Select "Type 2 (Adjuster Expense)" from the drop-down menu.
- Click "Next" to continue with your submission.

Step 3: Policy Information

- Enter the policy information.
- Click "Next" to continue with your submission.

Step 4: Expense Details

- Complete the expense details. Use the appropriate Fee Schedule to calculate the "Total Adjusting Expenses Paid to Date" and use the dropdown to indicate which Fee Schedule was used.
- Click "Next" to continue with your submission.

Step 5: Documentation Upload

- · Enter invoice information.
- Under Invoice, click "Select Files ..." to browse for the appropriate invoice(s) and upload to the application.
- Under "Other," click "Select Files ..." to browse for other documentation related to the submission.
- Click "Next" to continue with your submission.

Step 6: Review Your Submission

- · Review all information entered into the system.
- Upon completion of data entry, click "Submit to FEMA."
- Submission Complete

Notifying the Insurers

Once FEMA provides a determination, insurer users will receive an email notification informing you of FEMA's review decision (approved, rejected, or additional information requested).

Providing Additional Information for a SALAE Type 2 Request

To supply additional information on a request returned by FEMA:

- Filter requests by status: "Action Needed" on the SALAE homepage.
- Verify the policyholder's name, date of loss, and policy number to ensure you are entering the correct request.
- Click "Open request" to enter the request and supply additional information.

To review the request for more information:

- Scroll to the comment section on the Final Review Page and review the comment left by FEMA (comment also available in the email from UCORT).
- Respond to or carry-out FEMA's request prior to resubmitting the request.
 - To edit information, go to the correct page and update the information and return to the Final Review Page for review and submission.
 - To supply more files, utilize the comment section on the Final Review page to upload documents and provide a description of the file. Click "Add comment/file(s)" to save the file to the request.
 - Click "Return to FEMA" to re-submit the SALAE Type 1 request for review. Upon FEMA's review, you will receive an email notification, informing you that your request has been approved, rejected, or if more information is needed.

Important: If FEMA returns a request to the insurer, the requestor has 14 business days to provide the additional documentation or the request is automatically closed.

For technical support, contact fema-nfippivotsupport@fema.dhs.gov.

SALAE Type 3 (Litigation Expenses) Reimbursement Requests

Reimbursement of SALAE Type 3

Approval for All Expenses

See the NFIP Litigation Manual, January 2023. Any questions should be referred to FEMA's Office of Chief Counsel.

Navigating to the Litigation and Expense Module in Pivot

The steps for accessing Pivot and requesting access to Pivot for a New User are:

- Access the Pivot site: https://pivot.fema.gov.
- Click on the "Register" hyperlink.
- · Complete the Registration form.
- Request access to Litigation and Expense module and include a reason for access to complete the registration.

SALAE – 10 JUNE 2023 EDITION

- Following administrator approval via email, affirm the Rules of Behavior to access Pivot.
- Steps to navigate to the Litigation and Expense module homepage in Pivot are:
 - After logging in to Pivot, select the "Litigation and Expense" navigational tile under "Claims Operations." This brings you to the Litigation and Expense homepage.

For technical support, contact fema-nfippivotsupport@fema.dhs.gov.

SALAE Type 4 (Appraisal Expenses) Reimbursement Requests

SALAE Type 4 expenses are expenses incurred under the SFIP Appraisal Clause. Following are guidelines to aid examiners in evaluating SALAE Type 4 expenses. All expense submissions to FEMA require the specific recommendation for payment by the insurer's Principal Coordinator or their designee.

Note: Exceptions to the following guidelines must be documented by the insurer and reasoning supported in the claim file and in the SALAE Type 4 submission.

General Guidance

Examiners must consider and address the following when requesting a SALAE Type 4:

- Reimbursement of SALAE Type 4 expenses need FEMA's approval of the exact amount of the incurred expenses.
- FEMA will not pre-approve appraisal fees since this is the responsibility of the insurer.
- FEMA will not accept lump-sum charges. All expenses must be fair and reasonable, billed at time and expense, and be supported by receipts.
- All SALAE Type 4 requests must be accompanied by copies of the report (including any previous reports), all actual bills, and itemized time and expense sheets.
- The insurer must thoroughly explain, in writing, why FEMA should approve the expense.

The following expenses are never reimbursed under a SALAE Type 4:

Expenses incurred by the insurer on an invalid appraisal.

Navigating to the SALAE Type 4 Module in Pivot

The steps for accessing Pivot and requesting access to Pivot for a New User are:

- Step 1: Access the Pivot site: https://pivot.fema.gov.
- Step 2: Click on the "Register" hyperlink.
- Step 3: Complete the Registration form.
- Step 4: Request access to Special Allocated Loss Adjustment Expenses (SALAE) module and include a reason for access to complete the registration.
- **Step 5**: Following administrator approval via email, affirm the Rules of Behavior to access Pivot.

Steps for navigating to the SALAE homepage in Pivot are:

• **Step 1**: After logging in to Pivot, select the "Special Allocated Loss Adjustment Expenses" navigational tile under "Claims Operations." This brings you to the SALAE homepage.

SALAE Homepage Features include:

- The "Create new request" button, which allows you to start a new SALAE Type 2 reimbursement request. The Filter panel, which allows you to search and filter SALAE requests by policyholder name, policy number, insurer, engineering entity, owner, and status.
- The "In-progress" tab, which displays SALAE requests that are in draft, in FEMA's queue for review, or ones that require additional information from the insurer prior to FEMA's determination.
- The "Complete" tab, which displays SALAE requests that are approved, rejected, or closed.

Submitting a New SALAE Type 4 Request

Step 1: Requestor Information

• Edit your personal and company information (as needed) and click "Next."

Step 2: SALAE Type Designation

- Select "Type 4 (Appraisal Expense)" from the drop-down menu.
- Click "Next" to continue with your submission.

Step 3: Policy Information

- Enter the policy information.
- Click "Next" to continue with your submission.

Step 4: Expense Details

- Complete the expense details.
- Fill in or use the "Auto Calculate" button to calculate the reimbursable amount.
- Click "Next" to continue with your submission.

Step 5: Documentation Upload

- Enter invoice information.
- Under Invoice, click "Select Files ..." to browse for the appropriate invoice(s) and upload to the application.
- Under "Other," click "Select Files ..." to browse for other documentation related to the submission.
- Click "Next" to continue with your submission.

Step 6: Review Your Submission

- · Review all information entered into the system.
- Upon completion of data entry, click "Submit to FEMA."
- Submission Complete.

SALAE – 12 JUNE 2023 EDITION

Notifying the Insurers

Once FEMA provides a determination, insurer users will receive an email notification informing you of FEMA's review decision (approved, rejected, or additional information requested).

Providing Additional Information for a Specific SALAE Request

To supply additional information on a request returned by FEMA:

- Filter requests by status: "Action Needed" on the SALAE homepage.
- Verify the policyholder's name, date of loss, and policy number to ensure you are entering the correct request.
- Click "open request" to enter the request and supply additional information.

To review the request for more information:

- Scroll to the comment section on the Final Review Page and review the comment left by FEMA (comments are also available in the email from UCORT).
- Respond to or carry-out FEMA's request before resubmitting the request.
 - To edit information, go to the correct page and update the information and return to the Final Review Page for review and submission.
 - To supply more files, utilize the comment section on the Final Review page to upload documents and provide a description of the file. Click "add comment/file(s)" to save the file to the request.
- Click "return to FEMA" to re-submit the SALAE Type 1 request for review.
 Upon FEMA's review, you will receive an email notification informing you that your request has been approved, rejected, or if more information is needed.

Important: If FEMA returns a request to the insurer, the requestor has 14 business days to provide the additional documentation or the request is automatically closed.

For technical support, contact fema-nfippivotsupport@fema.dhs.gov.







APPENDIX A: NFIP Adjuster Fee Schedule

The NFIP Adjuster and ICC Fee Schedule, FEMA Bulletin W-22001, applies to claims with dates of loss on or after October 1, 2022. FEMA reserves the right to implement an alternative fee schedule for any catastrophic flood event.

| Claim Range* | Fee |
|-------------------------------|---------------------------------|
| Erroneous Assignment | \$115 |
| Claim withdrawn | \$115 |
| Closed Without Payment (CWOP) | \$470 |
| .01 - 1,000.00 | \$625 |
| 1,000.01 - 5,000.00 | \$950 |
| 5,000.01 – 10,000.00 | \$1,230 |
| 10,000.01 – 15,000.00 | \$1,395 |
| 15,000.01 – 25,000.00 | \$1,515 |
| 25,000.01 – 35,000.00 | \$1,750 |
| 35,000.01 - 50,000.00 | \$2,050 |
| 50,000.01 - 150,000.00 | 4.1% but not less than \$2,350 |
| 150,000.01 - 250,000.00 | 3.9% but not less than \$6,150 |
| 250,000.01 - 350,000.00 | 3.7% but not less than \$9,750 |
| 350,000.01 - 550,000.00 | 3.2% but not less than \$12,950 |
| 550,000.01 - 1,000,000.00 | 2.9% but not less than \$17,600 |
| 1,000,000.01 and higher | 2.6% but not less than \$29,000 |

^{*}Claim Range - based on gross loss

NFIP ADJUSTER FEE SCHEDULE GUIDANCE

o Gross Loss

Gross loss means the agreed cost to repair or replace before the following is applied:

- depreciation (recoverable or non-recoverable)
- policy deductible(s)
- salvage buy-back

The gross loss shall not exceed the following policy limitations:

- Building and personal property policy limits stated in the Declarations Page
- Program Limits building and/or personal property
- Special Limits (\$2,500)
- Loss Avoidance Measures for Sandbags, Supplies, and Labor (\$1,000)
- Property Removed to Safety (\$1,000)

- Pollution Damage General Property form (\$10,000)
- Policy Exclusions

Claim Withdrawn

- Fee \$115 Occurs when a policyholder withdraws a claim after the NFIP Direct or WYO carrier (or the WYO carrier's service provider/vendor) assigns the claim to an adjusting firm AND before the adjusting firm conducts the inspection.
- Once the adjuster inspects the loss the adjuster is required to provide a full report and bill as a CWOP.
- When a policyholder withdraws or fails to pursue a claim after an adjuster prepares an estimate, the adjuster is paid the CWOP fee. The balance of the adjuster fee is eligible to be paid as a SALAE Type 2 after a withdrawal letter is issued, or in the case of failing to pursue, an appropriate denial letter for failing to comply with requirements in case of loss, to submit a proof of loss within 60 days.

Example:

Adjuster inspects and prepares an estimate to repair for \$1,500. The eligible fee is \$950. The policyholder withdraws the claim after the estimate is prepared. The claim is closed without payment and the adjuster is eligible to receive the \$470 CWOP fee. The balance (\$950 - \$470) \$480 is eligible to be paid as a SALAE Type 2.

Closed Without Payment (CWOP)

Fee \$470 - Must include an adjuster site visit/inspection with the policyholder or their representative, photographs, and completed required forms.

- Less Than Deductible Invoice the claim based on the gross estimate before
 application of depreciation (recoverable or non-recoverable) and the deductible, subject to
 policy limits, special limits, and exclusions.
- *No Coverage* When it is determined that no claim payment is due, e.g., the damage was not caused by flood or the damaged property is not covered by the policy, close the file as a CWOP. The adjuster's narrative report must contain sufficient explanation and documentation of the facts regarding the reason no payment is due.
- Telephone Contact Only Fee \$115 Invoice at the Erroneous Assignment or Claim Withdrawn rate.

Erroneous Assignment

Fee \$115 - Occurs when a loss is assigned to more than one adjuster or more than one adjusting firm. The adjuster removed from the claim will receive a fee based on an erroneous assignment.

Requests for Additional Payment

The adjuster is paid the **greater** of the following:

- The CWOP fee of \$470; or
- The difference between the paid adjusting fee at the time the claim was closed and the new revised fee for the entire revised claim.

A – 2 JUNE 2023 EDITION

The NFIP will not consider supplemental billings for inadequate or incorrect scope of repairs or avoidable estimating errors. The NFIP will consider supplemental billing for hidden or progressive flood related damage as appropriate.

Example #1:

- Building Limit \$250,000; Personal Property Limit \$100,000
 - Original claim adjustment before application of depreciation and deductible:

Building \$180,000 Personal Property \$70,000

Fee: Total billable/gross claim $$180,000 + $70,000 = $250,000 \times 3.9\% = $7,250.00$ original claim payable fee.

 Revised claim adjustment (includes original claim) before application of depreciation and deductible:

Building \$240,000 Personal Property \$95,000

Fee: Total revised billable/gross claim $$240,000 + $95,000 = $335,000 \times 3.7\% = $12,395.00$ minus previous paid fee of \$7,250 = \$5,145.00 supplemental payable fee

Example #2:

- Building Limit \$250,000 and Personal Property Limit \$100,000
 - Original claim adjustment before application of depreciation and deductible:

Building \$165,000 Personal Property \$50,000

Fee: Total billable/gross claim \$165,000 + \$50,000 = \$215,000 x 3.9% = \$8,385.00 payable fee.

 Revised claim adjustment (includes original claim) before application of depreciation and deductible:

Building \$170,000 Personal Property \$55,000

Fee: Total billable/gross claim \$170,000 + \$55,000 = \$225,000 x 3.9% = \$8,775 minus previous paid fee of \$8.385 = \$390.

The adjuster in this instance would receive the CWOP fee of \$470, which is greater.

State Taxes

The Texas tax authorities determined that Texas sales tax on insurance services is applicable to all fees paid by WYO Companies to claims adjusters, and/or adjusting firms, for handling NFIP claims in Texas. FEMA will reimburse the expense. Invoices on claims adjusted in Texas requires the inclusion of sales tax at the appropriate sales tax rate.

FEMA will not reimburse state sales tax in any other state or territory.

IMPORTANT: The NFIP, through the WYO Companies and NFIP Direct, reserves the right to withhold compensation and reduce the amount of compensation, on adjustment work deemed:

- a. Not to comply with NFIP standards.
- b. Improperly prepared, requiring the claim to be substantially readjusted.
- c. Not timely adjusted, requiring reassignment.

Increased Cost of Compliance (ICC) Fee Schedule

For ICC Claims with Dates of Loss on or after October 1, 2022

| Claim Range | Fee |
|-------------------------------|----------|
| Erroneous Assignment | \$90.00 |
| Closed Without Payment (CWOP) | 345.00 |
| .01 - \$1,000.00 | 460.00 |
| 1,000.01 – 2,500.00 | 655.00 |
| 2,500.01 – 5,000.00 | 770.00 |
| 5,000.01 – 7,500.00 | 885.00 |
| 7,500.01 – 10,000.00 | 1,000.00 |
| 10,000.01 – 15,000.00 | 1,150.00 |
| 15,000.01 – 25,000.00 | 1,305.00 |
| 25,000.01 – 30,000.00 | 1,535.00 |

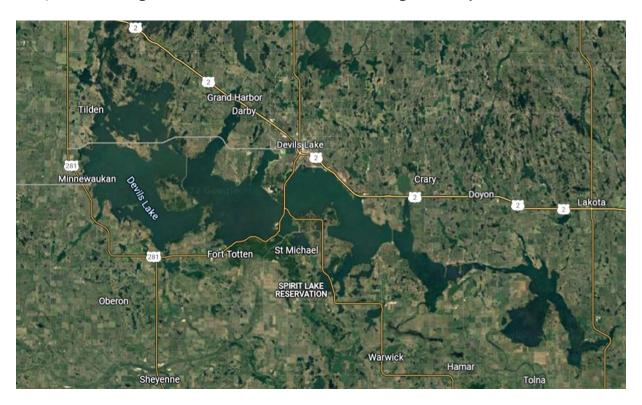
IMPORTANT: The NFIP, through the WYO Companies and NFIP Direct, reserves the right to withhold compensation and reduce the amount of compensation, on adjustment work deemed:

- a. Not to comply with NFIP standards.
- b. Improperly prepared, requiring the claim to be substantially readjusted.
- c. Not timely adjusted, requiring reassignment.

A – 4 JUNE 2023 EDITION

APPENDIX B: FEMA Policy Guidance for Closed Basin Lakes

FEMA worked with Tribal, State, and local officials around Devils Lake, North Dakota to develop a comprehensive long-term solution to the continuous flooding caused by this closed basin lake.



A "closed basin lake" is a natural lake from which water leaves primarily through evaporation and whose surface area now exceeds or has exceeded one square mile at any time in the recorded past. Most of the nation's closed basin lakes are in the western half of the United States, where annual evaporation exceeds annual precipitation and where lake levels and surface areas are subject to considerable fluctuation due to wide variations in the climate. These lakes may overtop basin divides on occasion. Because of the unique type of flooding, special policy and procedural considerations are warranted.



Federal Emergency Management Agency

Washington, D.C. 20472

AUG 13 1999

MEMORANDUM FOR: Regional Directors

Regions I-X

ATTENTION Mitigation Division Directors

FROM: James L. Witt

Director

SUBJECT: Policy Guidance for Closed Basin Lakes

The Federal Emergency Management Agency (FEMA) has been working with Tribal, State and local officials around Devils Lake, North Dakota to develop a comprehensive long term solution to the continuous flooding caused by this closed basin lake. The purpose of this memorandum is to establish a national policy for closed basin lakes, drawing from our experience in North Dakota. This document is intended to create a policy and procedural framework for the combining of resources (insurance, mitigation grant programs and other Federal, State and local programs) to contribute to a comprehensive unified solution to any closed basin lake flooding problem.

For the purpose of this guidance, a "closed basin lake" is a natural lake from which water leaves primarily through evaporation and whose surface area now exceeds or has exceeded one square mile at any time in the recorded past. Most of the nation's closed basin lakes are in the western half of the United States, where annual evaporation exceeds annual precipitation and where lake levels and surface areas are subject to considerable fluctuation due to wide variations in the climate. These lakes may overtop basin divides on occasion. Because of the unique type of flooding, special policy and procedural considerations are warranted.

The NFIP has amended the Standard Flood Insurance Policy to address the closed basin lake continuous flooding circumstance. An endorsement has been added to all policies allowing policyholders to file a total loss claim for an insured building that is actually damaged or under imminent threat of flooding, without the requirement for the building to be continuously inundated for 90 days. The claim payment, less salvage value, must be used by the policyholder to relocate their structure to a site outside the area subject to flooding. This special flood prone area around closed basin lakes will be referred to in this policy guidance and on Flood Insurance Rate Maps (FIRMs) as an Area of Special Consideration (ASC). The insurance claim provision, which may be used in conjunction with FEMA's Hazard Mitigation Grant Program (HMGP) and/or Flood Mitigation Assistance (FMA) Program, provides the means for homeowners and commercial business interests to relocate outside the ASC--thereby affording the community and its residents a permanent means of eliminating future flood losses. The success of this strategy relies on the cooperation and commitment of State, Tribal and local government as well as business interests in the area. As explained in sections to follow, the relocation assistance provided by FEMA under the insurance policy endorsement and acquisition assistance provided by FEMA through the HMGP or FMA

B – 2 JUNE 2023 EDITION

programs must be joined by specific land use measures adopted and enforced by the State, Tribal, and local governments. These measures are intended to reinforce and ensure a permanent solution to the lake flooding.

FEMA's Regional Directors shall determine that the following requirements are satisfied before policyholders can qualify for insurance claim benefits under the closed basin lake flood insurance policy endorsement:

General Conditions:

- I. In order for a community or area to begin the process of being designated a "closed basin lake," and in order for homeowners and commercial interests to be eligible for a total loss claim under the closed basin lake flood insurance policy endorsement, the community, county, or other local jurisdiction must request this designation in writing to the FEMA Regional Director, through the State NFIP Coordinating Agency.
- 2. If the Regional Director concurs that a "closed basin lake" flooding condition exists, then he or she will forward their written recommendation to FEMA's Mitigation Directorate, Technical Services Division, that the FIRM be revised to include an ASC.
- 3. FEMA's Mitigation Directorate will establish elevation levels at which flooding may occur and notify the community in writing with this information. The purpose of this written notification is to expedite the community's ability to establish a temporary building moratorium. FEMA will also publish the ASC elevation in local newspapers to assist in the efforts to inform the public. Subsequently, FEMA will revise and publish a FIRM, which depicts areas subject to continuous flooding (the ASC). This published area will take into consideration United States Army Corps of Engineers (USACE) certified flood control projects and otherwise rectified flood control projects designed to prevent future flooding. FEMA will, upon request from the appropriate land use jurisdiction, amend the ASC to remove areas protected by the construction of additional certified flood control projects.
- 4. State, Tribal, and local governments will conduct a risk assessment that: (a) identifies the number of structures at risk around the lake within the published ASC; (b) provides the current elevation of these structures and an assessment of insurance coverage; (c) identifies properties that have received previous flood insurance claim payments; and (d) identifies any new or ongoing construction within the published ASC. FEMA will provide technical assistance for the conduct of the risk assessment. Further, funding through the FMA Program's Technical Assistance and Planning Grants, as well as through the five percent set- aside for State initiatives under the HMGP, may be used to support this assessment. The results of the assessment will provide the technical foundation for a plan defining the actions that will implement a long-term solution to the closed basin lake flooding.
- 5. The FEMA Regional Director must determine and notify the State, Tribal, and local governments that they are in compliance with all of the requirements necessary for property owners to claim insurance benefits under the closed basin lake flood insurance policy endorsement. Within this notification will be the flood insurance purchase date for property

owners. The FEMA Regional Director, in consultation with the Administrator of the Federal Insurance Administration, will establish this date, from which property owners must have purchased and maintained flood insurance coverage, in order to be eligible for payments under the endorsement.

State Government:

The State and FEMA will work together to develop and enter into an agreement, prior to the provision of insurance claim payments, that articulates the actions the State will take to contribute to a permanent solution to the closed basin lake flooding problem. Commitments in this agreement must be reflected in future FEMA/State agreements for Presidential disaster declarations. A critical component of this agreement will be the State's acknowledgement that relocation and acquisition of structures and property in the ASC may become a priority use of HMGP funds. FMA grants for this area may also be used to advance a permanent solution to the flooding. Use of these programs will enable the State, in conjunction with local communities, to move forward to effect the acquisition of property that becomes available as residents relocate their homes to higher ground.

Tribes and Local Governments:

FEMA's new insurance endorsement can only be implemented if the tribe or local government:

- 1. Participates in the NFIP; and
- 2. Develops, adopts, and enforces a permanent land use ordinance, or a temporary moratorium for a period not to exceed six months to be followed by a permanent land use ordinance, prohibiting the construction of any residential or commercial buildings within The only buildings the ordinance or temporary moratorium will allow on any portion of property within the ASC are certain, simple agricultural and recreational structures (see section l(b) of Attachment 1 -Sample Closed Basin Lake Deed Restriction or section 2(b) of Attachment 2 - Sample Closed Basin Lake Conservation Easement). If any of these allowable structures are insurable buildings under the NFIP and are insured under the NFIP, they will not be eligible for the benefits of this endorsement. If a USACE certified flood control project or otherwise certified flood control project later protects the property, FEMA will, upon request from the appropriate land use jurisdiction, amend the ASC to remove areas protected by those projects. The restrictions of the permanent land use ordinance or temporary moratorium will then no longer apply in areas removed from the ASC. The community must agree to declare to FEMA any violations of this ordinance so that provisions of Section 1316 of the National Flood Insurance Act of 1968 can be used to deny insurance to any structure constructed within the ASC in violation of this ordinance.
- 3. In addition, the local government or tribe must agree to notify, in writing by "certified mail/return receipt requested," all owners of structures within the ASC. The notification must inform property owners of the requirement that flood insurance must be purchased by the date specified by the FEMA Regional Director and maintained continuously thereafter,

B – 4 JUNE 2023 EDITION

in order to be eligible for the opportunity to receive a claim payment in accordance withthe new endorsement process.

4. The local government or tribe must also agree to maintain any property acquired with FEMA grant funds as open space (as defined in Sections I(a) and (b) of Attachment 1 - Sample Closed Basin Lake Deed Restriction, and as defined in Sections 2(a) and (b) of Attachment 2 - Sample Closed Basin Lake Conservation Easement). The local or tribal government must further agree to hold, manage and enforce all property protected by easements, unless the property with the easement is donated by the owner to a non-profit land trust organization.

Property Owners:

Property owners who become eligible for the new insurance endorsement must agree to relocate their structure outside the ASC. Property owners have several options concerning the disposition of their vacated land located in the ASC. They can either:

- 1. Donate vacated property to the local government or a land use management organization that will deed-restrict it, for as long as it is within the ASC, for open space uses only [see Attachment 1 Sample Closed Basin Lake Deed Restriction, especially sections l(a) and l(b) for definition of open space uses]; or
- 2. Establish an easement on the property that permits only certain agricultural or recreational uses, and continue to use it for one of these exclusive purposes for as long as the property is within the ASC [see Attachment 2 Sample Closed Basin Lake Conservation Easement, especially sections 2(a) and 2(b) for definition of these uses]; or
- 3. Apply to the local government and the State to have the land acquired through the HMGP FMA programs. This option would require an easement or deed restriction in perpetuity regardless of future certified flood control projects.

In any case, an easement or deed restriction must be in place prior to the approval of any insurance claim under the endorsement. Once approved, an advance payment of 60 percent will be provided, with the remainder payable upon the completion of the relocation.

SUMMARY:

FEMA's Regional Directors are responsible for implementing this "closed basin lake" policy and for ensuring that States, Tribal and local governments within the region are aware of the policy. FEMA's Office of Public Affairs, in conjunction with Regional Public Affairs Officers, will assist the regions in this regard. If the Regional Director determines that the local government or tribe has established new building restrictions as detailed above, and determines that the State is providing the support needed to eliminate future flood losses, then FEMA can agree to exercise the endorsement provision for eligible flood insurance policy holders and begin paying total loss claims when insured property owners' structures are **actually damaged or under imminent threat of flooding.**

| Attachments: |
|---|
| |
| Sample Closed Basin Lake Deed Restriction |
| Sample Closed Basin Lake Deed Restriction Sample Closed Basin Lake Conservation Easement |
| |
| |
| |
| |
| |
| |
| |
| |
| |
| |
| |
| |
| |
| |
| |
| |
| |
| |
| |
| |
| |
| |
| |
| |
| |
| |
| |
| |
| |
| |
| |
| |
| |
| |
| |
| |
| |
| |
| |
| |

B – 6 JUNE 2023 EDITION

SAMPLE

CLOSED BASIN LAKE DEED RESTRICTION FOR USE WITH NATIONAL FLOOD INSURANCE PROGRAM ENDORSEMENT

WHEREAS, under the National Flood Insurance Act of 1968, as amended, the Director of the Federal Emergency Management Agency (FEMA) is authorized to establish and carry out a National Flood Insurance Program which enables interested persons to purchase insurance against loss resulting from physical damage to or loss of real property or personal property related thereto arising from any flood occurring in the United States;

WHEREAS, under the authority of this Act, the Director has promulgated regulations at 44 C.F.R. § 6I, App. A(I), A(2), and A(3), which define the scope of coverage provided to policyholders by the standard flood insurance policy;

WHEREAS, FEMA has promulgated an endorsement to the scope of coverage which allows for expedited claim payments for those individuals who are subject to continuous lake flooding in closed basin lakes;

WHEREAS, the [local community, tribe, or conservation organization] (Transferee) has agreed that it is necessary in order to promote the public interest for the purposes provided in the Act to acquire title in order to restrict the use of the land;

WHEREAS, the terms of the endorsement, promulgated under 44 C.F.R. § 61.13(d), require that the Transferee agree to conditions which are intended to restrict the use of the land to open space [in perpetuity (where State law permits)] or in accordance with the conditions specified in Section 2. <u>Terms</u>, below, in order to prevent property loss, and protect and preserve natural floodplain values; and

WHEREAS, the [State] authorizes restrictions on the use of property [in perpetuity (where State law permits)] under the provisions of [appropriate State statute];

NOW, THEREFORE, this agreement is made subject to the following terms and conditions:

- I. <u>Terms and Conditions.</u> These restrictions shall apply to all portions of the property that areat risk of flooding within the Area of Special Consideration (ASC) and, pursuant to the terms of the endorsement as set forth at 44 C.F.R. § 61, App. A, as it reads now and may be amended in the future, the following conditions and restrictions shall apply to each property described in the attached deed and acquired by the Transferee:
 - (a) <u>Compatible uses.</u> The land shall be used only for purposes compatible with openspace, or recreational uses; in general, such uses include parks for outdoor recreational activities, nature reserves, unimproved pervious parking lots, cultivation, and grazing.

- (b) <u>Structures.</u> Only the following structures or improvements shall be erected on the property. All structures must meet NFIP requirements for wet-floodproofing (or dryfloodproofing or elevation, where practicable), pursuant to 44 C,F.R. § 60.3:
 - (i.) simple agricultural structures used exclusively for agricultural purposes in connection with the production, harvesting, storage, drying, or raising of agricultural commodities, including livestock, and limited to the following:
 - (a) General purpose barns for the temporary feeding of livestockwhich are open on at least one side;
 - (b) Pole frame buildings with open or closed sides used exclusively for storage of farm machinery and equipment, and related agricultural items; and
 - (c)Steel grain bins and steel frame corn cribs.
 - (ii.) Simple recreational structures such as open bleachers and docks.
- (c) <u>Duration</u>. The restrictions on the use of the property shall last [in perpetuity (where State law permits)], or until a United States Army Corps of Engineers (USACE) certified flood control project or other certified flood control project is in place and certified by the USACE as protecting the land from flooding. If a USACE project terminates the deed restrictions, then all of its terms and conditions, including building restrictions, will no longer apply.
- (d) <u>Transfer.</u> The Transferee agrees that **it** shall convey any interest in the property only with prior approval of the Regional Director of FEMA and only to another public entity or to an organization qualified under Section 170(h) of the Internal Revenue Code of 1954, as amended, and applicable regulations promulgated thereunder. However, the Transferee may convey a lease to a private individual or entity for purposes compatible with the uses described in Paragraph 1(a), above, including agriculture, with the prior approval of the Regional Director.

The Transferee may convey title, an easement, license, lease, or other interest in the land. Such conveyance, whether implied or express, shall be subject to all conditions and restrictions described herein, which shall run with the land [in perpetuity (where State law permits], or in accordance with the terms specified in section (c) above.

If title to the property is transferred to a public entity other than a qualified state or federal agency with a conservation mission, it must be conveyed subject to a Conservation Easement that shall be recorded with the deed and shall incorporate all terms and conditions set forth herein, including the easement holder's responsibility to enforce the easement. This shall be accomplished by one of the following means:

(i) the Transferee shall convey, in accordance with section (d), above, a conservation easement to someone other than the new title holder, or

B – 8 JUNE 2023 EDITION

- (ii) at the time of title transfer, the Transferee shall retain such conservation easement, and record it with the deed.
- 2. <u>Inspection.</u> FEMA, its representatives, and assigns, including [State agency], shall have the right to enter upon the property, at reasonable times and with reasonable notice, for the purpose of inspecting the property to ensure compliance with the terms of the agreement.
- 3. <u>Monitoring and Reporting.</u> Every two (2) years on October 1st, the Transferee shall submit to FEMA a report certifying that the property continues to be maintained consistent with the provisions of this agreement.
- 4. <u>Enforcement.</u> If the subject property is not maintained according to the terms of this agreement, the transferee is responsible for taking measures to bring the property back into compliance.
 - (a) If the Transferee fails to demonstrate a good faith effort to come into compliance with the terms of the agreement, FEMA shall take action to correct the violation.
 - (b) FEMA, its representatives and assigns may enforce the terms of the agreement by taking any measures it deems appropriate, including, but not limited to, the following:
 - (i) requiring a transfer of title in accordance with Paragraph 1(e). The Transferee shall bear the costs of bringing the property back into compliance with the terms of the agreement; or
 - (ii) bringing an action at law or in equity in a court of competent jurisdiction.
- 5. <u>Severability.</u> Should any provision of this agreement or the application thereof to any person or circumstance be found to be invalid or unenforceable, the rest and remainder of the provisions of this agreement and their application shall not be affected and shall remain valid and enforceable.

| [Signed by Transferor(s) and Transfered law.] | e, witnesses and notarization in accordance with local |
|---|--|
| Signature Transferor (Property owner) | Date |
| | |

Printed or Typed Name of Transferor

| Signature Transferee (community or tribe) | Data | |
|---|------|--|
| Signature Transferee (community or tribe) | Date | |
| Printed or Typed Name of Transferee | | |
| | | |
| | | |
| | | |
| | | |
| | | |
| | | |
| | | |
| | | |
| | | |
| | | |
| | | |
| | | |
| | | |
| | | |
| | | |
| | | |
| | | |
| | | |

B – 10 JUNE 2023 EDITION

SAMPLE

CLOSED BASIN LAKE CONSERVATION EASEMENT FOR USE WITH NATIONAL FLOOD INSURANCE PROGRAM ENDORSEMENT

WHEREAS, under the National Flood Insurance Act of 1968, as amended, the Director of the Federal Emergency Management Agency (FEMA) is authorized to establish and carry out a 'National Flood Insurance Program which enables interested persons to purchase insurance against loss resulting from physical damage to or loss of real property or personal property related thereto arising from any flood occurring in the United States;

WHEREAS, under the authority of this Act, the Director has promulgated regulations at 44 C.F.R. § 61, App. A(1), A(2), and A(3), which define the scope of coverage provided to policyholders by the standard flood insurance policy;

WHEREAS, FEMA has promulgated an endorsement to the scope of coverage which allows for expedited claim payments for those individuals who are subject to continuous lake flooding in closed basin lakes;

WHEREAS, the [local community, tribe, or conservation organization] (Transferee) has agreed that it is necessary in order to promote the public interest for the purposes provided in the Act to acquire a conservation easement to this certain real property owned by the individual property owner (Transferor) in order to restrict the use of the land;

WHEREAS, the terms of the endorsement, promulgated under 44 C.F.R. § 61.13(d), require that the Transferor and (Transferee) agree to conditions which are intended to restrict the use of the land to open space [in perpetuity (where State law permits)], or in accordance with the conditions specified in Section 2, <u>Terms</u>, below, in order to prevent property loss, and protect and preserve natural floodplain values; and

WHEREAS, the [State] has also recognized the need to preserve the natural and open condition of the land and so authorizes conveyance of an easement under the provisions of [appropriate State statute];

NOW, THEREFORE, the Transferor, for and in consideration of the opportunity to receive the benefit of an endorsement to their standard flood insurance policy, does transfer and convey to the Transferee a conservation easement [in perpetuity (where State law permits)], or in accordance with the conditions specified in Section Two, <u>Terms</u>, below. The property is situated in the [Village/City/County], County of [county], State of [state] and the legal description is included in Attachment A.

1

- 1. <u>Purpose.</u> This transfer of a conservation easement is made for conservation purposes in 'order to restrict the use of the land to open space.
- 2. <u>Terms and conditions.</u> In order to accomplish the purposes of this easement (which shall apply to all portions of the property that are at risk of flooding within the Area of Special Consideration (ASC) and shall run with the land) and, pursuant to the terms of the endorsement as set forth in 44 C.F.R. 61, App. A, as it reads now and may be amended in the future, the following conditions and restrictions shall apply:
 - (a) <u>Compatible uses.</u> The land shall be used only for purposes compatible with open space, or recreational uses; in general, such uses include parks for outdoor recreational activities, nature reserves, unimproved pervious parking lots, cultivation, and grazing.
 - (b) <u>Structures</u>. Only the following structures or improvements shall be erected on the property. All structures must meet NFIP requirements for wet-floodproofing (or dryfloodproofing or elevation, where practicable), pursuant to 44 C.F.R. § 60.3:
 - (i.) simple agricultural structures used exclusively for agricultural purposes in connection with the production, harvesting, storage, drying, or raising of agricultural commodities, including livestock, and limited to the following:
 - (a) General purpose barns for the temporary feeding of livestock which are open on at least one side;
 - (b) Pole frame buildings with open or closed sides used exclusively for storage of farm machinery and equipment, and related agricultural items; and
 - (c) Steel grain bins and steel frame com clibs.
 - (ii.) Simple recreational structures such as open bleachers and docks.
 - (c) <u>Duration</u>. The easement shall remain in place [in perpetuity (where State law permits)], or until a United States Army Corps of Engineers (USACE) certified flood control project or other certified flood control project is in place and certified by the USACE as protecting the land from flooding. If a USACE project terminates this easement, then all of its terms and conditions, including building restrictions, will no longer apply.
 - (d) <u>Transfer.</u> The Transferee agrees that it shall convey the easement only with prior approval by the FEMA Regional Director. The easement may be transferred only to someone other than the title holder and only to another public entity or to an organization

2

B – 12 JUNE 2023 EDITION

qualified under Section 170(h) of the Internal Revenue Code of 1954, as amended, and applicable regulations promulgated thereunder, and authorized to acquire and hold conservation easements.

The Transferor may convey title, an easement, license, lease, or other interest in the land. Such conveyance, whether implied or express, shall be subject to all conditions and restrictions described herein, which shall run with the land [in perpetuity (where State law permits)], or in accordance with the terms specified in section (c) above.

- 3. <u>Inspection.</u> The Transferee and FEMA, its representatives, and assigns shall have the rightto enter upon the property, at reasonable times and with reasonable notice, for the purpose of inspecting the property to ensure compliance with the terms of the easement.
- 4. Monitoring and Reporting. Every two (2) years on October 1st, the Transferee shall submit to the FEMA Regional Director a report certifying that the Transferee has inspected the subject property within the month preceding the report, and that the property continues to be maintained consistent with the provisions of the easement.
- 5. Enforcement. If the subject property is not maintained according to the terms of the easement, FEMA, its representatives, and assigns and the Transferee are responsible for taking measures to bring the property back into compliance. However, they may require financial reimbursement from the entity responsible for the violation for any associated costs.
 - (a) The Transferee will notify the title holder (Transferor) of the violation in writing and advise the title holder that it has 60 days to correct the violation. At the same time, the transferee shall notify FEMA of the violation.
 - (b) If the title holder fails to demonstrate a good faith effort to come into compliance with the terms of the easement within the 60-day period, the Transferee shall take action to correct the violation.
 - (c) FEMA may enforce the terms of the easement by taking any measures it deems appropriate, including but not limited to the following:
 - (i) requiring transfer of the conservation easement in accordance with Paragraph 2(d), or;
 - (ii) bringing an action at law or in equity in a court of competent jurisdiction.
- 6. <u>Severability.</u> Should any provision of this easement, or the application thereof to any person or circumstance, be found to be invalid or unenforceable, the rest and remainder of the provisions of this easement and their application shall not be affected and shall remain valid and enforceable.

The Transferee accepts the easement and this document, and agrees to monitor the use of the land and enforce the provisions of the easement. Upon execution of this easement by the parties, the Transferee will officially record the easement.

3

| Signature Transferor (Property owner) | Date |
|---|------|
| | |
| Printed or Typed Name of Transferor- | |
| | |
| Signature Transferee (community or tribe) | Date |
| | |
| | |
| Printed or Typed Name of Transferee | |
| | |
| | |
| | |
| | |
| | |
| | |
| | |
| | |
| | |
| | |
| | |
| | |
| | |
| | |

B – 14 JUNE 2023 EDITION

APPENDIX C: FEMA Claims Forms for Adjusters and Policyholders

Adjusters and policyholders use these forms during the flood insurance claims process.

Adjuster forms are located here: https://www.fema.gov/flood-insurance/find-form/adjusters

Policyholder forms are located here: https://www.fema.gov/flood-insurance/find-form/policyholders

Please note that several of these forms allow you to fill out the forms electronically. Accordingly, it may be necessary to download those forms instead of opening them in a web browser. To do this, download the form and save a copy to your computer, then open the form in the most recent version of Adobe Reader or Adobe Acrobat Pro.

Some of the forms are not able to be previewed in Microsoft Edge, but are viewable in Firefox.

Only the fillable pages of the forms are shown in this appendix.

Click on the image of each form to go to the online version.

JUNE 2023 EDITION C – 1

Adjuster's Preliminary Report, FF-206-FY-21-146

This form is used by the adjuster to report information to the NFIP-SO for setting services and initial claims.

| Adjusters use this form to repor Preliminary Report be received | | | | Cabiogation | | | APDA |
|--|--|--|---|--|--|---|--|
| | within 15 days of assignmen | | serves and ir | nitial claims r | eporting. NOTE: Th | e NFIP requires t | hat a |
| Policynoider information | Add third-party representativ | | Insurer info | ormation | | | |
| Policyholder (primary): | | | Insurer: | | | EDN: | |
| Policyholder (additional): | | | Policy #: | | Claim #: _ | | |
| Property address: | State: 37D | | Adjuster: | | | _ File #: | |
| City: Mailing address: | State: ZIP | : sproperty. | Adjusting fir Mailing add | | | | |
| City: | State: ZIP | | City: | | Sta | ate: ZIP: | |
| Phone #1: | Phone #2: | | Phone #1: | | Phone # | | |
| Email: | | | Email: | | | | |
| Comments: | | | Comments: | | | | |
| Insurance information 🔲 🖯 | ther perils or insurance invol | ved (if so, e | xplain in Adji | uster's Repor | t) | | |
| Flood program type: Regular pr | | | Coverage ty | • | Coverage | Rese | erve |
| SFIP policy type: | | | A - Building F | | \$ | \$ | |
| Term: | O: | Coverage | B - Personal | Property | \$ | \$ | |
| | | | | | | | |
| Property risk information | Add comments | | | | | | _ |
| | | | | ership verified | | t flood zone: | • |
| Building type: | | | | | | | |
| Occupied by: | | | Buildi Unde | - | | . % over water: | |
| | | | Unde | r construction | n: 🔃 🔽 Const. | status: | v |
| Foundation type: | First floor height: | ft. | ▼ Unde | r constructior l openings: | n: Const. No. of | | |
| Occupied by: Foundation type: Construction type: Number of floors in building (exc | cluding basement/enclosure) |):L | Unde Flood in. Flood owest machi | r constructior l openings: proofed: nery & equip | Const. No. of Floodp | status: flood openings: roofing certificate Floor numbe | er: |
| Foundation type: Construction type: Number of floors in building (exc If multi-floor building, floor numb | cluding basement/enclosure) ber occupied by policyholder: |):L. | Under Flood in. Flood owest machi | r constructior l openings: proofed: nery & equip nal property: | Const. No. of the property of | status: flood openings: roofing certificate Floor numbe | er: |
| Foundation type: Construction type: Number of floors in building (exo If multi-floor building, floor numb If mixed-use occupancy, approx | cluding basement/enclosure) ber occupied by policyholder: kimate percentage residentia |): L: : L: :: N/A T | Under Flood in. Flood owest machi owest persor ype of persor | r construction l openings: lproofed: nery & equipted nal property: nal property: | Const. No. of the Floodpoint | status: flood openings: roofing certificate Floor numbe Floor numbe Other than hou | er:sehold |
| Foundation type: Construction type: Number of floors in building (exourned) If multi-floor building, floor number of coupancy, approx Substantial improvements after | cluding basement/enclosure) ber occupied by policyholder: kimate percentage residentia FIRM date (if yes, explain be |): L: : L: :: N/A T | Unde Flood in. Flood owest machi owest persor ype of persor es No P | r constructior l openings: lproofed: nery & equipinal property: nal property: rior flood loss | Const. No. of Floodpment: Household (if yes, explair | status: flood openings: roofing certificate Floor numbe Floor numbe Other than hou | er: er: sehold |
| Foundation type: Construction type: Number of floors in building (exc If multi-floor building, floor numb If mixed-use occupancy, approx Substantial improvements after Nearest body of water to insured | cluding basement/enclosure) ber occupied by policyholder: kimate percentage residentia FIRM date (if yes, explain be d property: |): L: : L: :: N/A T | Unde Flood in. Flood owest machi owest persor ype of persor es No P | r constructior l openings: lproofed: nery & equipinal property: nal property: rior flood loss | Const. No. of the Floodpoint | status: | er: er: sehold |
| Foundation type: Construction type: Number of floors in building (exc If multi-floor building, floor numb If mixed-use occupancy, approx Substantial improvements after Nearest body of water to insured Date and time information | cluding basement/enclosure) ber occupied by policyholder: kimate percentage residentia FIRM date (if yes, explain be d property: Add comments |): L: : L: :: N/A T | ▼ Unde ▼ Flood in. Flood owest machi owest persor ype of perso es □ No P D | r construction openings: proofed: nery & equip nal property: nal property: rior flood loss bistance from | Const. No. of the Floodpoint | status: flood openings: roofing certificate Floor numbe Other than hou below): Feet | er: er: sehold |
| Foundation type: Construction type: Number of floors in building (exclif multi-floor building, floor number of secupancy, approximate substantial improvements after Nearest body of water to insured to the secupancy of the secupancy of the secupancy of the secupancy approximation of the secupancy of the secupancy approximation of the secupancy of the securancy of the secupancy o | cluding basement/enclosure) ber occupied by policyholder: kimate percentage residentia FIRM date (if yes, explain be d property: Add comments FIRM status: |): L: : L: :: N/A T | ▼ Under ▼ Flood in. Flood owest machi owest persor ype of persor es □ No P □ | r construction openings: lproofed: nery & equipi nal property: nal property: Prior flood loss bistance from | Const. No. of the Floodpoint | status: flood openings: roofing certificate Floor numbe Other than hou helow): Yee Feet | er: er: sehold |
| Foundation type: Construction type: Number of floors in building (exclif multi-floor building, floor number of multi-floor building, floor number of coupancy, approximate steep of the floor of the f | cluding basement/enclosure) ber occupied by policyholder: cimate percentage residentia FIRM date (if yes, explain be d property: Add comments FIRM status: Building age (years): |): L: : L: :: N/A T | ▼ Unde ▼ Flood in. Flood owest machi owest persor ype of perso es □ No P D | r construction openings: lproofed: nery & equipi nal property: nal property: Prior flood loss bistance from | Const. No. of the Floodpoord Flo | status: flood openings: roofing certificate Floor numbe Other than hou below): Feet | er: er: sehold |
| Foundation type: Construction type: Number of floors in building (exclif multi-floor building, floor number of substantial improvements after of water to insure of the multi-floor of multi-floor of construction: Date of construction: Date of occupancy: | cluding basement/enclosure) ber occupied by policyholder: kimate percentage residentia FIRM date (if yes, explain be d property: Add comments FIRM status: Building age (years): Occupied (years): |): L: : L: :: N/A T | ▼ Under ▼ Flood in. Flood owest machi owest persor ype of persor es □ No P □ | r construction openings: lproofed: nery & equipi nal property: nal property: Prior flood loss bistance from | Const. No. of the Floodpoord Flo | status: flood openings: roofing certificate Floor numbe Floor numbe Other than hou n below): Yee Feet ssigned: ontacted: | er: er: sehold |
| Foundation type: Construction type: Number of floors in building (exclif multi-floor building, floor numblif mixed-use occupancy, approx Substantial improvements after Nearest body of water to insured Date and time information Date of FIRM: Date of construction: Date of occupancy: Cause of flood loss information | cluding basement/enclosure) ber occupied by policyholder: kimate percentage residentia FIRM date (if yes, explain be d property: Add comments FIRM status: Building age (years): Occupied (years): |):Li :Li II:N/AT Delow):Ye | ▼ Unde ▼ Flood in. Flood owest machi owest persor ype of perso es □ No P □ | r construction openings: iproofed: nery & equipi nal property: rior flood loss ibistance from f loss: | Const. No. of the Floodpoint | status: flood openings: roofing certificate Floor numbe Floor numbe Other than hou n below): Yee Feet ssigned: ontacted: | : v:r: sehold |
| Foundation type: Construction type: Number of floors in building (exclif multi-floor building, floor number of floors in building (exclif multi-floor building, floor number of floor insured the floor of floo | cluding basement/enclosure) ber occupied by policyholder: kimate percentage residentia FIRM date (if yes, explain be d property: Add comments FIRM status: Building age (years): Occupied (years): on Add comments |):L; :Li: | ■ Unde ■ Flood in. Flood owest machi owest persor ype of perso es □ No P □ □ □ □ Date o Time o undation: | r construction openings: iproofed: nery & equipi nal property: rior flood loss ibistance from f loss: | Const. No. of the Floodpoord Flo | status: flood openings: roofing certificate Floor numbe Floor numbe Other than hou n below): Yee Feet ssigned: ontacted: | : v:r: sehold |
| Foundation type: Construction type: Number of floors in building (exclif multi-floor building, floor number of multi-floor building, floor number of excupancy, approximate approximation for multi-floor building, floor number of substantial improvements after of the excupancy of water to insure of the excupancy of flood loss information for the excupancy: Cause of flood loss information was there a general and tempo of potential flood-in-progress: | cluding basement/enclosure) ber occupied by policyholder: kimate percentage residentia FIRM date (if yes, explain be d property: Add comments FIRM status: Building age (years): Occupied (years): On Add comments Paray condition of flood: Ye | D: Li Li N/A T elow): Ye es No In ter's Report | ■ Unde ■ Flood in. Flood owest machi owest persor ype of perso es | r construction r construction openings: openin | Const. No. of the Floodpoint | status: flood openings: roofing certificate Floor numbe Other than hou below): Feet ssigned: ontacted: ispected: | : Final control contro |
| Foundation type: Construction type: Number of floors in building (exclif multi-floor building, floor number of multi-floor building, floor number of floor secure of floor number of floor secure of floor secure of floor floor of floor o | cluding basement/enclosure) ber occupied by policyholder: cimate percentage residentia FIRM date (if yes, explain be d property: Add comments FIRM status: Building age (years): Occupied (years): on Add comments prary condition of flood: Ye If yes, explain in Adjust duilding: If no, approximation of procession of the |): Li Li N/A T elow): Ye es No In ter's Report x. date whe | ■ Under ■ Flood in. Flood owest machinowest person ype of person es □ No P □ □ Date or Time or undation: n access exp | r construction r cons | Const. No. of the Floodpoint | status: flood openings: roofing certificate Floor numbe Other than hou h below): Feet ssigned: ontacted: ispected: | sehold |
| Foundation type: Construction type: Number of floors in building (exclif multi-floor building, floor numblif mixed-use occupancy, approx Substantial improvements after Nearest body of water to insured Date and time information Date of FIRM: Date of construction: Date of occupancy: Cause of flood loss information Was there a general and tempo Potential flood-in-progress: Has flood water receded from b Type of flood: | cluding basement/enclosure) ber occupied by policyholder: kimate percentage residentia FIRM date (if yes, explain be d property: Add comments FIRM status: Building age (years): Occupied (years): on Add comments prary condition of flood: Ye If yes, explain in Adjust building: Oth | es No Inter's Report Note the contribute the contr | ■ Unde ■ Flood in. Flood owest machi owest persor ype of perso es | r construction r cons | Const. No. of the Floodpoint of Floodpoint o | status: flood openings: roofing certificate Floor numbe Other than hou helow): Feet ssigned: ontacted: inspected: y status: on Referral): | sehold solve |
| Foundation type: Construction type: Number of floors in building (exclif multi-floor building, floor numblif mixed-use occupancy, approx Substantial improvements after Nearest body of water to insured Date and time information Date of FIRM: Date of construction: Date of cocupancy: Cause of flood loss information Was there a general and tempo Potential flood-in-progress: Has flood water receded from b Type of flood: Flood water information: Ma | cluding basement/enclosure) ber occupied by policyholder: kimate percentage residentia FIRM date (if yes, explain be d property: Add comments FIRM status: Building age (years): Occupied (years): on Add comments prary condition of flood: Ye If yes, explain in Adjust building: Oth | es No Inter's Report x, date wheer contribut Click to ad | ■ Unde ■ Flood in. Flood owest machi owest persor ype of perso es | r construction r construction openings: iproofed: nery & equipi nal property: rior flood loss obistance from f loss: pected: of loss (if ye flood water di | Const. No. of the Floodpoint | status: flood openings: roofing certificate Floor numbe Other than hou helow): Feet ssigned: ontacted: inspected: y status: on Referral): | sehold Solve |
| Foundation type: Construction type: Number of floors in building (exclif multi-floor building, floor number of floors in building, floor number of substantial improvements after Nearest body of water to insured Date and time information Date of FIRM: Date of construction: Date of occupancy: Cause of flood loss information Was there a general and tempo Potential flood-in-progress: Has flood water receded from b Type of flood: Flood water information: Ma Approx. date flood entered: | cluding basement/enclosure) ber occupied by policyholder: kimate percentage residentia FIRM date (if yes, explain be d property: Add comments FIRM status: Building age (years): Occupied (years): on Add comments prary condition of flood: Ye If yes, explain in Adjust building: If no, appro: Oth ain building/unit | D: Li Li N/A T elow): Ye es No In er's Report x. date whe er contribut Click to ad intered: | □ Unde □ Flood in. Flood owest machi owest persor ype of perso es □ No P □ □ □ □ □ □ □ □ □ □ □ □ □ □ □ □ □ □ □ | r construction r cons | Const. No. of the No. | status: flood openings: roofing certificate Floor numbe Floor numbe Other than hou n below): Yes Feet ssigned: ontacted: ispected: y status: on Referral): Yes Interior water h | sehold Solve |
| Foundation type: Construction type: Number of floors in building (exclif multi-floor building, floor number of floors in building, floor number of exclipancy, approximate substantial improvements after Nearest body of water to insured Date and time information Date of FIRM: Date of construction: Date of occupancy: Cause of flood loss information Was there a general and tempo Potential flood-in-progress: Has flood water receded from b | cluding basement/enclosure) ber occupied by policyholder: kimate percentage residentia FIRM date (if yes, explain be d property: Add comments FIRM status: Building age (years): Occupied (years): on Add comments paray condition of flood: Ye If yes, explain in Adjust building: If no, approximation building/unit Approx. time en Approx. time en Approx. time re | D: Li Li N/A T elow): Ye es No In er's Report x. date whe er contribut Click to ad intered: | □ Unde □ Flood in. Flood owest machi owest persor ype of perso es □ No P □ □ □ □ □ □ □ □ □ □ □ □ □ □ □ □ □ □ □ | r construction r cons | Const. No. of the No. | status: flood openings: roofing certificate Floor numbe Other than hou h below): Yes ssigned: ontacted: uspected: y status: on Referral): Yes ant structure (if an Interior water Inches = feet & | sehold No V V V V v v v v v v v v v |

C – 2 JUNE 2023 EDITION

Adjuster's Narrative Report, FF-206-FY-21-147

The adjuster uses this form to report additional information not provided in the Preliminary or Final Report as part of documenting the claim. Use the dropdown menu under the title to choose "Interim" or "Narrative."

| ate: | Federal Emergen | F HOMELAND SECUR ICY Management Agod Insurance Program | | Reset Form |
|---|---|---|---|-----------------------------|
| | | ER'S REPORT erim Report | ▼ | |
| Adjusters use this form to report a equires an Interim Report not lat closing of the claim. | additional information in a narrativer than 30 days after the Prelimina | e format that is necessary ary Report and every 30 c | to document and explain the cladays thereafter, and a Narrative F | im. The NFIP Report upon |
| POLICYHOLDER(S): | | | POLICY NUMBER: | |
| PROPERTY ADDRESS: | STATE: | ▼ ZIP: | CLAIM/FILE NUMBER: DATE OF LOSS: | |
| Comments: | | | | |
| comments. | | | | |
| | | | | |
| | | | | |
| | | | | |
| | | | | |
| | | | | |
| | | | | |
| | | | | |
| | | | | |
| | | | | |
| | | | | |
| | | | | |
| | | | | |
| | | | | |
| | | | | |
| | | | | |
| | | | | |
| | | | | |
| | | | | |
| | | | | |
| | | | | |
| | | | | |
| | | | | |
| | | | | |
| | | | | |
| | | | | |
| | | | | |
| | | | | |
| | | | | |
| | | | | |
| | | | | |
| | | | | |
| | | | | |
| | | | | |
| | | | | |
| | | | | |
| | | | | |

JUNE 2023 EDITION C - 3

Adjuster's Subrogation Referral, FF-206-FY-21-148

The adjuster uses this form to identify potentially responsible third parties and their actions that may have caused worsened flood damage.

| Fede | eral Emergency National Flood Ins | 0 | • , | |
|--|--|----------------|--|-------------------------------------|
| ADJU | STER'S SUBRO | GATION F | REFERRAL | |
| Adjusters use this form (along with supporting doc actions that may have caused or worsened flood of files) via email to FEMA's Office of Chief Counsel (NFIPClaimsMailbox@fema.dhs.gov. | lamage. Examiners se | nd this comple | eted form (along with cop | ies of the underwriting and clain |
| Community, insurer and adjuster information | | | | |
| NSURER: | COMMUNITY ID: | COM | MMUNITY NAME: | |
| ADJUSTER: | PH | HONE: | EMAIL: | |
| Policyholder information | | 47 | 26 V. | |
| POLICYHOLDER: | | | POLICY NO. | : |
| PROPERTY ADDRESS: | | Mailing same | DATE OF LC | oss: |
| DITY: | STATE: | ▼ ZIP: | EDN NO.: | - |
| | | | PHONE NO. | #1: |
| | | | PHONE NO. | #2: |
| EMAIL #1: | Į. | EMAIL #2: | | |
| Cause of loss information (select all that apply) | Select to add comments | (if any) | | |
| Excessive rainfall, snowmelt or water supply | Circle to add comments | (ii dily) | ☐ Waves or currents ex | ceeding anticipated cyclical levels |
| Downstream blockage/obstruction in floodplain | Accidental release | of water | ☐ Inadequate system, f | |
| Excessive vegetation/sediment in stream/channel | ☐ Intentional release | | | contributed to coastal erosion |
| Inadequate maintenance of stream/channel | Accumulation of d | | _ | anagement regulations |
| Culverts/abutments too narrow for stream/channel | ALCOHOL STATE OF THE STATE OF T | | | |
| Improper building design or construction | Improper grading | | ☐ Inadequate stormwat | |
| Loss of brush cover due to fire or development | ☐ Inadequate site dra | | | aced with impervious surface |
| Negligence of adjoining property owner(s) | Pumps not used or | | | aced with impervious surface |
| Road/railroad barrier or embankment | Mechanical break | | | et (provide comments below) |
| | | 0.00 | | |
| Statutes, regulations, ordinances, codes, or political # 1 Citation type: Citation | | | overy caps, notice require ation title: | ments, and statutes of limitations |
| Enter date of deadline to notify or initiate action | | | | notify or initiate action: |
| In space below, provide summary of citation and | | | | |
| in space below, provide sammary or enduent and | a commente (c.g., notic | o roquiromonio | , olamo or adadrio anomo | , exceptione, receivery super. |
| | | | | |
| + - Click to add/remove another citation or leg | al authority (if any) | | | |
| nvestigation information | V4 (945) | | | 1 |
| Nas policyholder sent notification of intent to pursue | 100 C C C C C C C C C C C C C C C C C C | Yes (letter) | Yes (email) No | Date notified: |
| nvestigation conducted to date (provide details in spa | ace below): | | | |
| | | | | |
| Pending investigation tasks (provide details in space | below): | | | |
| | | | | |
| | Adju | Y | FCN: | Date signed: |
| Adjuster's signature: | | | | |

C – 4 JUNE 2023 EDITION

Preliminary Flood Damage Assessment, FF-206-FY-21-149

This form is used by adjusters to list potentially substantial damaged structures in preparation for possible ICC claims.

| Adjusters use this form (for claims handling advisory purposes) in helping FEMA and communities identify potential substantially-damaged or repetitively-damaged buildings, all users use replacement cost value (RCV), while communities use market value. Adjusters send this completed form via email with "APDA Enclosed" in the subject line to the NFIP Standard Operations (SO) at NFIPC claims Malbioxog/fema and sp. 50. Community, insurer and adjuster information INSURER: COMMUNITY ID: COMMUNITY NAME: ADJUSTER: PHONE EMAIL: Policyholder and property information POLICYHOLDER: POLICY NO: POLICY NO: POLICY NO: STATE: Valuation and damage information Adjuster's pre-loss building valuation Estimated Replacement Cost Value (RCV) of building \$ Damage-to-value (filod only): Adjuster's post-loss building repair estimate(s) Estimated cost of repairs from food \$ Estimated cost of repairs from other perilis \$ Net estimated cost of repairs from all perils \$ Comments: Adjuster's signature: Adjuster's post-loss building repair estimate(s) Date signed: | | DEPARTMENT OF HOMELAND SEC Federal Emergency Managemen National Flood Insurance Prograr | t Agen | | |
|---|---|--|-----------|---------------|-------------------------------|
| repetitively-damaged buildings. In establishing the pre-loss value of a building, adjusters use replacement cost value (RCV), while communities use market value. Adjusters send this completed form via email with "APDA Enclosed" in the subject line to the NFIP Standard Operations (SO) at NFIPClaimsMailbox@fema.dhs.gov. Community, insurer and adjuster information INSURER: COMMUNITY ID: COMMUNITY NAME: ADJUSTER: PHONE: EMAIL: Policyholder and property information POLICYHOLDER: POLICY NO.: PROPERTY ADDRESS: DATE OF LOSS: CITY: STATE: IP: EDN NO.: Valuation and damage information Adjuster's pre-loss building valuation Estimated Replacement Cost Value (RCV) of building \$ Damage-to-value (flood only): Adjuster's post-loss building repair estimate(s) Estimated cost of repairs from flood \$ Estimated cost of repairs from other perils \$ Net estimated cost of repairs from all perils \$ Net estimated cost | AD | JUSTER'S PRELIMINARY DAMAGE AS | SESSI | MENT (AP | DA) |
| INSURER: COMMUNITY ID: COMMUNITY NAME: ADJUSTER: PHONE: EMAIL: Policyholder and property information POLICY HOLDER: PROPERTY ADDRESS: DATE JEP: EDN NO.: Valuation and damage information Adjuster's pre-loss building valuation Estimated Replacement Cost Value (RCV) of building \$ Damage-to-value (flood only): Adjuster's post-loss building repair estimate(s) Estimated cost of repairs from other perils \$ Net estimated cost of repairs from all perils \$ Comments: | repetitively-damaged buildings. I communities use market value. A | n establishing the pre-loss value of a building, adjusters Adjusters send this completed form via email with "APD | s use rep | lacement cost | value (RCV), while |
| ADJUSTER: PHONE: EMAIL: Policyholder and property information POLICY HOLDER: PROPERTY ADDRESS: DATE OF LOSS: CITY: STATE: ZIP: EDN NO.: Valuation and damage information Adjuster's pre-loss building valuation Estimated Replacement Cost Value (RCV) of building \$ Damage-to-value (flood only): Adjuster's post-loss building repair estimate(s) State of repairs from flood \$ Estimated cost of repairs from other perils \$ Net estimated cost of repairs from all perils \$ Comments: | Community, insurer and adjuster i | nformation | | | |
| Policyholder and property information POLICYHOLDER: PROPERTY ADDRESS: DATE OF LOSS: CITY: STATE: ZIP: EDN NO.: Valuation and damage information Adjuster's pre-loss building valuation Estimated Replacement Cost Value (RCV) of building \$ Damage-to-value (flood only): Adjuster's post-loss building repair estimate(s) Standard Cost of repairs from flood \$ Estimated cost of repairs from other perils \$ Net estimated cost of repairs from all perils \$ Comments: | INSURER: | | | NAME: | |
| POLICYHOLDER: PROPERTY ADDRESS: CITY: STATE: ZIP: EDN NO.: Valuation and damage information Adjuster's pre-loss building valuation Estimated Replacement Cost Value (RCV) of building \$ Damage-to-value (flood only): Adjuster's post-loss building repair estimate(s) Stimated cost of repairs from flood Estimated cost of repairs from other perils Net estimated cost of repairs from all perils Comments: | ADJUSTER: | PHONE: | | EMAIL: | |
| PROPERTY ADDRESS: STATE: ZIP: EDN NO.: //aluation and damage information Adjuster's pre-loss building valuation Estimated Replacement Cost Value (RCV) of building \$ Damage-to-value (flood only): Adjuster's post-loss building repair estimate(s) Estimated cost of repairs from flood \$ Estimated cost of repairs from other perils \$ Net estimated cost of repairs from all perils \$ Comments: | Policyholder and property informa | tion | | | |
| Adjuster's pre-loss building valuation Estimated Replacement Cost Value (RCV) of building \$ Damage-to-value (flood only): Adjuster's post-loss building repair estimate(s) Bestimated cost of repairs from flood Estimated cost of repairs from other perils Net estimated cost of repairs from all perils Comments: | POLICYHOLDER: | | | POLICY NO. | : |
| Adjuster's pre-loss building valuation Estimated Replacement Cost Value (RCV) of building \$ Damage-to-value (flood only): Adjuster's post-loss building repair estimate(s) Estimated cost of repairs from flood Estimated cost of repairs from other perils Net estimated cost of repairs from all perils Comments: | PROPERTY ADDRESS: | | | DATE OF LO | OSS: |
| Adjuster's pre-loss building valuation Estimated Replacement Cost Value (RCV) of building \$ Damage-to-value (flood only): Adjuster's post-loss building repair estimate(s) Estimated cost of repairs from flood Estimated cost of repairs from other perils Net estimated cost of repairs from all perils \$ Comments: | | | | EDN NO.: | |
| Estimated Replacement Cost Value (RCV) of building \$ Damage-to-value (flood only): Adjuster's post-loss building repair estimate(s) Damage-to-value (all perils): Setimated cost of repairs from flood \$ Estimated cost of repairs from other perils \$ Net estimated cost of repairs from all perils \$ Comments: | 700 | | | 3 | · |
| Estimated Replacement Cost Value (RCV) of building \$ Damage-to-value (flood only): Adjuster's post-loss building repair estimate(s) Damage-to-value (all perils): Setimated cost of repairs from flood \$ Estimated cost of repairs from other perils \$ Net estimated cost of repairs from all perils \$ Comments: | | | • | | |
| Damage-to-value (flood only): Adjuster's post-loss building repair estimate(s) Estimated cost of repairs from flood Estimated cost of repairs from other perils Net estimated cost of repairs from all perils Comments: | | | 1 | | |
| ## Estimated cost of repairs from flood ## ## ## ## ## ## ## ## ## ## ## ## ## | | Estimated Replacement Cost Value (RCV) of building | \$ | | |
| Estimated cost of repairs from other perils \$ Net estimated cost of repairs from all perils \$ Comments: | Damage-to-value (flood only): | Adjuster's post-loss building repair esti | imate(s) | | Damage-to-value (all perils): |
| Net estimated cost of repairs from all perils \$ Comments: | % | Estimated cost of repairs from flood | \$ | | % |
| Comments: | | Estimated cost of repairs from other perils | \$ | | |
| | | Net estimated cost of repairs from all perils | \$ | | |
| | | | | | |
| Adjuster's signature: Adjuster FCN: Date signed: | Comments: | | | | |
| | Adiuster's signature: | Adjuster | FCN: | | Date signed: |
| | | | | | |
| | | | | | |
| | | | | | |
| | | | | | |
| | | | | | |
| | | | | | |
| | | | | | |
| | | | | | |
| | | | | | |
| | | | | | |
| | | | | | |
| | | | | | |
| | | | | | |

JUNE 2023 EDITION C - 5

Adjuster's Registration Application, FF-206-FY-21-150

This form is used to collect information from individuals seeking to become certified flood adjusters.

| | | Emergency Manage National Flood Insurance P | • | у | |
|--|--|--|--|--|--|
| | ADJUSTER | R'S REGISTRATION | APPLICAT | ION | |
| is required for: (1) first-time address, phone number, em removing "Small Commercia | djustment of NFIP flood clain (new) applicants, (2) applica nail, profile photo), (3) applica al" to/from "Residential"), (4) eted form via email to the NFI | nts with active registrations of ants with active registrations applicants renewing an expi | changing their pe updating their re red registration, | rsonal information (e gistration category(ie and (5) applicants ca | e.g., change of name, es) (e.g., adding or inceling their registration |
| Registration type | New Dpdate | | Clic | k on box below to up | pload current profile pho |
| Select registration type abo | ove (new or update) | | 0 | or selfie (image files: | *.jpg, *.gif, *.png, *.tif) |
| Applicant information | 3.00 M 90.00 | | | | |
| VAR COMMUNICATION CONTRACTOR | | FCN: | | | |
| MAILING ADDRESS: | | | | | |
| OITY: | STA | TE: ZIP: | | | |
| PHONE #1: | PHONE | #2: | | | |
| EMAIL: | | · · · · · · · · · · · · · · · · · · · | | | |
| Applicant profession (sel | ect Profession; then Class | sification) | | | |
| Profession: | Classification: | | | | |
| Comments: | | | | | |
| Experience | | | | | |
| Years of experience: | Largest estimat | te(s) written/examined and a | amount(s): | | |
| Flood adjusting: | Residential: | \$ | | | |
| Property adjusting: | Commercia | l: \$ | | | |
| Property damage estimatin | g: Manufacture | ed homes: \$ | | | |
| | | | 11 | | |
| Claim file examining: Licensure and certificatio | 7 | move another license or cer | | - X | Coninco |
| Licensure and certification # 1 License Type: | ons + - Click to add/rer | move another license or cer | te: Date | e issued: | Expires:e reinstated: |
| # 1 License Type: License or certification | ons + - Click to add/rer Lic./ce ever suspended or revoked | move another license or cer | te: Date | e issued: | |
| # 1 License Type: License or certification Comments: | ever suspended or revoked | move another license or cer | te: Date | e issued: | e reinstated: |
| # 1 License Type: License cretification Comments: Presentations and contin | ever suspended or revoked uing education Type: | move another license or cerert. #: Stat: | e: Date | e issued: Date | e reinstated: |
| # 1 License Type: License or certification Comments: | ever suspended or revoked uing education Type: | move another license or cerert. #: Stat: | pended/revoked | e issued: Date | e reinstated: State: |
| Licensure and certification # 1 License Type: License or certification Comments: Presentations and contin NFIP Claims Presentation: Registration categories (s | ever suspended or revoked uing education Type: select below) | ert. #: Stat No Yes Date sus | pended/revoked | city: | e reinstated: State: |
| Licensure and certification # 1 License Type: License or certification Comments: Presentations and contin NFIP Claims Presentation: Registration categories (s Residential (Dwelling) Status: If applying for a new registrexperience and customer s | ever suspended or revoked uing education Type: Select below) Small Commercial | ent. #: Stat States Date sus Sponsor: Large Commercial Status: tion category(ies), provide to Manufactured (Mobile) Homer. | Date: Manufactu Status: | City: ured (Mobile) Home | State: State: Status: sur knowledge, |
| Licensure and certification # 1 License Type: License or certification Comments: Presentations and contin NFIP Claims Presentation: Registration categories (s Residential (Dwelling) Status: # 1 Applying for a new registrexperience and customer setters of recommendation (Name: | ever suspended or revoked uing education Type: Select below) Small Commercial Status: ation, or if adding a registral service skills. If applying for I from a supervisor or manage | ent. #: Stat State: No Yes Date sus Sponsor: Large Commercial Status: Manufactured (Mobile) Homer. En | Date: Date: Manufactu Status: hree references ne, Large Comm | City: ured (Mobile) Home who can attest to your card or RCBAP cat | State: RCBAP Status: pur knowledge, tegories, provide three Phone: Phone: |
| icensure and certification # 1 License Type: License or certification Comments: Presentations and contin NFIP Claims Presentation: Registration categories (some categories) Residential (Dwelling) Status: # applying for a new registrexperience and customer some categories of recommendation some categories. | ever suspended or revoked uing education Type: Select below) Small Commercial Status: ation, or if adding a registra ervice skills. If applying for I from a supervisor or manage Company: | ent. #: Stat State: No Yes Date sus Sponsor: Large Commercial Status: Manufactured (Mobile) Homer. En | Date: Date: Manufactu Status: hree references ne, Large Comm | City: ured (Mobile) Home who can attest to your card or RCBAP cat | State: RCBAP Status: Dur knowledge, tegories, provide three Phone: |
| Licensure and certification # 1 License | ever suspended or revoked uing education Type: Select below) Small Commercial Status: retion, or if adding a registratervice skills. If applying for Iffrom a supervisor or manage Company: Company: Company: Company: | ent. #: Stat State: No Yes Date sus Sponsor: Large Commercial Status: Manufactured (Mobile) Homer. En | Date: Date: Manufactu Status: hree references ne, Large Comm | City: ured (Mobile) Home who can attest to your card or RCBAP cat | State: RCBAP Status: Dur knowledge, tegories, provide three Phone: Phone: |
| Licensure and certification # 1 License Type: License or certification Comments: Presentations and contin NFIP Claims Presentation: Registration categories (some segments) # 1 License or certification Comments: Presentations and contin NFIP Claims Presentation: Registration categories (some segments) Fresheld (Dwelling) Status: If applying for a new registre experience and customer segments of recommendation in the segments of the segmen | ever suspended or revoked uing education Type: Select below) Small Commercial Status: retion, or if adding a registratervice skills. If applying for Iffrom a supervisor or manage Company: Company: Company: Company: | status: Large Commercial Status: Large Commercial Status: En En En and accurate. I declare that in the NFIP Claims Manuary actual or potential conflicted denial of my registration. | Date: Date: Date: Manufactu. Status: chree references ne, Large Comminail: nail: nail: hail: declare that cts arise. I acknown ack | City: City: Ired (Mobile) Home who can attest to your cercial or RCBAP cate derstand and agree to to do not have any powledge that any misowledge that | State: State: State: State: Status: St |
| Licensure and certification # 1 License Type: License or certification Comments: Presentations and contin NFIP Claims Presentation: Registration categories (some segments) # 1 License or certification Comments: Presentations and contin NFIP Claims Presentation: Registration categories (some segments) Fresheld (Dwelling) Status: If applying for a new registre experience and customer segments of recommendation in the segments of the segmen | ever suspended or revoked uing education Type: Select below) Small Commercial Status: ation, or if adding a registratervice skills. If applying for I from a supervisor or manage Company: Company: Company: Company: Company: Code of Conduct requiremer otify my supervisor should as application may result in the conduction of the conduct of th | status: Large Commercial Status: Large Commercial Status: En En En and accurate. I declare that in the NFIP Claims Manuary actual or potential conflicted denial of my registration. | Date: Date: Date: Manufactu. Status: chree references ne, Large Comminail: nail: nail: hail: declare that cts arise. I acknown ack | City: City: Ired (Mobile) Home who can attest to your cercial or RCBAP cate derstand and agree to to do not have any powledge that any misowledge that | State: |

C – 6 JUNE 2023 EDITION

Proof of Loss (Adjuster-Prepared), FF-206-FY-21-112

The adjuster can prepare this as a courtesy to the policyholder, who then reviews and verifies the accuracy of the information and amounts.

| olicyholders use this form to provide a Proof of Loss to their insurer, which | 3 AND CONTEN | 5 | | This is not a Relea |
|--|---|-------------------|--|--|
| | h is the policyholde quested, as require | er's statement of | d Flood Insurance Poli | eing requested, signed an |
| ils form can be used when the adjuster prepares the Proof of Loss as a co formation and amounts. By signing this Proof of Loss, the policyholder ag | | | | |
| DLICYHOLDER: | | | POLICY NO.: | |
| ROPERTY ADDRESS: | 22-25 | | CLAIM/FILE NO.: | |
| TY: STATE: | | | DATE OF LOSS: | |
| AILING ADDRESS: TY: STATE: | Same a ▼ ZIP: | s property 🔻 | TIME OF LOSS: _ | |
| MAIL(S): | ZIF | | PHONE NO.: | |
| | | | | |
| w flood loss happened: | | COSE PAGES BY | | |
| le and Building type: | ¥ | Ownership/use: | | |
| cupancy: Contents type/ownership/use: | | | | |
| erest: Mortgagee(s): | | | | None: |
| Others with interest in or liens, charges or claims against propert | ty: | | | None: |
| Other insurance that may insure this loss: | | | Type: | |
| IP policy type: No. of insured buildings/u | units: | Contents covera | ge: Tena | nt improvements: |
| Statement of Loss | Coverage A - F | Building Propert | y Coverage B | - Personal Property |
| Coverage limit(s): | ; | | \$ | |
| Coverage deductible(s): | \$ | | \$ | |
| | Dwelling/Unit | Detached Gar | | Improvements |
| Property pre-loss value (RCV) coverage to value %: \$ | | \$ | \$ | \$ |
| Property pre-loss value (ACV) 80% of RCV: \$ | , | \$ | \$ | \$ |
| Insured damage RCV loss \$ Less non-insured proportion □ applicable □ not applicable \$ | | , | ~~~~~~~~~~~~~~~~~~~~~~~~~~~~~~~~~~~~~~ | ~~~~~~~~~~~~~~~~~~~~~~~~~~~~~~~~~~~~~~ |
| Insured proportional loss \$ | <u> </u> | | | |
| Less depreciation (recoverable) applicable not applicable \$ | • | | | |
| Less depreciation (non-recoverable) applicable not applicable \$ | j | \$ | \$ | \$ |
| Insured damage ACV loss \$ | | \$ | \$ | \$ |
| Add eligible Coverage C loss: Not applicable | i | | | |
| Insured ACV loss subtotal \$ | • | \$ | \$ | \$ |
| Less salvage/buyback \$ | • | \$ | \$ | \$ |
| Net insured ACV loss \$ | , | \$ | \$ | \$ \$ |
| Less deductible \$ Amount over net insured loss limit (excess loss) \$ | | \$ | \$ \$ | \$ |
| ACV claim \$ | <u> </u> | \$ | s | \$ |
| Add recoverable depreciation not applicable \$ | , | XXXXXX | | |
| Claim subtotal \$ | ; | \$ | \$ | \$ |
| Net claim \$ | ; | 1 | \$ | |

JUNE 2023 EDITION C – 7

Personal Property (Contents) Worksheet, FF-206-FY-21-106

Policyholders use this form to list the inventory of flood-damaged personal property (also known as contents), which includes the quantity, description, actual cash value and amount of loss.

| Worksheet Date: | ate: | | | DEPART Federal E | MENT (merge | DF HO ncy № | DEPARTMENT OF HOMELAND SECURITY Federal Emergency Management Agency National Flood Insurance Program | ECURITY ant Agency | _ | | WO . | OMB Control Number: 1660-0005 Expiration: 01-31-2024 | ber: 1660 on: 01-31 |
|---|--|---|---|--|-----------------------|--------------------|--|--|-------------------------------------|-------------------------------------|---|---|---------------------------------|
| :V Amount | of Loss (tol | ACV Amount of Loss (total from column 14) | PERS | PERSONAL PROPERTY (CONTENTS) WORKSHEET | OPER |) | ONTENT | S) WORK | SHEET | | | | |
| olicyholders s required t ondominiun | s use this for | Policyholders use this form to list the inventory of flast required by the Standard Flood Insurance Policy Condominium Building Association Policy Form). | of flood-damaged personal property (also known as contents), which includes the quantity, description, actual cash value and amount of loss, Policy (SFIP) in sections VII.J.3. and VII.J.4.i. (Dwelling Form and General Property Form) and sections VIII.J.3. and VIII.J.4.i. (Residential). | personal prop ections VII.J.3 | erty (also and VII | knowi | n as contents) (Dwelling Forr |), which incluc m and Genera | des the quantil al Property Fc | ty, description | , actual cash ions VIII.J.3. | value and am and VIII.J.4.i. | ount of lo (Residen |
| POLICY NO.: | | | DATE OF LOSS | SS: | | | ADJUSTER: | | | | CLAIM/FILE NO | : NO: | |
| POLICYHOLDER | DER: | | | | | | ADJUSTING FIRM: | FIRM: | | | | | |
| ROPERTY | PROPERTY ADDRESS: | Oscillario de la constanta de | | | | | MAILING ADDRESS: | DRESS: | | | | | |
| CITY: | | | STATE: | ▼ ZIP: | | | CITY: | | | S | STATE: | ▼ ZIP: | |
| PHONE #1: | | H | PHONE #2: | | | | PHONE #1: | | | PHONE #2: | Ξ #2: | | |
| EMAIL: | | 2 | | | | | EMAIL: | | | | k | | |
| | 2 | 83 | 4 | ĸ | 9 | 7 | 00 | 6 | 10 | 1 | 12 | 13 | 41 |
| Room/Ar (e.g., E Item Bedroom No. Living | Room/Area of Item (e.g., Exterior, Bedroom, Hallway, Living Room, Master Bathroom, | Description of Item (e.g., manufacturer, color, size, dimensions; include Web link, if available) | It Model (if app | Item Serial Number (if applicable) | S A E | Oty. of Item | Unit Cost to Repair or Replace (Includes Tax) | Total Cost to Repair or Replace (RCV) | Rate of Depreciation (if replacing) | Amount of Depreciation (calculated) | Depreciated Amount of Item (ACV) | Amount of Salvage (Buy Back) | Net ACV Amount of Loss |
| Detache- | Detached Garage) | | | | | # | × | n | 8 | , | ıı . | | ш |
| 2 | | | | | | | | | | | | | |
| 3 | | | | | | | | | | | | | |
| 4 | | | | | | | | | | | | | |
| 5 | | | | | | in the second | | | | | | | |
| | | | | | | | | | | | | | |
| | | | | | | | | | | | | | |
| 8 | | | | | | | | | | | | | |
| 6 | | | | | | | | | | | | | |
| 10 | | | | | | | | | | | | | |
| 1 | | | | | | | | | | | | | |
| 12 | | | | | | | | | | | | | |
| - | | - | | | | | | | | | | | |

C – 8 JUNE 2023 EDITION

Building Property Worksheet, FF-206-FY-21-107

Policyholders provide specifications of the damaged building(s) and a detailed repair estimate, including quantity, description, ACV and amount of loss.

| | sheet Date: | | Federal Eme | ergen | HOMELANI Cy Manage d Insurance P | ment A | | | OMB Control N Expi | umber: 1660-00 ration: 01-31-20 |
|-------------|---|--|--|------------------------|---|---|---|--|---|------------------------------------|
| ACV | Amount of Loss (total f | rom column 1 | BUILDING | PRO | PERTY W | ORKSH | EET | | | |
| of flo | cyholders use this form bod-damaged building prance Policy (SFIP) in sidential Condominium | property show sections VII.J. | ing the quantity, de 3. and VII.J.4.f. (De | escriptio welling f | n, actual cash | value and | amount of lo | ss, as require | ed by the Sta | andard Flood |
| | | | 1 | | OSS: | | CLAIM/ | FILE NO.: | | |
| POL | ICYHOLDER: | | | | 17 | | | ox below to up | | |
| PRC | PERTY ADDRESS: | | | | | | insured but | ilding (image fil | ies: ^.jpg, ^.gir, | ,png,tit) |
| CITY | ′ : | | STATE: | , | ZIP: | | | | | |
| PHC | DNE #1: | | PHONE #2: | | 1 | | | | | |
| | JL(S): | | | | | | | | | |
| Build | ling usage: | | | √ Yea | r built: | V | | | | |
| | | | | | | _ | | | | |
| | ndation type: | | | ▼ No. | | • | | | | |
| Exte | rior wall construction ty | ре: | | No. | rooms: | | | | | |
| | | | | ▼ No. | baths: | • | | | | |
| Build | rior wall surface type: ling dimensions (L x W |): | × | ▼ Tota | I sq. ft.: | | | | | |
| Estir | nated cost (pre-loss) to | rebuild buildi | ng from the ground | up if to | tally destroyed | (below): | | | | |
| Repl | lacement Cost Value (R0 | CV) Less | Depreciation | Actu | al Cash Value (| (ACV) | | | | |
| \$ | | \$ | 3 | <u> </u> | | | | | | 40 |
| Item No. | 2 Room/Area of Item (e.g., Exterior, Bedroom, Hallway, Living Room, Master Bathroom, Detached Garage) | (e.g., clean insulation, re paint interior d | iption of Item floor, remove batt eplace 1/2" drywall, oor, replace 3-ton air odel #, serial #, age) | Qty. of Item | 5 Unit Cost to Repair or Replace (Includes Tax) | Unit Type (e.g., EA, HR, LF, SF, SY) | 7 Total Cost to Repair or Replace (RCV) | Rate of Depreciation (if replacing) | 9 Amount of Depreciation (calculated) | Depreciated Amount of Loss (ACV) |
| 1 | 2 * | | | п | | - | - | 70 | | |
| A276 | | 7 | | | | . □ | | | | |
| 2 | | 5 | | | | • | | | | |
| 3 | | | | | | - | | | | |
| 4 | | | | | | - | | | | |
| 5 | | | | | 3 | | | | | |
| 6 | | 7 | | | | | | | | |
| 7 | | , | | - | | • | | | | |
| 8 | | | | - | | • | | | | |
| 9 | | | | | | • | | | | |
| | | 5 | | | | <u> </u> | | | | |
| 10 | | | | | | _ | | | | |
| 10 11 | | | | | | - | | | | |
| VOICE OF | | | | | | | | | | |
| 11 | | | | | | - | | | | |

JUNE 2023 EDITION C - 9

Proof of Loss (Policyholder-Prepared), FF-206-FY-21-108

Policyholders provide a Proof of Loss to their insurer, signed and sworn to, with documentation to support the amount requested.

| Submissio | | ederal Emerge | OF HOMELAND ncy Managem ood Insurance Pro | ent Ager | | OMB Control Number: 1660-000 Expiration: 01-31-202 |
|---|---|--|---|--|--|--|
| Policyholde | er-Prepared | | OF OF LOSS | | | |
| requeste | olders use this form to provide a Proded, signed and sworn to by the policy of Flood Insurance Policy (SFIP) in se | holder, with docum | | | | |
| POLICY | HOLDER: | | | | POLICY NO. | |
| | RTY ADDRESS: | | | | CLAIM/FILE | NO.: |
| | | | | | | |
| MAILING | ADDRESS: | | Same as p | roperty 🔽 | TIME OF LO | SS: |
| CITY: | | STATE: | ▼ ZIP: | | PHONE NO. | i |
| EMAIL# | 1: | | EMAIL #2 | 2: | | |
| | d loss happened: | | | | | |
| | Mortgagee(s): | | | | | None: |
| | Others with interest in or liens, cha | | | | | |
| | Other insurance that may insure th | | | | | |
| Title and | | | | | | _ |
| Occupan | Contents type/ownership/use: | | | | | |
| | OVERAGE / BENEFIT TYPE | AMOUNT OF | COVERACE | DEDITIO | TIBLE | AMOUNT CLAIMED |
| 22 23 9 4 4 9 9 | RAGE A – BUILDING PROPERTY | \$ | COVERAGE | | | \$ |
| Parameter services | RAGE B - PERSONAL PROPERTY | | 9 | | - | \$ |
| OOVE | AOL B - I EROONALT ROLERT | ĮΨ | | 5 | T CLAIMED: | Ž., |
| a comple | ete Proof of Loss Il that apply): Specif A deta | fied the amount of ications of damage iled inventory of da | ss, I have used my my loss by attachired buildings and de amaged personal p s and related docul | ng the follow tailed repair roperty (for | ring: estimates (for contents claim | |
| writing b Proof of applicab I unders | tand that I must submit a Proof of Lo by FEMA's Federal Insurance Admini Loss. I understand that my SFIP is it lole federal regulations in <u>Title 44 of th</u> tand that I may still request additional | strator. The flood e ssued pursuant to f e Code of Federal Il payment for other | event identified abore federal law, the <u>Nat</u> <u>Regulations, Chap</u> r flood damages if | ve damaged tional Flood oter 1, Subch I believe tha | or destroyed Insurance Act napter B. t not all dama | the property claimed on this of 1968, as amended, and ges were addressed in this |
| estimate | e. In the event a third party is respons no may be responsible for the damag | sible for the damag | | | | |
| docume | ot knowingly and willfully falsified or on the connection with this claim, and a state Codes. | | | | | |
| By signir | ng and dating this form, I declare und | der penalty of perju | ry that the foregoin | ig is true and | d correct. | |
| POLICYH | HOLDER SIGNATURE: | | | | DATE SIG | NED: |
| OWNER | NAME: | | OWNE | ER TITLE: _ | | |
| | 110 | | -1 | | | |

C – 10 JUNE 2023 EDITION

ICC Proof of Loss, FF-206-FY-21-109

Policyholders use this form to state the amount for an Increased Cost of Compliance claim with sworn details of loss.

| Submission: | V | DEPARTMENT OF HOMELAND SECURITE Federal Emergency Management Age National Flood Insurance Program | | OMB Control Number: 1660-00 Expiration: 01-31-20 |
|--|--|---|--|--|
| | | PROOF OF LOSS INCREASED COST OF COMPLIANCE | | |
| requested, signed and swo | orn to by the policyl | f of Loss to their insurer, which is the policyholder's solder, with documentation to support the amount resistorm supports calculations to determine the amou | quested, as required | by the Standard Flood |
| POLICYHOLDER: | | | POLICY NO.: | |
| PROPERTY ADDRESS: | | | CLAIM/FILE NO.: | |
| CITY: | | | | |
| | | | | |
| | | | | |
| | | STATE: ZIP: | | |
| EMAIL #1: | | EMAIL #2: | | |
| How loss Brief explain | nation: | | | |
| happened: Date of dec | claration: | Date ICC claim filed: | Date of compl | iance: |
| Interest: Mortgagees & | others with interes | t in or liens, charges or claims against property: _ | | None: |
| Occupancy: Building type | e: | ▼ Ownership | use: | • |
| | | | | |
| Assignment: (select if assigning ICC cla | aim payment | at apply): Floodproofing (non-residential) I consent to the assignment of the Increased Cos My community official provided me with an Assign | t of Compliance clair | n payment |
| Assignment: (select if assigning ICC cla to community for a FEMA | aim payment | | t of Compliance clair nment of Coverage D | m payment O Form |
| Assignment: (select if assigning ICC cla to community for a FEMA hazard mitigation grant) | aim paymentsponsored | I consent to the assignment of the Increased Cos My community official provided me with an <u>Assign</u> I have signed the Assignment of Coverage D For | t of Compliance clair nment of Coverage D | m payment D Form my community official |
| Assignment: (select if assigning ICC classing ICC classin | aim payment | I consent to the assignment of the Increased Cos My community official provided me with an Assign I have signed the Assignment of Coverage D For INCREASED COST OF COMPLIANCE (ICC) Illimits shown in 44 CFR 61.6) mit shown on Declarations Page) | t of Compliance clair ment of Coverage I m and provided it to | m payment D Form my community official TOTALS \$ |
| Assignment: (select if assigning ICC classed in the select of assigning ICC classed in the select of | aim payment | I consent to the assignment of the Increased Cos My community official provided me with an Assign I have signed the Assignment of Coverage D For INCREASED COST OF COMPLIANCE (ICC) In limits shown in 44 CFR 61.6) | t of Compliance clair ment of Coverage I m and provided it to | m payment D Form my community official TOTALS \$ \$ \$ |
| Assignment: (select if assigning ICC classed it assigning ICC classed it community for a FEMA: hazard mitigation grant) Building coverage regulate Building coverage policy li ICC coverage limit (lesser | aim payment COVERAGE DOTO IIII (COVERAGE DOTO) IIII (COVERAGE A III (COVERAGE DOTO) IIII (COVERAGE DOTO) | I consent to the assignment of the Increased Cos My community official provided me with an Assign I have signed the Assignment of Coverage D For INCREASED COST OF COMPLIANCE (ICC) In limits shown in 44 CFR 61.6) mit shown on Declarations Page) mit, or regulatory limit minus Coverage A claim page | t of Compliance clair ment of Coverage I m and provided it to | m payment D Form my community official TOTALS \$ \$ \$ \$ |
| Assignment: (select if assigning ICC classed it assigning ICC classed it community for a FEMA-hazard mitigation grant) Building coverage regulate Building coverage policy lidic Coverage limit (lesser Total cost of compliance a Building Property claim page | aim payment COVERAGE DOTO IIII (COVERAGE DOTO) IIII (COVERAGE A III (COVERAGE DOTO) IIII (COVERAGE DOTO) | I consent to the assignment of the Increased Cos My community official provided me with an Assign I have signed the Assignment of Coverage D For INCREASED COST OF COMPLIANCE (ICC) In limits shown in 44 CFR 61.6) mit shown on Declarations Page) mit, or regulatory limit minus Coverage A claim page | t of Compliance clair ment of Coverage I m and provided it to | m payment D Form my community official TOTALS \$ \$ \$ \$ \$ |
| Assignment: (select if assigning ICC classed it assigning ICC classed it community for a FEMA-hazard mitigation grant) Building coverage regulate Building coverage policy line ICC coverage limit (lesser Total cost of compliance as Building Property claim partices advance payment | aim payment COVERAGE DOTO IIII (COVERAGE DOTO) IIII (COVERAGE A III (COVERAGE DOTO) IIII (COVERAGE DOTO) | I consent to the assignment of the Increased Cos My community official provided me with an Assign I have signed the Assignment of Coverage D For INCREASED COST OF COMPLIANCE (ICC) In limits shown in 44 CFR 61.6) mit shown on Declarations Page) mit, or regulatory limit minus Coverage A claim page | t of Compliance clair ment of Coverage I m and provided it to | m payment D Form my community official TOTALS \$ \$ \$ \$ \$ \$ |
| Assignment: (select if assigning ICC classed it assigning ICC classed it community for a FEMA-hazard mitigation grant) Building coverage regulate Building coverage policy literated it is a policy for a coverage limit (lesser Total cost of compliance as Building Property claim partice advance payment ICC final payment | aim payment COVERAGE DOTO IIII (COVERAGE DOTO) IIII (COVERAGE A III (COVERAGE DOTO) IIII (COVERAGE DOTO) | I consent to the assignment of the Increased Cos My community official provided me with an Assign I have signed the Assignment of Coverage D For INCREASED COST OF COMPLIANCE (ICC) In limits shown in 44 CFR 61.6) mit shown on Declarations Page) mit, or regulatory limit minus Coverage A claim page | t of Compliance clair ment of Coverage I m and provided it to | m payment D Form my community official TOTALS \$ \$ \$ \$ \$ \$ \$ \$ \$ \$ |
| Assignment: (select if assigning ICC classing ICC classing ICC classing ICC classing ICC classing ICC community for a FEMA hazard mitigation grant) Building coverage regulate Building coverage policy licc coverage limit (lesser Total cost of compliance as Building Property claim particle ICC advance payment ICC final payment Net ICC claim | aim payment COVERAGE D COVERAGE D cory limit (maximum limit (Coverage A lir of: Coverage D lir activity ayment (Coverage | I consent to the assignment of the Increased Cos My community official provided me with an Assign I have signed the Assignment of Coverage D For INCREASED COST OF COMPLIANCE (ICC) I limits shown in 44 CFR 61.6) mit shown on Declarations Page) mit, or regulatory limit minus Coverage A claim pay A) | t of Compliance clair ment of Coverage I m and provided it to ment) | m payment D Form my community official TOTALS \$ \$ \$ \$ \$ \$ \$ \$ \$ \$ \$ \$ \$ \$ \$ \$ \$ \$ \$ |
| Assignment: (select if assigning ICC classed to community for a FEMA-hazard mitigation grant) Building coverage regulate Building coverage policy line ICC coverage limit (lesser Total cost of compliance a Building Property claim partice advance payment ICC advance payment Net ICC claim Attachments that | aim payment COVERAGE DOTO Imit (Maximum dimit (Coverage Doto Imactivity disperse) Letter of mitigation and payment (Coverage Doto Imactivity disperse) | I consent to the assignment of the Increased Cos My community official provided me with an Assign I have signed the Assignment of Coverage D For INCREASED COST OF COMPLIANCE (ICC) I limits shown in 44 CFR 61.6) mit shown on Declarations Page) mit, or regulatory limit minus Coverage A claim page A) | t of Compliance clair ment of Coverage I m and provided it to ment) when the compliance clair w | m payment D Form my community official TOTALS \$ \$ \$ \$ \$ \$ \$ \$ \$ \$ building official |
| Assignment: (select if assigning ICC classes community for a FEMA-hazard mitigation grant) Building coverage regulate Building coverage policy line ICC coverage limit (lesser Total cost of compliance as Building Property claim passic advance payment ICC advance payment ICC final payment Net ICC claim Attachments that support my ICC Proof of Loss | aim payment COVERAGE DOTO Imit (Maximum dimit (Coverage Doto Imactivity disperse) Letter of mitigation and payment (Coverage Doto Imactivity disperse) | I consent to the assignment of the Increased Cos My community official provided me with an Assign I have signed the Assignment of Coverage D For INCREASED COST OF COMPLIANCE (ICC) I limits shown in 44 CFR 61.6) mit shown on Declarations Page) mit, or regulatory limit minus Coverage A claim pay A) | t of Compliance clair ment of Coverage I m and provided it to ment) when the compliance clair w | m payment D Form my community official TOTALS \$ \$ \$ \$ \$ \$ \$ \$ \$ \$ building official |
| Assignment: (select if assigning ICC classed it assigning ICC classed it community for a FEMA-hazard mitigation grant) Building coverage regulate Building coverage policy line ICC coverage limit (lesser Total cost of compliance as Building Property claim partice advance payment ICC advance payment ICC final payment Net ICC claim Attachments that support my ICC Proof of Loss | aim payment | I consent to the assignment of the Increased Cos My community official provided me with an Assign I have signed the Assignment of Coverage D For INCREASED COST OF COMPLIANCE (ICC) I limits shown in 44 CFR 61.6) mit shown on Declarations Page) mit, or regulatory limit minus Coverage A claim page A) | t of Compliance clair ment of Coverage I m and provided it to /ment) cy from community's the compliance activ | m payment D Form my community official TOTALS \$ \$ \$ \$ \$ \$ \$ \$ \$ \$ \$ \$ \$ \$ \$ \$ \$ building official |
| Assignment: (select if assigning ICC classed to community for a FEMA-hazard mitigation grant) Building coverage regulate Building coverage policy literated to coverage limit (lesser Total cost of compliance as Building Property claim partice advance payment ICC advance payment ICC final payment Net ICC claim Attachments that support my ICC Proof of Loss (check all that apply): | aim payment | I consent to the assignment of the Increased Cos My community official provided me with an Assign I have signed the Assignment of Coverage D For INCREASED COST OF COMPLIANCE (ICC) In limits shown in 44 CFR 61.6) mit shown on Declarations Page) mit, or regulatory limit minus Coverage A claim pay A) ation compliance or building certificate of occupance ent from contractor that performed and completed | t of Compliance clair ment of Coverage I m and provided it to yment) by from community's the compliance activ y has been complete | m payment D Form my community official TOTALS \$ \$ \$ \$ \$ \$ \$ \$ \$ \$ \$ \$ building official city(ies) ed (if building elevated) |
| Assignment: (select if assigning ICC classed to community for a FEMA-hazard mitigation grant) Building coverage regulate Building coverage policy line ICC coverage limit (lesser Total cost of compliance as Building Property claim partice advance payment ICC advance payment ICC final payment Net ICC claim Attachments that support my ICC Proof of Loss (check all that apply): I understand that my SFIF regulations in Title 44 of the ICC of I | aim payment COVERAGE D COVERAGE D Cory limit (maximum limit (Coverage D limactivity ayment (Coverage Letter of mitigation Proof of paym Elevation certification certification certification continuation continuation continuation continuation continuation certification | I consent to the assignment of the Increased Cos My community official provided me with an Assign I have signed the Assignment of Coverage D For INCREASED COST OF COMPLIANCE (ICC) Ilimits shown in 44 CFR 61.6) mit shown on Declarations Page) mit, or regulatory limit minus Coverage A claim pay A) ation compliance or building certificate of occupance ent from contractor that performed and completed ficate (with photos) showing the compliance activit at to federal law, the National Flood Insurance Act | t of Compliance clair ment of Coverage E m and provided it to yment) by from community's the compliance active y has been complete of 1968, as amended | m payment D Form my community official TOTALS \$ \$ \$ \$ \$ \$ \$ \$ \$ \$ \$ building official dity(ies) ed (if building elevated) d, and applicable federal r presented any false |
| Assignment: (select if assigning ICC classes community for a FEMA-hazard mitigation grant) Building coverage regulate Building coverage policy line ICC coverage limit (lesser Total cost of compliance a Building Property claim partice advance payment ICC final payment Net ICC claim Attachments that support my ICC Proof of Loss (check all that apply): I understand that my SFIF regulations in Title 44 of tit I have not knowingly and adocument in connection wunited State Codes. | aim payment COVERAGE Decory limit (maximum limit (Coverage A limit activity ayment (Coverage Decory limit limit (Coverage Decory limit l | I consent to the assignment of the Increased Cos My community official provided me with an Assign I have signed the Assignment of Coverage D For INCREASED COST OF COMPLIANCE (ICC) Ilimits shown in 44 CFR 61.6) mit shown on Declarations Page) mit, or regulatory limit minus Coverage A claim pay A) ation compliance or building certificate of occupance ent from contractor that performed and completed ficate (with photos) showing the compliance activit at to federal law, the National Flood Insurance Act I Regulations, Chapter 1, Subchapter B. concealed a material fact, made a false or fraudul | t of Compliance clair ment of Coverage I m and provided it to ment) ey from community's the compliance activ y has been complete of 1968, as amended ent representation of | m payment D Form my community official TOTALS \$ \$ \$ \$ \$ \$ \$ \$ \$ \$ \$ building official dity(ies) ed (if building elevated) d, and applicable federal r presented any false |
| Assignment: (select if assigning ICC cla to community for a FEMA hazard mitigation grant) Building coverage regulate Building coverage policy li ICC coverage limit (lesser Total cost of compliance a Building Property claim pa ICC advance payment ICC final payment Net ICC claim Attachments that support my ICC Proof of Loss (check all that apply): I understand that my SFIF regulations in Title 44 of ti I have not knowingly and odocument in connection w United State Codes. By signing and dating this | aim payment COVERAGE DESCRIPTION OF COVERAGE DESCRIPTI | I consent to the assignment of the Increased Cos My community official provided me with an Assign I have signed the Assignment of Coverage D For INCREASED COST OF COMPLIANCE (ICC) Illimits shown in 44 CFR 61.6) mit shown on Declarations Page) mit, or regulatory limit minus Coverage A claim page attion compliance or building certificate of occupance and from contractor that performed and completed ficate (with photos) showing the compliance activition to federal law, the National Flood Insurance Act I Regulations, Chapter 1, Subchapter B. concealed a material fact, made a false or fraudul acknowledge that any such action may be punished der penalty of perjury that the foregoing is true and | t of Compliance clair ment of Coverage I m and provided it to ment) by from community's the compliance activ y has been complete of 1968, as amended ent representation of able by fine of imprised d correct. | m payment D Form my community official TOTALS \$ \$ \$ \$ \$ \$ \$ \$ \$ \$ building official dity(ies) ed (if building elevated) d, and applicable federal r presented any false |

JUNE 2023 EDITION C – 11

First Notice of Loss, FF-206-FY-21-110

Policyholders use this to give prompt written notice of a flood loss to their NFIP insurer, with information to aid a policyholder with reporting the loss.

| | | FIRST | NOTICE OF L | oss | | |
|---|--|---|---|--|--|--|
| | in section VII.J.1. This form includ | | | | s required by the <u>Standard Flood In</u> ng the loss. | surance |
| POLICYHOLE | 804 (42.50) | | | | POLICY NO.: | |
| PROPERTY A | | | | | DATE OF LOSS: | |
| CITY: | ADDRESS. | STATE: | ▼ ZIP: | | TIME OF LOSS: | |
| 5 = | 200 | SIAIE. | | | | |
| MAILING ADI | JRESS: | | Same as p | горепу | PHONE NO. #1: | |
| CITY: | | STATE: | | | PHONE NO. #2: | |
| E-MAIL #1: | | | E-MAIL #2: | - | | |
| MORTGAGE | E(S): | | | | | |
| NOTES TO IN | ISURER (e.g., when to contact): _ | | | | | |
| Alternate Co | ntact Information | | | | | |
| ALTERNATE | CONTACT: | | | RELA | TIONSHIP: | |
| PHONE #1: | PH | ONE #2: | | E-MAI | L: | |
| - NOTES TO IN | ISURER (e.g., when to contact): | W | | | | |
| Loss Informa | and the state of t | | | | | |
| loss | | | waters from any sour | | | |
| happened (select cause of loss that applies): | Land collapse/subsidence along | er & excessive rain lk, backup or relea g a shore from ero | n ise (e.g., dam, reservo sion/undermining caus | sed by wave | or water distribution or sewer system) s/currents exceeding anticipated cyclical s. & Labor Property Removed | |
| (select cause of loss that applies): | Mudflow from loss of brush cover Water containment system breat Land collapse/subsidence along Loss Avoidance Measures (selection) | er & excessive rain k, backup or relea g a shore from eros ect measures that a | n use (e.g., dam, reservo sion/undermining caus apply): Sand | sed by wave | s/currents exceeding anticipated cyclical es & Labor Property Removed | to Safety |
| (select cause of loss that applies): Did flood wate Has flood wat | Mudflow from loss of brush cove Water containment system brea Land collapse/subsidence along | er & excessive rain uk, backup or relea g a shore from ero ect measures that a Yes \bigcup No \bigcup A Yes \bigcup No \bigcup No \bigcup A | n ise (e.g., dam, reservo sion/undermining caus | sed by wave | c/currents exceeding anticipated cyclical es & Labor Property Removed uilding/unit Detached garage ent Crawlspace E | to Safety Shed |
| (select cause of loss that applies): Did flood wate Has flood wat If no, date wh | Mudflow from loss of brush cover Water containment system breat Land collapse/subsidence along Loss Avoidance Measures (select touch or enter the building: | er & excessive rain uk, backup or relea g a shore from ero ect measures that a Yes \bigcup No Yes \bigcup No | n see (e.g., dam, reserve sion/undermining causapply): Sand Building(s)/area(s) iffected by flood vater (select all hat apply): | bags, Suppli Main b Basen | s/currents exceeding anticipated cyclical es & Labor Property Removed uilding/unit Detached garage ent Crawlspace E oor Second floor Third flo | to Safety Shed |
| (select cause of loss that applies): Did flood wate Has flood wat If no, date wh | Mudflow from loss of brush cover Water containment system breat Land collapse/subsidence along Loss Avoidance Measures (select touch or enter the building: en access expected: d water (approx.): feet | er & excessive rain uk, backup or relea g a shore from ero ect measures that a Yes \bigcup No Yes \bigcup No | n see (e.g., dam, reserve sion/undermining causapply): Sand Building(s)/area(s) iffected by flood vater (select all hat apply): | bags, Suppli Main b Basen | s/currents exceeding anticipated cyclical es & Labor Property Removed uilding/unit Detached garage ent Crawlspace E oor Second floor Third flo | to Safety Shed nclosure or & above |
| (select cause of loss that applies): Did flood wate Has flood wat If no, date where the Height of flood Post-loss Info | Mudflow from loss of brush cover Water containment system breat Land collapse/subsidence along Loss Avoidance Measures (select touch or enter the building: er receded from the building: en access expected: dispersion feet cormation | er & excessive rain ak, backup or relea g a shore from ero ect measures that a Yes No Yes No inches T | n see (e.g., dam, reserve sion/undermining causapply): Sand Building(s)/area(s) iffected by flood vater (select all hat apply): | bags, Suppli Main b Basen First fi | s/currents exceeding anticipated cyclical es & Labor | to Safety Shed nclosure or & above Contents |
| (select cause of loss that applies): Did flood wate Has flood wat If no, date who Height of flood Post-loss Infi Was power to | Mudflow from loss of brush cover Water containment system breat Land collapse/subsidence along Loss Avoidance Measures (select touch or enter the building: en access expected: dependent of the building feet cormation dependent of the building lost: Yes No Interactor(s) already hired and standard contractor(s) already hired and standard contractor(s) water loss of the building lost: Yes No Interactor(s) already hired and standard contractor(s) water loss of the building lost: Yes No Interactor(s) water loss of the building lost: Yes No Interactor(s) water loss of the building lost: Yes No Interactor(s) water loss of the building lost: Yes No Interactor(s) water loss of the building lost: Yes No Interactor(s) water loss of the building lost: Yes No Interactor(s) water loss of the building lost: Yes No Interactor(s) water loss of the building lost: Yes No Interactor(s) water loss of the building lost: Yes No Interactor(s) water loss of the building lost: Yes No Interactor(s) water loss of the building lost: Yes No Interactor(s) water loss of the building lost: Yes No Interactor(s) water loss of the building lost: Yes No Interactor(s) water loss of the building lost: Yes No Interactor(s) water loss of the building lost: Yes No Interactor(s) water loss of the building lost: Yes No Interactor(s) water loss of the building lost: Yes No Interactor(s) water loss of the building lost: Yes No Interactor(s) Water loss of the building lost: Yes No Interactor(s) Water loss of the building lost: Yes No Interactor(s) Water loss of the building lost: Yes No Interactor(s) Water loss of the building lost: Yes No Interactor(s) Water loss of the building lost: Yes No Interactor(s) Water loss of the building lost: Yes No Interactor(s) Water loss of the building lost: Yes No Interactor(s) Water loss of t | er & excessive rain alk, backup or relea g a shore from ero ct measures that a Yes No Yes No inches T | nse (e.g., dam, reservo sion/undermining causapply): Sand Building(s)/area(s) Iffected by flood vater (select all hat apply): Type of property dar been restored: Dillowing (select all to be property dar been restored) | bags, Suppli Main b Basen First flomaged (sele | c/currents exceeding anticipated cyclical es & Labor | to Safety Shed inclosure or & above Contents Yes No |
| (select cause of loss that applies): Did flood wate Has flood wat If no, date where Height of flood Post-loss Info | Mudflow from loss of brush cover Water containment system breat Land collapse/subsidence along Loss Avoidance Measures (select touch or enter the building: en access expected: en access expected: feet en access expected: en | er & excessive rain alk, backup or relea g a shore from ero ct measures that a Yes No Yes No inches T | nase (e.g., dam, reservo sion/undermining causapply): Sand Building(s)/area(s) offected by flood evater (select all hat apply): Type of property dam of the property | bags, Suppli Main b Basen First fli maged (sele Yes Natapply): | s/currents exceeding anticipated cyclical es & Labor | to Safety Shed Inclosure or & above Contents Yes No |
| (select cause of loss that applies): Did flood wate Has flood wat If no, date who Height of flood Was power to Contractor Contractor | Mudflow from loss of brush cover Water containment system breat Land collapse/subsidence along Loss Avoidance Measures (select touch or enter the building: en access expected: en access expected: feet en access expected: en | er & excessive rain ak, backup or relea g a shore from ero ect measures that a Yes No Yes No inches T f yes, has power rted any of the fo | ise (e.g., dam, reservo sion/undermining causapply): Sand Building(s)/area(s) iffected by flood vater (select all hat apply): Type of property dar r been restored: Dillowing (select all the | maged (selection of the content of t | coccurrents exceeding anticipated cyclical es & Labor | to Safety Shed inclosure or & above Contents Yes No Repairs |

C – 12 JUNE 2023 EDITION

Manufactured (Mobile) Home/Travel Trailer Worksheet, FF-206-FY-21-111, page 1

Policyholders use this form to provide information about the flood damage to a manufactured (mobile) home or travel trailer.

| | DEPARTMENT OF HOMELAND SEC Deral Emergency Management National Flood Insurance Program | Agen | Expiration: 07-31-20 |
|---|--|----------|--|
| MANUFACTURED | (MOBILE) HOME/TRAVEL T | RAIL | ER WORKSHEET |
| Policyholders use this form provide specification of flood-damaged building property showing the Insurance Policy (SFIP) in sections VII.J.3. and (Residential Condominium Building Association | quantity, description, actual cash value a VII.J.4.f. (Dwelling Form and General Pro | nd am | ount of loss, as required by the Standard Flood |
| POLICY NO.: | DATE OF LOSS: | | CLAIM/FILE NO.: |
| Policyholder Information | | Click | k on box below to upload exterior photo or diagram c |
| POLICYHOLDER: | | | manufactured (mobile) home or travel trailer (image files: *.jpg, *.gif, *.png, *.tif) |
| PROPERTY ADDRESS: | | | |
| CITY: | | | |
| | HONE #2: | | |
| E-MAIL(S): | ¥ . | | |
| Site Hazard Information | | | |
| Site type: | FIRM date: | | |
| Date manufactured home/travel trailer was perm | | - | |
| Building's FIRM status (from the date of constru | ction determination): | | |
| Building Specifications (manufactured home | /travel trailer factory-built sections) | Sec | tion Identification |
| | | - | rce: Data plate Chassis |
| Manufacturer & model: | | - | ☐ Title ☐ HUD tag |
| Unit configuration: | | = | ☐ Deed ☐ None found |
| Section 1 dimensions (width x length): | x Sec. 1 sq. ft.: | Ser | ial No./VIN (Section 1): |
| | rea of fully-assembled unit: | Cor | mments: |
| Quality of construction/condition of unit: | r Average Good Excellent | Prin | cipal residence: Yes No N/A |
| Building Specifications (chassis/frame) | A5 131 Tools 7766 V1 57 101 | | 187 St. 184 St. 187 St |
| Chassis components removed (select all that ap | ply): Tongue Wheels Ax | les [| Spring assemblies Add comments |
| Building Specifications (foundation) | | | |
| Foundation classification: | | ▼ Fo | undation type: |
| Foundation material: | → Primary footin | g type: | |
| Installation/anchoring method consisted of o | ver-the-top or frame ties-to-ground anchors | | |
| [1] [1] (1) [1] [1] [1] [1] [1] [1] [1] [1] [1] [1] | manufacturer's specifications | | |
| I I accorded with | | | |
| (select all the apply): | state or local building standards | | |
| (select all the apply): accorded with complied with | state or local building standards community's floodplain management requirem | ents * | |
| (select all the apply): accorded with complied with | A CANADA DE CARTES COMO DE CONTRACTOR ANTO COMO MANDE CONTRACTOR DE CONTRACTOR DE CONTRACTOR DE CONTRACTOR DE C | | e described location since 9/30/1982 |
| (select all the apply): accorded with complied with complied with * unless it I | community's floodplain management requirem | the sam | e described location since 9/30/1982 ties (straps/cables) |
| complied with | community's floodplain management requirem has been continuously insured by the NFIP at to straps Frame ties (straps/cables) | the sam | |

JUNE 2023 EDITION C – 13

Manufactured (Mobile) Home/Travel Trailer Worksheet, FF-206-FY-21-111, page 2

Policyholders use this form to provide information about the flood damage to a manufactured (mobile) home or travel trailer.

| New/replacement | t unit dotaile | | | instructions | isting unit deta | oile |
|--|---|--------------------|--------------------------------------|---|-------------------------------------|---|
| Provide details and the retail value of | | ctured | Provide details an | | | (used value) of the f |
| nome (identical unit damaged by the floor of similar style, size and qualify, if the manufactured). Attach the valuation/app | ood or another manufacturer flood-damaged unit is no | r's unit Ionger | damaged manufactorior to the flood). | ctured home (Attach the valu | used/depreciate uation/appraisal | ed replacement cost report to this workshe |
| Manufacturer & model: | | - | Manufacturer & m | odel: | | |
| Jnit configuration: | ▼ Year built: | <u> </u> | Unit configuration: | | | Year built: |
| Gross dimensions (w x I): | Gross area: | | No. of bedrooms: | Gros | s area of fully-a | ssembled unit: |
| Select source of new manufactured hom | ne values Show options b | elow | Select source of u | sed manufactu | red home value | es Show options be |
| (select "appraised values" if value or "calculated values" if value | | | | New/ replacement cost values (RCV) | Depreciation | Used/ depreciated replacement cost values (ACV) |
| Base structure values of factory u | ınit | appr | aised values | \$ | \$ | \$ |
| Add factory component upgrades | deduct missing components | appr | aised values | \$ | \$ | \$ |
| Adjusted values of factory unit | | | | \$ | \$ | \$ |
| Add add-ons & others costs | | appr | aised values 🔻 | \$ | \$ | \$ |
| Total pre-loss values of building | | | | \$ | \$ | \$ |
| Coverage-to-value calculation: | Actual Cash Value (ACV) of loss | | | | 1 | |
| % | Actual Cash Value (ACV) o | t loss | \$ | | | |
| | Actual Cash Value (ACV) o | ifloss | \$ | | J | |

C – 14 JUNE 2023 EDITION

Advance Payment Request, FF-206-FY-21-113

Policyholders use this to request an advance payment for flood damage to eligible insured building property and personal property.

| Request Date:F6 | DEPARTMENT OF HOMELAN ederal Emergency Manage National Flood Insurance F | ement Age | | OMB Control Number: 1660-0005 Expiration: 01-31-2024 |
|--|--|--|---|---|
| | ADVANCE PAYMENT F BUILDING AND CONTE | | | |
| Policyholders use this form to request an adva and personal property (if this coverage was pu | | ment for flood | damage to elig | gible insured building property |
| | | | | NO.: |
| PROPERTY ADDRESS: | | | | |
| CITY: | | | | #1: |
| CITY: | | | | |
| 55 | | | | |
| | EMAIL # | | | |
| MORTGAGEE(S): | | | | <u> </u> |
| AGENT/AGENCY: | | | | 0. #1: |
| AGENT EMAIL(S): | | | PHONE NO | 0. #2: |
| COVERAGE / BENEFIT TYPE | AMOUNT OF COVERAGE | DEDU | ICTIBLE | AMOUNT OF REQUEST |
| COVERAGE A – BUILDING PROPERTY | \$ | \$ | | \$ |
| COVERAGE B – PERSONAL PROPERTY | \$ | \$ | | \$ |
| | NE | T AMOUNT | REQUESTED: | \$ |
| (1) The advance payment is not a payment for the issuance and acceptance of an advance insurer. (2) The issuance and acceptance of an advance insurer. (3) The issuance and acceptance of an advance and issuance of an advance of the insurer of the payment in the insurer of the payment and agree to the insurer of an advance payment will for its acceptance of an advance payment its acceptance of an advance payment and agree to the payment its acceptance of an advance payment and agree to the payment its acceptance of an advance payment will for its acceptance of an advance payment and agree to the p | ance payment does not prejudice of ance payment does not constitute a diproperty suffered a loss that is inside under my SFIP, or if the advance repay the advanced payment (or pinot affect my right to seek additional reduce the final payment by the amany mortgagee shown on the Declar of loss on any advance payment and and sworn Proof of Loss meeting vance payment, except as may other | n admission of ured under me payment excoortion thereof all payment undount of any arrations Page for Coverage and all of the results. | aim or defense of coverage und ny SFIP. eeds the amount f). der the terms a dvance paymen of my policy as A - Building Prequirements of | e available to either me or my der my SFIP. Int of the actual insured loss, I am and conditions of my SFIP. Int(s) made to me. Is well as any other mortgagee or operty. Ithe SFIP for all amounts |
| Administrator under any applicable waive | | | DATE SI | GNED: |
| POLICYHOLDER SIGNATURE:OWNER NAME: | OWN | IER TITLE: _ | | *** |
| FEMA Form FF-206-FY-21-113 (formerly 086-0 (3/21) | | | | Page 1 of 2 |

JUNE 2023 EDITION C – 15

Advance Payment Request (ICC), FF-206-FY-21-114

Policyholders use this form to request an advance payment of the total benefits payable under Increased Cost of Compliance (ICC) coverage.

| Request Date:F | ederal Emergency | HOMELAND SECURITY / Management Ageno Insurance Program | | OMB Control Number: 1660-00 Expiration: 01-31-20 |
|---|--|--|--|---|
| | | YMENT REQUEST OF COMPLIANCE (ICC) | | |
| Policyholders use this form to request an adv | | | creased Cost | of Compliance (ICC) coverage. |
| POLICYHOLDER: | | | POLICY NO | .: |
| PROPERTY ADDRESS: | | | CLAIM/FILE | NO.: |
| CITY: | STATE: | ▼ ZIP: | DATE OF LO | OSS: |
| MAILING ADDRESS: | · · · | Same as property - | PHONE NO | . #1: |
| CITY: | STATE: | ▼ ZIP: | PHONE NO | . #2: |
| EMAIL #1: | - | EMAIL #2: | | . . |
| MORTGAGEE(S): | | - | | |
| AGENT/AGENCY: | | | PHONE NO | . #1: |
| AGENT EMAIL(S): | | | PHONE NO | . #2: |
| COVERAGE / BENEFIT | TYPE | AMOUNT OF COV | /ERAGE | AMOUNT OF REQUEST |
| COVERAGE A – BUILDING PROPE | RTY | \$ | | \$ Not applicable for ICC |
| COVERAGE D - INCREASED COST | OF COMPLIANCE | \$ | | \$ |
| | 79,995 - 100 - 100 - 100 - 100 - 100 - 100 - 100 - 100 - 100 - 100 - 100 - 100 - 100 - 100 - 100 - 100 - 100 - | NET AMOUNT RE | QUESTED: | \$ |
| (select all that apply): | estimate from a contract (with photos) prior to the [m] up to one half (50%) of gree to the following control only for eligible Increase the payment does not pred and sworn Proof of Los ent, except as may other used within the permitted amounts not spent on surface inch include, but are not of my SFIP, 44 C.F.R. (A(3), Sections VIII.B. an | start of the compliance activit ny insurer] provide me an adv the Increased Cost of Compl dictions: ed Cost of Compliance activit judice or waive any claim or s meeting all of the requirem wise be authorized by FEMA I time limits for completing the the eligible activities. Failure t limited to, a determination th Chapter 1, Subchapter B, Pa d VIII.G.3.; a Federal Debt C | ies) with scheel y (if elevating) vance paymen iiance (ICC) be ies. defense availa ents of the SF 's Federal Insi e eligible activ to do so will su at my policy is rt 61, Appendi | t in the amount requested above enefits available under my able to either me or my insurer. The for all amounts received, urance Administrator under any lities (or any extensions that may be ject me to any available to void pursuant to the General x A(1) and Appendix A(2), |
| POLICYHOLDER SIGNATURE:OWNER NAME: | | OWNER TITLE: | _ DATE SIG | GNED: |
| FEMA Form FF-206-FY-21-114 (formerly 086- (3/21) | | | | Page 1 o |

C – 16 JUNE 2023 EDITION

Claim Appeal, FF-206-FY-21-115

A policyholder may appeal a denial by an NFIP insurer directly to FEMA. See page CLAIMS JOURNEY-72 of this Manual for an explanation of the appeal process and requirements.

| Federal E | MENT OF HOMELAND SEC Emergency Management ational Flood Insurance Program | | OMB Control Number: 1660-000 Expiration: 01-31-202 |
|---|--|--|---|
| | CLAIM APPEAL | | |
| A policyholder may appeal a denial by an NFIP insurer d of the denial letter for the item(s) denied, (b) include a co that supports the appeal. The policyholder may submit th by mail to: FEMA, 400 C Street SW, 6th Floor, Washingt as follows: the 60-day window begins on the day after the Sundays and legal holidays. If the 60th day falls on a we next day that is not a weekend day or legal holiday. The email, or the postmark date or express carrier's acceptar process, the policyholder may continue to work with the i item(s) subject to appeal. Filing an appeal does not waiv submission period or the one-year time frame to file suit. | py of the denial letter, and (c) incle appeal to FEMA either: (1) by eon, DC 20472-3010. Please note e date on the denial letter and inclekend day (i.e., Saturday or Sundappeal submission date, determinate date of the physical mail, musnisurer and the flood adjuster to reany of the requirements within the | ude this completed mail to: FEMA-NFIF FEMA calculates t udes every calenda ay) or a legal holida ed by reference to t fall within this 60-cesolve any outstand | form, along with documentation P-Appeals@fema.dhs.gov, or (2) the 60-day time period to appeal ar day, including Saturdays, ay, FEMA extends the period to the the electronic time stamp of the day time period. During the appeal ling issues, including the denied |
| Insurer-Policy-Loss Information | | | |
| INSURER: | 1 | | Days since date of denial: |
| POLICY TYPE: Dwelling Form | POLICY NO.: | | Today |
| General Property Form | DATE OF LOSS: | Tin | nely submission must occur by: |
| Residential Condominium Building Association Policy | DATE OF DENIAL: | | Enter a valid date |
| Policyholder Contact Information Select to add add | litional policyholder or spouse (if any) | Select to add | third-party representative (if any) |
| POLICYHOLDER: | PHONE #1: | | PHONE #2: |
| POLICYHOLDER EMAIL #1: | EMAIL: | # 2: | |
| POLICYHOLDER PROPERTY ADDRESS:POLICYHOLDER PROPERTY CITY: | | STATE: | ▼ ZIP: |
| Appeal Issue # 1 Issue: | | | nied in denial letter: 🗌 Yes 📗 No |
| Filename: supporting documentation # 1 : In space below, provide basis for your appeal and explai | - h | Document C | - Annual III |
| + - Click to add/remove another issue (if any) | | | |
| | | | |
| FEMA Form FF-206-FY-21-115 (formerly 086-0-25) | Reset Form | | Page 1 of |

JUNE 2023 EDITION C – 17



APPENDIX D: Structural Drying

Bulletin w-13025a: The structural drying bulletin provides guidance for structural drying under the SFIP.

U.S. Department of Homeland Security 500 C Street, SW Washington, DC 20472



May 14, 2013

MEMORANDUM FOR: Write Your Own (WYO) Principal Coordinators and the

National Flood Insurance Program (NFIP) Direct Servicing Agent

Janua Sale

FROM: James A. Sadler, CPCU, AIC

Director of Claims

Federal Insurance and Mitigation Agency

SUBJECT: Claims Guidance - Structural Drying and Other Related Items

The purpose of this bulletin is to provide claims guidance regarding coverage for structural drying under the Standard Flood Insurance Policy (SFIP). This paper assumes some knowledge on the part of the reader, but reference to the glossary and other addenda can be helpful.

The SFIP pays the cost to repair damage that is a direct physical loss by or from flood, as flood is defined in the SFIP, to the policyholder's insured property. To the extent that structural drying of the policyholder's insured building meets this test, the claim for building drying may be paid. The SFIP will not pay for claims to dry building components that are typically removed due to the poor quality of the flood water – removal of carpet and drywall appropriate to the flooding is a typical example.

Building materials are typically porous, and when in contact with flood water the more porous materials may not be salvageable. Building materials that are salvageable are less porous so less water is absorbed; however, because of this characteristic, the absorbed moisture does not pass through the material easily, making salvageable building materials generally difficult to dry. Water on the surface of material with low porosity quickly evaporates; however, because air movement cannot reach inside the material, a different approach to the removal of the absorbed water held inside material (bound water) is more effective than previous approaches. This method (drying bound water after removing unsalvageable building materials) emphasizes a specific type of dehumidification equipment, a changing approach to the utilization of air movement, and an increased role of temperature.

Evaporating water within salvageable building material can be best accomplished by increasing the vapor pressure differential, which is the force created between the moisture in the affected material compared to the amount of water vapor removed in the affected air. When the outdoor environment or the building's HVAC system is insufficient for drying, the most effective means to increase vapor pressure differential is with low grain refrigerant (LGR) or desiccant type dehumidifiers, which are capable of removing a significant amount of moisture from

JUNE 2023 EDITION D – 1

Claim Guidance – Structural Drying and Other Related Items May 14, 2013 Page 2

the affected air. The drying process can be aided by elevating the temperature of affected material with the introduction of low controlled heat; this will promote the release of moisture bound inside the material so it can be drawn into the affected air and removed by dehumidification. While initially some high velocity air movement from centrifugal fans may be needed to help evaporate surface and free water when it is present, the emphasis for the greater volume of air movement from axial fans is most effective to complete the drying process (see: Figure 1).

Before mechanical drying is initiated, non-salvageable building and contents items should be removed, salvageable building material should be cleaned and treated against mold and mildew, and the affected components of the building's main electrical and HVAC systems should be restored and sanitized. Separation of the affected area from unaffected areas should be reestablished if required prior to tear-out. Once accomplished, mechanical drying can commence. These costs may be included in flood insurance claims estimate by one of the following methods:

- 1. Square foot (SF) allowance when rented equipment or professional services are not involved, a SF allowance to dry can be considered. Such allowance would represent the usage and costs of operating the HVAC system beyond the typical seasonal use and for fans, dehumidifiers or space heaters the insured may use. Reasonable adjustments should be applied if drying non-living spaces or areas of a building with no climate control.
- 2. When drying services are performed and the submission of an itemized invoice is not supported with a properly completed "drying log," consideration for the duration, type, and number of equipment should follow these guidelines once a reasonable attempt to verify the quantity and type of equipment is made:

<u>Duration</u> – drying should be performed for 1, 2, or 3 days based on the degree of saturation at the onset of drying. Consider the following factors:

- The length of time flood water remained inside the building;
- The reasonable period unsalvageable materials remained installed; and
- The length of time after the removal of unsalvageable building items, building clean-up and sanitizing was performed, to the start of mechanical drying.

<u>Dehumidifiers</u> – capacity is based on the quantity of material saturated by bound water:

- In climate-controlled areas, the following formulas should be used with the respective dehumidifier type in order to determine the amount of dehumidification capacity necessary:
 - Low Grain Refrigerant (LGR) unit: volume of the affected area in cubic feet ÷ 50 = the required AHAM pints.
 - o Desiccant unit: volume of the affected area in cubic feet \div 60 x 2 = required CFM.
 - When both type of dehumidifiers are utilized in the same affected area, the combined capacity of all the units should not exceed the capacity determined of one formula.
 - Standard or conventional refrigerant units should not be considered.

D – 2 JUNE 2023 EDITION

Claim Guidance – Structural Drying and Other Related Items May 14, 2013 Page 3

- For interior building areas with minimal saturated material or with limited climate control, e.g., an unfinished basement or cellar, dehumidification capacity should be reduced.
- For areas of a building exposed to soil or outdoor conditions, e.g., crawlspaces, attached garages, or attached utility and storage rooms, dehumidification should not be considered.
- Ducting (flex or plastic lay-flat) may be utilized with desiccant units.

Air movers (see Figure 2 and 3):

- The number of air movers on day one (one day duration) should be based on the following:
 - Elapsed time between the completion of building tear-out, cleaning and sanitizing, to the start of mechanical drying;
 - o Presence of affected salvageable material:
 - Exposed perimeter wall sheathing one air mover per 16 LF
 - Salvageable floors at least one air mover per room or closet;
 - With interior wall removal:
 - The elimination of the one air mover per room or closet criteria
 - Requires a greater emphasis on the volume of air movement
 - o Total size of the affected area;
- When drying surface, free and bound water:
 - Two-day duration quantity equals 50% of the day 1 total number of air movers
 - Three-day duration sum of air movers for day 2 and 3 equals number for day 1
- When drying bound water only the number of air movers per day should remain the same
- In crawlspace areas the number of air movers should be less than in finished living spaces, but at least one air mover per enclosed area; but the total number of air movers should not be more than 50% of the total number of vented openings.
- Low amperage axial fans are more effective in moving a greater volume of air.
- Larger high amperage axial fan types are more effective in larger open areas.
- Centrifugal fans are best for velocity air movement across wet flat surfaces.

<u>Plastic Containment barriers</u> – if utilized over an existing interior wall or door opening, or over a porous or poorly sealed interior door, but not over an existing exterior door or window.

- 3. When drying services are performed and a properly completed "drying log" is submitted along with the itemized invoice, the insurer and their claim representative should take into consideration the number of drying equipment units validated by the drying log for the drying duration presented. The following charges can also be considered:
 - Supplemental heaters;
 - High-pressure axial fans with ducting when utilizing low controlled heat; and
 - Labor for initial assessment and setup, daily monitoring, and final takedown; all other labor allowances are considered included

JUNE 2023 EDITION D – 3

Claim Guidance – Structural Drying and Other Related Items May 14, 2013 Page 4

What is a drying log? It is a record of daily temperature and relative humidity readings of both indoor and outdoor air, plus moisture readings and the recorded location of affected and unaffected building materials, as well as the drying goal and dry standard for the affected materials. The properly completed drying log, an industry standard, should also include a moisture map, the daily operating status of the building's HVAC system and all the instruments and equipment used by the technician.

<u>Water Mitigation Review:</u> In cases where the drying charges submitted with a drying log are beyond the parameters described under Method 2 presented above, the claim review process should include an independent review of the charges by a qualified third party; however, the reviewer's recommendation should never supersede the terms, conditions and limitations of the SFIP or other FEMA claim guidance.

Other related issues:

- 1. Water extraction It is important that the estimated unit price for water extraction reflect what is actually required, such as when extracting water with a pump, hose and periodic monitoring, as in "pump-out"; this is a different task with a different cost compared to performing water extraction manually using a wet vacuum or specialized extraction equipment when salvaging structural building material. When flood water is extracted to aid the removal of carpet and padding, it is included in its removal unit price; when it is used during the course of cleanup, as in the removal of spent cleaning water, it is included in the cleanup unit price.
- 2. Other equipment When generators, negative air movers, air filtering equipment, personal protection equipment, and any other equipment and associated labor are needed for the removal of damaged building material, cleaning, or the application of mildewcide (when it is directly caused by or from flood), they are considered included in the unit price for material removal, cleaning, or mildewcide application.
- 3. <u>Sealers and preservatives</u> When a claim includes drying a salvageable item, the charge to apply a sealer or preservative on the same item is not allowed unless there is documentation that the sealer or preservative was applied before the loss.
- 4. Temporary power When a building's electrical system is not operable the charge for a generator to power drying equipment is not allowed. Generators used to power large desiccant dehumidifiers may be considered when the capacity of dehumidification is validated and a properly completed drying log is provided. When the building's power supply is considered insufficient and a generator and auxiliary distribution equipment is needed to power drying equipment, a charge may be allowed under specific circumstances. In such cases the insurer should be contacted immediately to discuss the circumstances involved and third-party review should be considered early in these rare commercial claims.

D – 4 JUNE 2023 EDITION

Claim Guidance – Structural Drying and Other Related Items May 14, 2013 Page 5

- 5. <u>Drying prior to building's HVAC restoration</u> Mechanical drying should not be performed prior to tear out, clean up, sanitizing treatment and the full restoration of the HVAC system. However, when mechanical drying is performed prior to the full restoration of the HVAC all charges for temporary climate control or any subsequent charges for cleaning, sanitizing, or drying are not covered and cannot be paid.
- 6. Extraneous equipment charges The cost to clean, sanitize, or maintain equipment after usage is included in its unit price.
- 7. Overhead and profit A contractor's allowance for overhead and profit is applicable only when a properly completed drying log is submitted, the contractor either hired or performed the services, and it is reasonable that the contractor's responsibility and oversight were necessary with the services.
- 8. Non-covered items The SFIP does not cover the cost to dry building material (1) that has been claimed in a removal and replacement allowance, (2) not directly damaged by flood, (3) that is an exterior item in direct contact with the elements, (4) excluded items, such as those in a basement or below the lowest elevated floor of a Post-FIRM elevated building, or (5) when the cost of drying an item is more than the value of the item.

NOTE: This document is not an industry standard for drying technicians, nor is it a guide to structurally dry a building.

Any questions regarding this guidance should be forwarded through the designated point of contact within your organization then directed to Dan Thorne at Anthony.Thorne@fema.dhs.gov.

Once again we ask for your cooperation.

Suggested Routing: WYO Vendors, Claims, IBHS, Government Technical Representatives, Independent Adjusting Firms

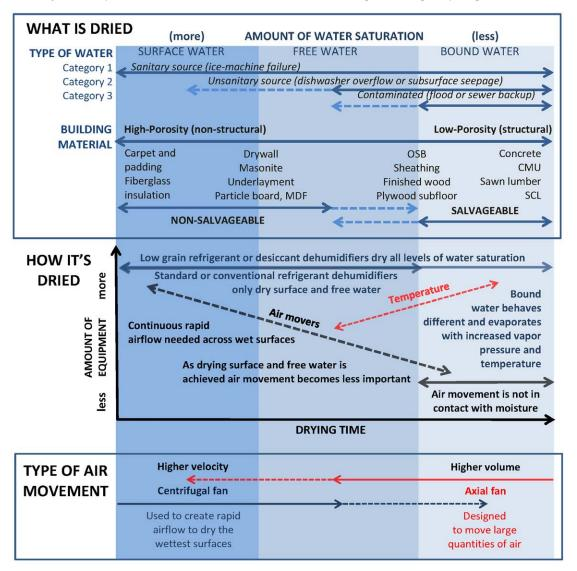
www.fema.gov

JUNE 2023 EDITION D – 5

Claim Guidance – Structural Drying and Other Related Items May 3, 2013 page 6

(FIGURE 1)

For coverage under the SFIP the scope to dry a flood damaged building is typically limited to drying "bound water", water which is held inside salvageable structural material. Salvageable material does hold some "free water", water that is absorbed below the surface into the open spaces of pores. But after the removal of unsalvageable building items, cleaning and treating against mold and mildew, and the removal of spent cleaning water, any residual water left on the surface or absorbed into pores will quickly evaporate.

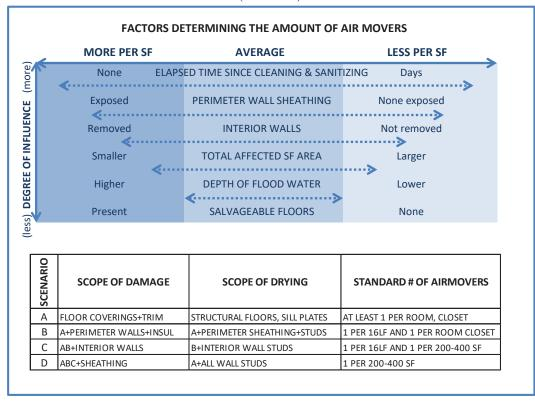


In some losses flood-related subsurface seepage may be considered "category 2" by the restorer. In such instances drying non-structural building material may be possible.

D – 6 JUNE 2023 EDITION

Claim Guidance – Structural Drying and Other Related Items May 3, 2013 page 7 $\,$

(FIGURE 2)



GUIDE TO INITIAL (DAY 1) QUANTITY OF AIR MOVER BASED ON DRYING SCENARIO AND SIZE OF TOTAL AFFECTED AREA (DWELLING) (Assumes no elapsed time after building tear out, cleaning, and sanitizing)

| <u>o</u> | PER SQUARE FO | OT QUANTITY C | F AIR MOVER BA | ASED ON TOTAL | AFFECTED AREA |
|----------|-----------------|------------------|------------------|------------------|------------------|
| SCENARIO | 600 SF / 100 LF | 1200 SF / 140 LF | 1800 SF / 175 LF | 2400 SF / 200 LF | 3000 SF / 225 LF |
| Α | 60 SF | 75 SF | 85 SF | 92.5 SF | 100 SF |
| В | 60 SF | 75 SF | 85 SF | 92.5 SF | 100 SF |
| С | 65 SF | 90 SF | 106 SF | 124 SF | 140 SF |
| D | 200 SF | 250 SF | 300 SF | 350 SF | 400 SF |

When mechanical drying begins a brief # of days after final cleaning and sanitizing, the "per square foot" amount should be adjusted accordingly (up to +50%). In cases when drying starts a considerable time after, the entire invoice should be referred for an independent review.

JUNE 2023 EDITION D – 7

Claim Guidance – Structural Drying and Other Related Items May $14,\,2013,\,page~8$

(FIGURE 3)



EXAMPLE DRYING PROJECT (surface, free and bound water)

| Duration | Day 1 | Day 2 | Day 3 | Total | Average |
|----------|-------|-------|-------|-------|---------|
| Actual | 12 | 7 | 5 | 24 | 8 |
| Estimate | 8 | 8 | 8 | 24 | 8 |
| Wrong | 12 | 12 | 12 | 36 | 12 |

EXAMPLE DRYING PROJECT (bound water only)

| Actual | 5 | 5 | 5 | 15 | 5 |
|--------|-------|-------|---------|-----------|-------|
| | 0.77% | 57501 | 9637407 | 150000000 | 275.5 |

D – 8 JUNE 2023 EDITION

Claim Guidance – Structural Drying and Other Related Items May 14, 2013, page 9

GLOSSARY OF USEFUL TERMS

Affected air – the space within in a room or building which is influenced by or can influence the moisture content level of material inside that room or building.

AHAM (Association of Home Appliance Manufacturers) – an industry association which publishes test results for water removal performance of dehumidifiers manufactured in the United States. Performance is tested in an environment at 80*F and 60% RH for 24 hours.

<u>Bound water</u> – water absorbed and chemically held within a material; in wood it is water absorbed into the wall structure of cells.

<u>Category of Water</u> – the degree of which water is contaminated - category 1 water is from a sanitary source, category 2 water is from a source containing a significant degree of contamination, category 3 water is water from a grossly contaminated source; category 1 or 2 water can deteriorate if left in building material for a period of time.

<u>CFM (cubic feet per minute)</u> – a unit of measurement for the volume of airflow which is used to determine the amount of air exchanged during a period time.

<u>Condensation</u> – the process which water vapor forms into a liquid on surfaces when moist air is in contact with cooler surfaces.

<u>Conventional refrigerant dehumidifier</u> – a drying equipment unit which employs air movement over a cold surface that forces the condensation of water vapor; the dried air is then heated and circulated into the affected air to collect more moisture. Conventional refrigerant units can remove water vapor from air down to 55 GPP.

<u>Dehumidification</u> – the process which removes moisture from air.

<u>Desiccant dehumidifier</u> – a drying equipment unit which employs air movement through a moisture absorbing medium which to pull moisture from air. Desiccant units can remove water vapor from air down to zero GPP.

<u>Dew point (DP)</u> – the temperature which air becomes saturated and water vapor condenses to a liquid.

<u>Dry Goal</u> – the target moisture level for affected materials which require drying.

<u>Dry Standard</u> – the moisture content level of unaffected materials or known dry materials in an affected building, which are used to establish a drying goal for affected material which require drying.

<u>Drying chamber</u> – an area enclosed or created for the purpose of promoting effective drying.

JUNE 2023 EDITION D – 9

Claim Guidance – Structural Drying and Other Related Items May 14, 2013, page 10

Equilibrium moisture content (EMC) – the condition of a material at which it is stabilized due to the existing moisture content of the affected air; the condition at which moisture in a material neither increases nor decreases.

Evaporation – the process which changes liquid water to a gas (water vapor).

Free water – absorbed water located within the open spaces of pores of a material.

<u>Grains per pound (GPP)</u> – a unit of measurement of the amount of water vapor in one pound of air (humidity ratio).

Institute of Inspection, Cleaning, and Restoration Certification (IICRC) - The IICRC is a certification and standard-setting non-profit organization for the inspection, cleaning and restoration industries, which publishes the "S500 - Standard and Reference Guide for Professional Water Damage Restoration" an ANSI approved procedural standard used by the water restorative industry.

<u>Low grain refrigerant (LGR) dehumidifier</u> – a drying equipment unit which employs airmovement over a cold surface and a pre-cooling device, which forces the condensation of water vapor to a greater degree of efficiency in drier air conditions, compared to a conventional or standard dehumidifier. LGR units can remove water vapor from air down to 34 GPP.

<u>Moisture content (MC)</u> – the percentage or weight of moisture in a material compared to the weight of that material when completely dry.

<u>Moisture map</u> – a floor plan sketched of the affected area with the locations of moisture readings of affected and unaffected building material, recorded at least daily over the course of a drying project.

<u>Negative air pressure</u> – condition created by removing the air from the affected area which to create infiltration, the process which draws in outside air into the affected area.

<u>Permeability</u> – the rate of which moisture passes through a material.

<u>Porosity</u> – the degree of which a material is porous or contains pores, openings or holes.

<u>Preservative</u> – a compound applied to the surface of salvageable material to suppress the growth of fungus, mold, and or mildew, or to prevent the infestation of wood-boring insects.

<u>Psychrometric chart</u> – a graph diagram showing the relationship between temperature, relative humidity, grains per pound, dew point and vapor pressure.

<u>Relative Humidity (RH)</u> – the percent of moisture in the air by volume at a specific temperature.

D – 10 JUNE 2023 EDITION

Claim Guidance – Structural Drying and Other Related Items May 14, 2013, page 11

<u>Secondary damage</u> – the unwanted and irreversible change to an unaffected area of a building or to unaffected material, from the effects of excessive moisture, dehumidification, air movement, or heat

<u>Standard of care</u> – the practice recognized by industry which is most common to reasonable and prudent members of that trade that demonstrates being qualified and competent.

Standard refrigerant dehumidifier – see conventional refrigerant dehumidifier

<u>Surface water</u> – moisture found on the outermost layer of a material.

<u>Vapor pressure</u> – the force exerted by a gas (water vapor) onto its surrounding environment.

JUNE 2023 EDITION D – 11

Claims Guidance – Structural Drying and Other Related Items May 14, 2013, page 12

EXAMPLE CLAIM USING METHOD (2)

- Single floor on concrete slab; affected area is 50 x 40
- Flood water in the building for 24 hours, interior water 24 inches
- Professional drying started on the 5th day after building tear-out, cleaning and sanitizing against mold and mildew; there is no drying log
- Insurance estimate will include the removal and replacement of perimeter and interior wall coverings are removed to 4 foot level; all wall studs and exterior sheathing are exposed
- Assume drying scenario "C"

DURATION — Drying started within 5 days after tear-out, cleaning and sanitizing — allow 2 days for drying bound water

AIR MOVERS – For two day duration, day 2 – 50% of the # of airmovers for Day 1

Day 1 $2000 \div 135 \text{ SF} = 15$ Day 2 8Day 3 0

Total 23 (average 12.5 per day or 1 per 174/sf)

DEHUMIDIFIER (LGR) - 2000 SF X 8 foot ceilings ÷ 50 factor = 320 pint per day (ppd) needed

Standard size $70 \times 3 = 210 \text{ ppd for 2 days}$ Large size $130 \times 1 = 130 \text{ ppd for 2 days}$

Total 340 ppd

EXAMPLE DEHUMIDIFIER SIZES AND CAPACITY RATING

LGR

STANDARD SIZE 70 PPD LARGE SIZE 130 PPD EXTRA-LARGE SIZE 170 PPD

DESSICANT

STANDARD SIZE 385 CUBIC FEET PER MINUTE (CFM) or (116 PPD)

LARGE SIZE 900 CFM (344 PPD)

STANDARD TRAILER MOUNTED 1800 CFM (1000 PPD) LARGE TRAILER MOUNTED 4800 CFM (3032 PPD)

(See estimating software for a particular unit item's specification)

NOTE: When the amount of dehumidification equipment invoiced is within an arm's reach of the amount calculated by the suggested formula used by the claims representative, it is acceptable to honor the difference on the insurance claim. This difference can be due the availability of the equipment at hand; however, when the difference is significant (greater than 10%-15%), the excessive invoiced dehumidification capacity should not be considered.

D – 12 JUNE 2023 EDITION

APPENDIX E: Policyholder Rights

When the policyholder disagrees with their insurer's decision to deny their claims in whole or in part, there are several options they should be familiar with regarding the flood insurance claims process. See NFIP Claims Process Fact Sheet or the NFIP Flood Insurance Claims Handbook.

Policyholder Rights



You have options if your flood insurer denies your claim

We understand that the claims process is not always an easy one, but we are here to support you. If you do not agree with your insurer's decision to deny your claim and you receive a full or partial claim denial letter from your insurer, you have several options:



Work with your insurer. We encourage you to first talk to your adjuster or insurer for any specific questions about your claim. Your adjuster can answer general questions and assist you in proving your loss. Your insurer can address specific questions and make final decisions about your claim. If you need to correct or add to any previously submitted proof of loss, you can submit an amended proof of loss directly to your insurer. You must sign and swear to an amended proof of loss and include documentation to support your loss and the dollar amount requested.



File an appeal. You may file a flood insurance appeal directly to us at FEMA, the Federal agency that oversees the National Flood Insurance Program (NFIP). On appeal, FEMA will work with you and your insurer to gather the claim facts, review the applicable guidance, policy terms and conditions, and provide an appeal decision that explains why FEMA is upholding or overturning the decision.

- To file an appeal, you must explain the issue(s) in writing, include a copy of the denial letter from your insurer, and provide any supporting documentation.
- There is no fee to file an appeal and you do not need a third party to represent you. If you have a third party represent you, FEMA will not pay for any costs incurred for representation. By law, FEMA cannot discuss your claim with a third party representative unless you provide certain information in writing. Please see "Authorize Someone Else to Represent You" at https://www.fema.gov/flood-claim-appeals-and-guidance for additional information.
- You must file your appeal within 60 days of the date of the insurer's denial letter by sending it to FEMA, 400 C Street SW, 3rd Floor SW, Washington, D.C. 20472-3010, or FEMA-NFIP-Appeals@fema.dhs.gov. FEMA will receive and begin processing emailed appeals more quickly than those sent via U.S. mail or express carrier. Please note that due to cybersecurity requirements, FEMA cannot access file sharing sites, CDs, DVDs, or any electronic storage devices.
- If you appeal, you can later choose to file suit against your insurer as long as you are still within the one-year timeframe available to file suit, but you can no longer seek appraisal.



File a lawsuit. Federal law permits you to file suit in the Federal District Court where the damage occurred within one year of when your insurer first denied all or part of your claim.

- You must file suit against your insurer. If the NFIP Direct is your insurer, you may file suitagainst FEMA. For all other flood insurers, you may not file suit against FEMA.
- $\bullet\,$ Filing an appeal does not extend the one-year timeframe to file suit against your insurer.
- Prior to or after filing a lawsuit, you may want to invoke the appraisal provision of the Standard Flood Insurance Policy.
 Appraisal is a viable alternative to a lawsuit when the only dispute between you and your insurer involves the price to be paid for a covered flood-damaged item.
- After filing an appeal to FEMA, you may still file suit against your insurer, but once you initiate litigation you can no longer file an appeal.

Additional Information. For more information about the flood insurance claims process, please see the NFIP Flood Claims Process Fact Sheet or the NFIP Flood Insurance Claims Handbook both found electronically on FEMA.gov.

JUNE 2023 EDITION E – 1



APPENDIX F: Assignment of Coverage D (ICC)

FEMA permits policyholders to assign their ICC claim payments when eligible for inclusion in a FEMA-sponsored flood mitigation grant involving ICC compliance activities. The policyholder must submit the Assignment of Coverage D – Increased Cost of Compliance Coverage Form to the local authorities, state, or community administering the grant.

| Date: | |
|---|---|
| Name of Flood Insurance Policy Holde | r: |
| Flood Insurance Policy Number: | |
| Name of Insurer: | |
| Policy Term: | |
| Address of Insured Structure: | |
| | |
| Date of Loss: | |
| Type of Mitigation Measure: | |
| 4 C.F.R. Part 61, Appendix A, necessary to co coodproofing of the insured property to uthorized to collect this amount from the abnese activities as part of an approved mitigation and approved mitigation of the event that this amount from the event from th | referenced Standard Flood Insurance Policy, codified at over the cost of demolition, elevation, relocation, or Name of Community Name of Community Name of Community Nove-referenced insurer to cover the cost of one of ion project assisted by the Federal Emergency nount is less than \$ 30,000, I retain my right to make eligible measures under Coverage D. |

JUNE 2023 EDITION F – 1



APPENDIX G: BVLA Method and FAQs

BVLA is a method to document a large post-inspection advance payment. It uses the adjuster-prepared building valuation and compares it to one of three pre-defined scopes to repair.

BVLA allocates a proportion of the building valuation to each standard building trade group.

It identifies the appropriate percent of damage to each trade based on the scope to repair and uses the value as the cost to repair that trade.

DEPARTMENT OF HOMELAND SECURITY Federal Emergency Management Agency National Flood Insurance Program



Building Valuation Loss Assessment (BVLA)

The first step in the BVLA method requires an accurate building valuation. Using the first tab, the adjuster creates the valuation within the BVLA tool. . The adjuster must determine the total square footage (SF) for the building's finished living space and not to include areas that are considered a basement or a lower enclosure. The adjuster selects the number of stories above the ground level, dwelling quality, type of structural first-floor, floor insulation and interior wall board. Next the adjuster will select the U.S. Region and state or major city location to complete the valuation.

Once the accurate building valuation is complete, the adjuster selects one of three scope of repair types which is certain to the loss:

- 1. A 4-foot interior scope of repair, such as a 4-foot flood cut for drywall and no greater;
- 2. A 6-foot interior scope of repair, a scope above 4-foot which does not include ceilings; or
- An 8-foot interior scope of repair, a scope to repair all floor surfaces, all finished wall, and all ceiling surfaces.

NOTE: When the adjuster or examiner determines that the scope of repair is between two scopes, the correct selection is the lower-level scope. Similarly, if the scope selected by the adjuster is not completely representative of the actual scope to repair, the BVLA must be corrected to apply the lower-level scope.

CAUTION: If a loss does not fully meet the 4-foot interior scope (for example, a partial or floor-only loss) BVLA cannot be utilized.

After selecting the scope of repair, the adjuster enters policyholder information, determines the affected SF of the first floor only. The adjuster must not add any SF from a porch, garage, basement, or any unfinished areas. Next the adjuster enters the rate of depreciation and indicates if the loss qualifies for RC coverage. The adjuster will also need to answer several loss-specific questions. For example, the 4-foot interior scope will include:

- 1. Is the dwelling's first floor a concrete slab or subfloor over frame? <slab or subfloor>
- 2. Are the wall outlets part of the scope to repair? <yes or no>
- 3. Is the HVAC damaged beyond repair? <exterior, interior, both, or none>
- 4. Is the siding or sheathing damaged beyond repair? <siding, sheathing, both, or none>

Next, BVLA requires the adjuster to determine the following decisions:

- Enter the value of any known unrepaired damage paid on a prior claim, which duplicates with the selected scope of repair.
- Enter the value for building items for any trade that may be missing from the building at the time of loss.
- 3. Enter the value of any previously advanced payment.
- The adjuster confirms agreement of the advanced payment created from the BVLA or enters an alternative dollar amount with reason.

Building Valuation Loss Assessment (BVLA)

1

JUNE 2023 EDITION G – 1

DEPARTMENT OF HOMELAND SECURITY

Federal Emergency Management Agency National Flood Insurance Program

BVLA applies the appropriate portion of loss from the selected scope of repair to the building trade groups such as flooring, cabinetry, plumbing, etc., which are pre-defined by the building valuation. This method produces a damage estimate by trade, which documents a reliable and credible value necessary to issue a large undisputed loss payment prior to the completion of the claim. BVLA purposely excludes the value of foundation damage and garages. BVLA only uses a pre-flood SF value from the building valuation.

These measures, along with the certain scope of repair, help to ensure the BVLA value will not overestimate. If completed as described, this method meets SFIP requirements by documenting the loss and justifying a post-inspection advance payment for the definite amount of covered loss. In cases when the BVLA exceeds policy limits plus the deductible, the insurer may pay the policy limit with a complete adjuster report and promptly close the claim. In cases when the BVLA result is below the coverage limits purchased by the policyholder, the adjuster should obtain a copy of the signed contract to repair from the policyholder when available and complete an itemized estimate as normal. The BVLA is unrelated to the adjuster's itemized estimate or the proof of loss because the intended purpose is solely to provide an undisputed loss payment prior to completion of the claim adjustment.

Building Valuation Loss Assessment (BVLA)

2

Federal Emergency Management Agency National Flood Insurance Program

Building Valuation Loss Assessment Frequently Asked Questions

What is Building Valuation Loss Assessment (BVLA)?

BVLA is a method to document a large post-inspection advance payment. It uses the building valuation prepared by the adjuster and compares it to one of three pre-defined scopes to repair. BVLA allocates a proportion of the building valuation to each standard building trade group. It identifies the appropriate percent of damage to each trade based on the scope to repair, and uses the value as the cost to repair that trade. For example, with a 4 foot scope to repair which includes wall outlets, BVLA will attribute approximately 25 percent of the entire value of the electrical trade group to account for the cost to remove and replace all electrical wall outlets, CAT5, phone and internet outlets, and wire runs.

Why use BVLA? Isn't the policyholder already able to receive an advance payment?

With an advance payment supported by BVLA, the policyholder can hire a general contractor sooner and begin recovering after their loss. After performing building tear-out, cleanup, treatment, building dry-out and restoration of required utilities, any remaining funds from a standard advance payment are often inadequate for the policyholder to hire a general contractor and give a down payment necessary to start repairs. With additional money, the policyholder can secure a contractor. Once the policyholder secures a signed contract and estimate from the contractor, the policyholder can then forward it to the adjuster sooner. After preparing the itemized estimate, the adjuster can more easily find an agreement, adjust the estimate, and promptly settle the claim. A policyholder who received a pre-inspection advance payment can still receive additional money through use of BVLA.

Table: Example Policyholder Experience

Sample: Policyholder with \$250,000 building limits and a \$2,000 deductible.

| Timing | Amount | Payments |
|--|-----------|----------|
| Pre-inspection advance payment | \$ 5,000 | \$ 5,000 |
| BVLA-supported (post-inspection) advance payment | \$ 70,000 | \$65,000 |
| Adjuster closing report | \$100,000 | \$28,000 |
| Total to policyholder (less deductible) | | \$98,000 |

Will a new method introduced during a flood catastrophe cause confusion?

FEMA designed BVLA to use existing information in order to support making a large post-inspection advance payment. As a result, FEMA does not anticipate confusion because flood adjusters of all experience levels should find BVLA intuitive. BVLA includes just familiar 8 decision points to determine the building valuation and 10 decision points to complete the scope to repair. The larger post-inspection advance payments supported by BVLA should facilitate a positive relationship between the adjuster and the policyholder and provide a solid foundation for discussion and settlement of the claim.

Building Valuation Loss Assessment (BVLA)

3

JUNE 2023 EDITION G – 3

Federal Emergency Management Agency National Flood Insurance Program

Can a BVLA be used on any flood claim?

No, adjusters should only use BVLA on losses insured under the Dwelling Form, which result in at least a 4-foot scope to repair on all walls on the affected floor level, flooring, cabinets, doors, and kitchen appliances. Due to other factors, BVLA does not support the following Dwelling Form loss types: Post-FIRM elevated building or Pre-FIRM enclosure-only loss; partial floor level, partial wall, or floor-only damage; exterior-only, crawlspace-only, or basement-only loss; a mobile-home, non-residential, condominium unit, or a 3 or more family residential dwelling.

What if we don't want to use BVLA? Does FEMA require it?

No, FEMA does not require a Write Your Own (WYO) Company, adjusting firm, or adjuster to use BVLA. Any claim operation or individual uncomfortable with BVLA, in whole or in part, should not use BVLA until they are ready to do so.

When should the adjuster perform and submit the BVLA?

An adjuster should perform BVLA on an eligible Dwelling Form loss as soon as possible, ideally with the Preliminary Report. The adjuster should first complete the inspection photograph sheets with annotations. Once done, the adjuster performs and submits the BVLA with the Preliminary Report, and photographs.

Is a large BVLA advance payment considered safe?

When performed properly a large BVLA amount as an advance is safe because BVLA:

- Uses pre-disaster pricing from the building valuation;
- Applies a "size modifier" on the largest dwellings;
- Does not consider the value of damage to the building's structure or foundation;
- Does not include the cost to repair a garage, porch, basement, or attached exterior room; and
- Uses the "at least" scope to repair, the certain minimum, and considers the lesser valued option within its formulas.
- Reduces the total BVLA-generated value of the scope to repair by 20 percent.

How does one avoid or check for an error in BVLA?

- Affected square footage. Make sure the square footage used is only the flooded finished first floor living area. Do not include a garage, attached exterior room, porch, or basement.
- Dwelling quality type. The adjuster must classify the dwelling to the quality class best
 representative of the building. If the wrong quality is selected to complete the building
 valuation, the BVLA will over-value or under-value the BVLA amount. When in doubt, err
 to the side of caution and chose the surest building quality type.
- Select the proper scope to repair: Adjusters must select the "at least" scope to repair: 4-foot, 6-foot, or 8-foot. The loss must fully meet the criteria of the selected scope. When the loss appears to be between two defined scopes, choose the "at least" and certain scope.
- **Scope of damage information:** The adjuster should make sure the information entered in the scope of damage information section is accurate and supported by the photographs.

Building Valuation Loss Assessment (BVLA)

4

G – 4 JUNE 2023 EDITION

Federal Emergency Management Agency National Flood Insurance Program

Prior loss: When it comes to a prior loss, play it safe. Always ask the policyholder at the
inspection what or how much was not repaired. Often, the policyholder cannot remember.
Ask for a simple percentage amount of what was not repaired, add 10%, then multiply this
percentage against the total paid in the prior. Input the resulting dollar amount in the BLVA
as the estimated unrepaired amount paid for prior loss.

Example:

- o The insurer paid \$100,000 to the policyholder after a loss in 2015
- o Policyholder states they repaired 85% of damages
- o 15% is the percentage of unrepaired value of damage
- o Add 10% to the 15% for safety
- \circ \$100,000 \times 25% = \$25,000
- o Enter \$25,000 as the unrepaired amount paid for in prior loss

What if BVLA exceeds the building policy limit?

After verifying the accuracy of the information entered into the BVLA, the adjuster should submit the closing report for processing along with all of the normal documentation (minus the itemized estimate). If the insurer agrees with the accuracy of the BLVA and the adjuster closing report includes the documentation that supports the loss and the BVLA amount, the insurer may pay and close the claim at policy limits.

What does the adjuster do after submitting BVLA which is less than policy limits?

The adjuster continues to handle the claim as normal. If the BVLA is in-line, the insurer will have issued a large advance payment to the policyholder. Request the policyholder to use the large advance to hire a local- or state-qualified contractor, and provide the contractor's signed contract and repair estimate to the adjuster. The adjuster completes the itemized estimate as normal and negotiates the loss settlement with the policyholder. The adjuster provides the itemized estimate to the policyholder.

Does the adjuster use BVLA to negotiate or to settle the claim?

No. The BVLA exists solely to document a large post-inspection advance payment. Once the adjuster submits the BVLA and an advance is paid, the BVLA holds no bearing on the outcome of the policyholder's claim, the proof of loss, or any review of the adjuster's itemized estimate.

Is it possible that BVLA can result in an overpayment to the policyholder?

BVLA has safeguards to avoid over-evaluating the scope of repair and protect against an overpayment, while remaining large enough to document the quick closing of severely under-insured loss. If egregious enough, the following error type may result in an overpayment with BVLA.

- 1. **Non-eligible building type:** BVLA does not apply to a condominium building, a non-residential building, a 3 or more family residential building, or a mobile-home dwelling.
- 2. **Non-eligible Dwelling loss type:** BLVA does not apply to a Dwelling Form loss which does not meet the minimum criteria of a complete 4 foot scope to repair (walls to 4 feet, floors, doors, trim, cabinets, and kitchen appliances).

Building Valuation Loss Assessment (BVLA)

5

JUNE 2023 EDITION G – 5

Federal Emergency Management Agency National Flood Insurance Program

- 3. **Building quality:** If the adjuster-selected dwelling quality classification grossly exaggerates in the dwelling's quality by two or more class levels, the net payable may exceed the actual cost to repair or fall well below a proper BVLA advance payment recommendation.
- 4. Square footage: If the affected SF of the finished first floor living space is grossly inaccurate, the BVLA will be over or undervalued. For example, if too large of a garage, basement, porch, an attached exterior room, or an area which is under-construction is added to the BVLA, the BVLA advance payment amount may approach or exceed the actual cost to repair.

Building Valuation Loss Assessment (BVLA)

6

G – 6 JUNE 2023 EDITION

APPENDIX H: ICC Policyholder's Processing Checklist



National Flood Insurance Program

Increased Cost of Compliance (ICC) - Policyholder's Processing Checklist

This checklist will help you understand what must be provided to your flood insurance company or adjuster (Insurer) to be eligible for up to \$30,000 under the Standard Flood Insurance Policy through Increased Cost of Compliance (ICC).

| Y | After filing your flood claim: |
|----------|--|
| | The Insurer will provide ICC information and assign a claims adjuster to help begin the ICC process. • Your ICC claim is a separate claim from your direct property loss claim. |
| | Request a <u>written determination letter</u> from your local building official as to whether your building is "substantially or repetitively damaged" according to local floodplain requirements. |
| | Submit the substantial damage determination letter directly to your Insurer. • An ICC representative will verify whether your flood claim is eligible for ICC, and will contact you. |
| | If your building is "substantially or repetitively damaged", you may select one or more of the following mitigation activities – demolition, elevation, relocation, or flood-proofing (non-residential building only). |
| ~ | Once ICC eligibility is verified, you must provide the Insurer with: |
| | A building permit granted from the local building official for the mitigation activity chosen – demolition, elevation, relocation, or flood-proofing (non-residential building only). |
| | A signed contract and estimate from a contractor for the mitigation activity. |
| | Your Insurer may agree to advance you a partial payment towards the estimated amount of your mitigation activity. To request an advance: • Provide the details of your request in a signed statement to the Insurer. • Provide a schedule of work to be performed with expected dates, signed by your contractor. • Request an ICC proof of loss for the amount you are requesting. |
| V | Once your mitigation is complete, you must provide the Insurer with: |
| | A letter of mitigation compliance from the local building official, or the building occupancy permit. The local building official must revisit and inspect the building. |
| | Proof of payment from your contractor for the mitigation activity. |
| | If you chose elevation or relocation: Obtain and provide a NFIP Elevation Certificate completed by a state licensed land surveyor or registered professional engineer. Provide four photographs, one of each side to the exterior of the building. Provide four photographs, one of each side to the interior of any enclosed area below the lowest elevated floor. |
| Once | the Insurer receives this information, a final ICC proof of loss form will be sent which must be |

For additional information on the Increase Cost of Compliance ${\tt https://www.fema.gov/media-library-data/20130726-1453-20490-7827/fema301_complete.pdf}$



JUNE 2023 EDITION H – 1

signed and returned. Upon receipt, your ICC claim will be submitted for processing and payment.



APPENDIX I: NFIP Rating Methodology

NFIP Rating Methodology Building Occupancy and Description

Building Occupancy

Building occupancy is a key factor that determines what policy form to use, what specific rating factors apply, and the policy's maximum coverage limits and deductible options.

- Single-Family Home is a single family building, townhouse, or rowhouse that is residential (or mixed-use with nonresidential uses limited to less than 50 percent of the building's total floor area) and not in condominium ownership or not eligible for the RCBAP form.
- 2. Residential Manufactured/Mobile Home built on a permanent chassis, transported to a site in one or more sections, and affixed to a permanent foundation. Also includes a travel trailer without wheels, built on a chassis, affixed to a permanent foundation, and regulated under the community's floodplain management and building ordinances or laws.
- 3. Residential Unit is a single family residential unit (or mixed-use unit with non-residential uses limited to less than 50 percent of the unit's total floor area) located within a residential or non-residential building; or residential or non-residential building not in condominium ownership (for example, an apartment building or cooperative building); or townhouse or rowhouse in condominium ownership (if insured as a unit as opposed to an entire building). If insuring as an entire building, see the Residential Condominium Building paragraph below for additional information.
- 4. **Two-to-Four Family Building** is a residential building (or mixed-use building

- with non-residential uses limited to less than 25 percent of the building's total floor area) containing 2–4 units. This category includes the following buildings (but excludes buildings where the normal occupancy of a guest or resident is less than 6 months): apartment buildings, assisted-living facilities, condominium buildings (if not eligible for the RCBAP), cooperative buildings, dormitories, hotels and motels, rooming houses, or tourist homes.
- 5. Other Residential Building is a residential building (or mixed-use building with non-residential uses limited to less than 25 percent of the building's total floor area) containing 5 or more units. This category includes the following buildings (but excludes buildings where the normal occupancy of a guest or resident is less than 6 months): apartment buildings, assisted-living facilities, condominium buildings (if not eligible for the RCBAP), cooperative buildings, dormitories, hotels and motels, rooming houses or tourist homes.
- 6. **Residential Condominium Building** applies when the policyholder is a condominium association; the policy will insure a residential condominium building (or mixed-use condominium building with non-residential uses limited to less than 25 percent of the building's total floor area) with one or more units; and the building is in a Regular Program community.
- 7. **Non-Residential Building** is a building where the primary use is commercial or non-habitational. This category includes, but is not limited to the following: a building in which the policyholder is a commercial enterprise primarily carried out to generate income, and the coverage

JUNE 2023 EDITION I – 1

is for a building used as an office, retail space, wholesale space, factory, hospitality space, or for similar uses; or a building not used for habitation or residential uses; a mixed-use building in which the total floor area devoted to non-residential uses is 50 percent or more of the total floor area within the building, if a single family building; or 25 percent or more of the total floor area within the building for all other buildings. The following buildings where the normal occupancy of a guest or resident is less than 6 months:

- Apartment buildings;
- Assisted-living facilities;
- Condominium buildings (if not eligible for the RCBAP);
- Cooperative buildings;
- · Dormitories:
- Hotels and motels;
- · Rooming houses; and
- · Tourist homes.
- Other buildings not used for habitation including, but not limited to the following:
 - Agricultural buildings;
 - Detached garages;
 - Non-residential condominium buildings;
 - Houses of worship;
 - Recreation buildings (including pool houses and clubhouses);
 - Schools;
 - Storage or tool sheds;
 - Strip malls; and
 - Non-residential townhouses or rowhouses.
- 8. Non-Residential Manufactured/Mobile Home is a single-unit non-residential building (or mixed-use building in which non-residential uses are 50 percent or more of the building's total floor area) that meets one of the following definitions:

- A manufactured/mobile building built on a permanent chassis, transported to a site in one or more sections, and affixed to a permanent foundation; or
- A travel trailer without wheels, built on a chassis, affixed to a permanent foundation, and regulated under the community's floodplain management and building ordinances or laws.
- **9. Non-Residential Unit** is a single non-residential unit (or mixed-use unit in which non-residential uses are 50 percent or more of the unit's total floor area) within a:
 - Residential or non-residential building (whether or not in condominium ownership); or
 - Townhouse or rowhouse in the condominium form of ownership (if insured as a unit as opposed to an entire building).

Building Description

Adjusters should include the *building* description that best corresponds to the building insured by the policy and compare this information with the information provided on the assignment for accuracy and report any discrepancies.

Residential:

- Apartment Building is a residential building containing multiple residential units that is not in condominium or cooperative ownership.
- 2. **Apartment Unit** is a single residential unit within an apartment building.
- Cooperative Building is a residential building owned by a corporation; residents buy shares of the corporation, rather than the real estate (building, land, or both building and land).
- 4. **Cooperative Unit** is a shareholder's residential unit within a cooperative building.

I – 2 JUNE 2023 EDITION

- 5. **Detached Guest House** is a secondary house that shares the building lot of a larger, primary house.
- 6. **Main Dwelling** is a residential building that is the main dwelling on the property, as opposed to any secondary dwelling such as a detached guest house.
- 7. **Residential Condominium Building** is a residential building in that form of ownership in which each unit owner has an undivided interest in common elements.
- Residential Condominium Unit (in a residential building) is a residential condominium unit in a residential condominium building.
- Residential Condominium Unit (in a non-residential building) is a residential condominium unit in a non-residential condominium building.
- 10. **Other Dwelling Type** will be described on the Application Form.

Non-Residential:

- Agricultural Building is a building used exclusively in connection with the production, harvesting, storage, raising, or drying of agricultural commodities and livestock. Examples include barns, silos, and grain storage buildings.
- 2. **Commercial** is a non-habitational building, manufactured/mobile building, or unit used as an office, retail space, wholesale space, hospitality space, or for similar uses.
- Detached Garage is a non-habitational, accessory building at the same property location as a main dwelling or other building but insured separately. Designed for storage of a motorized vehicle and used only for parking and storage.
- 4. **Government Owned** is a building owned by any government entity.
- House of Worship includes a church, temple, synagogue, mosque, or other building set apart primarily for the purpose

- of worship in which religious services are held and the main body of which is kept for that use and not put to any other use inconsistent with its primary purpose.
- 6. **Recreation Building** is a building designed for non-habitational uses and that does not qualify as a commercial building. Examples include clubhouses and pool houses.
- 7. **Storage/Tool Shed** is a non-habitational, accessory building designed for storage at the same property location as the main building, and the use of which is incidental to the use of the main building.
- 8. **Other Non-Residential Type** will be described on the Application Form.

Claims History

Claims history used in the NFIP Rating Methodology is the history of NFIP claim payments for loss or damage to insured property directly caused by a flood, or for loss avoidance measures. The claims history applies to a building's property address and does not follow the policyholder or building owner.

The Prior NFIP Claims Rating Factor counts any date of loss with a paid claim regardless of payment amount with the following exceptions:

- The Prior NFIP Claims Rating Factor is a 10-year rolling window.
- The factor will begin to count claims going forward with dates of loss of 4/1/2023 and later.

Note: The Prior NFIP Claims Rating Factor does not consider an Increased Cost of Compliance (ICC) claim payment or a date of loss where the claim was closed without payment.

Adjusters should refer policyholders who express concerns about whether filing a flood claim could adversely affect premiums to their agent or insurer.

JUNE 2023 EDITION I – 3

Flood Hazard Zones and Base Flood Elevation

The NFIP Rating Methodology calculates a rate based on a series of unique variables and flood hazards to each building rather than relying on flood zones and base flood elevations to evaluate flood risk for broad classes of properties. While flood zones are no longer used as a direct input to provide quote premiums, zones are still necessary for applying coverage under the SFIP for post-FIRM elevated buildings in a special flood hazard area and elevator-related equipment installed below the base flood elevation on or after September 30, 1987.

Foundation Type

FEMA recognizes six foundation type options that are described below. The adjuster will report the foundation type at the time of inspection and report any discrepancies.

- Slab-on-Grade (non-elevated) A building whose foundation is slab-on-grade or slabon-stem-wall with fill:
 - The building is constructed with wood or metal frame walls and encompasses the full footprint of the building with a slabon-grade foundation.
 - The building is one floor with any wall type and no airspace between the ground and lowest floor of the building.
 For example, a one-floor building on grade with masonry/cinder block walls.
 - If slab-on-grade, there is no airspace between the ground and the lowest floor of the building.
 - This foundation type includes a building with a dual foundation. For example, an elevated building with a crawlspace or enclosure with an attached converted garage or attached finished room where the floor of the converted garage or attached finished room is equal to or lower than the enclosure floor.

- Basement (non-elevated) A non-elevated building that has a floor or any area of the building, including any sunken room or portion of a room, below the ground level (subgrade) on all sides:
 - The building, including split-level, has a floor that is below grade on all sides even if the floor is used for living purposes, or as an office, garage, workshop, etc.
 - If the building has a subgrade crawlspace and the distance from the crawlspace floor to the top of the next higher floor is more than 5 feet, or the crawlspace floor is more than 2 feet below the grade on all sides, describe the foundation type as a basement.
 - Note: If the building has a "walkout basement," refer to foundation type Elevated with Enclosure Not Posts, Piles, Piers.
- 3. Crawlspace (elevated or non-elevated subgrade crawlspace) A building that has its lowest floor raised above the ground by a crawlspace:
 - A building with a crawlspace foundation may have an attached garage.
 - Note: An elevated building that has a crawlspace foundation with an attached slab-on-grade finished room or attached slab-on-grade garage converted to a living area is considered the Slab on Grade foundation type.
- 4. Elevated Without Enclosure on Posts, Piles, or Piers – A building that has its lowest floor raised above the ground by posts, piles, piers, columns, or parallel shear walls with no enclosure below the lowest elevated floor:
 - Hanging floors are walled-in floor areas beneath an elevated building that do not extend to the ground. The top of the hanging floor is considered the first floor.

I – 4 JUNE 2023 EDITION

- A mobile home with skirting around frame perimeter.
- FEMA does not consider a small enclosed area (a utility chase) below the lowest floor to be an enclosure if all the following criteria are met:
 - It is the minimum size necessary to protect the building utilities (for example, plumbing, pipes, wiring, HVAC supply/return lines);
 - It is constructed with flood damage resistant materials;
 - There are no mechanical or electrical equipment inside the enclosed area; and
 - There is not enough space for a person to enter into the enclosed area.
- 5. Elevated With Enclosure on Posts, Piles, or Piers – A building that has its lowest floor raised above the ground by posts, piles, piers, columns, or parallel shear walls with an enclosure below the elevated floor:
 - The building is elevated on piers, posts, piles, columns, or parallel shear walls and there is an enclosed storage area or garage below the elevated floor.
 - The building is elevated on piers, posts, piles, columns, or parallel shear walls and there is a finished area (for example, a bedroom or bathroom) below the elevated floor.
- 6. Elevated With Enclosure not on Posts,
 Piles, or Piers (solid foundation walls) A
 building that has its lowest floor raised
 above the ground by foundation walls (solid
 perimeter walls) with a full floor enclosure:
 - The building may have a walk-out level, where at least one side is at or above grade.
 - The principal use of the building is located on the elevated floors of the building.

 The building has no basement (no portion of the building is below the ground on all sides). If the building has a floor below the ground on all sides refer to the Basement or Crawlspace foundation types.

Mitigation Discount

FEMA offers certain mitigation discounts to incentivize a policyholder to take steps that meaningfully reduce their property's flood risk. Adjusters are not expected to determine if a discount applies; however, adjusters must report any discrepancies discovered at the time of loss in where the equipment is located.

Machinery and Equipment Above First Floor

Policyholders may receive a mitigation discount if certain covered Machinery and Equipment (M&E) servicing the building, inside or outside the building, is elevated to at least the elevation of the floor above the building's first floor. Depending on the foundation type option selected, the building's first floor may be either the main living floor (if slab on grade), basement floor, crawlspace floor, or enclosure floor.

If the policyholder purchased building-only coverage, the following M&E must be elevated to receive the discount:

- Central air conditioner (including exterior compressor);
- Furnace:
- Heat pump (including exterior compressor);
- Hot water heater; and
- Elevator machinery and equipment.

If the policyholder purchased contents-only coverage, the following appliances must be elevated to receive the discount:

- Clothes washers and dryers; and
- Food freezers.

If the policyholder purchased both building and contents coverage, all the M&E and

JUNE 2023 EDITION I – 5

appliances listed above must be elevated to receive the discount.

Proper Flood Openings Discount Requirements

Proper flood openings (flood vents) in enclosures or crawlspaces allow the hydrostatic flood forces on the walls to equalize and minimize foundation damage to the building. FEMA provides a discount for buildings, in any flood zone, with proper flood openings in enclosures.

Below are the foundation types that may be eligible to receive the proper flood openings discount:

- Elevated With Enclosure on Posts, Piles or Piers;
- Elevated With Enclosure Not Posts, Piles or Piers (Solid Foundation Walls); and
- Crawlspace (Elevated or Non-Elevated Subgrade Crawlspace).

To obtain the proper flood opening discount, all enclosures below the elevated floor must meet the following requirements:

- There must be a minimum of two openings positioned on at least two exterior walls. For partially subgrade floors, there must be a minimum of two openings positioned on a single exterior wall adjacent to the lowest grade next to the building.
- The bottom of all openings must be no higher than one foot above the higher of the exterior or interior adjacent grade or floor immediately below the openings.
- The openings must have a total net area of not less than one square inch for every one square foot of enclosed area.
- If the foundation type is elevated with a crawlspace or enclosure, the adjuster should ask if the enclosure/crawlspace was constructed with proper flood openings or engineered openings.

Floodproofing may be an alternative to elevating a building to or above the base

flood elevation; however, the NFIP requires a Floodproofing Certificate to consider floodproofing mitigation measures in rating a building. Certified floodproofing may result in a lower premium because floodproofing ensures:

- · A watertight building;
- · Waterproof non-collapsing walls; and
- The floor at the base of the floodproofed walls will resist flotation during a flood.

Number of Floors in a Building

Indicate the building's number of floors based on the number of floors above the ground, excluding enclosures, crawlspaces (on grade or subgrade), basements, and certain attics (if used only for storage). For example, a building with a basement and one floor above the ground is rated as having one floor. Likewise, an elevated building with an enclosure (either compliant or non-compliant) and one additional floor above that is rated as having one floor. Indicate the total number of floors in the building even if the policy covers only an individual unit.

Floor of Unit

If coverage is for a unit inside a multi-floor building with units located on different floors, indicate the floor where the unit to be insured is located. For example, indicate nine, if the unit is on the ninth floor of a twenty-story building. Indicate one, if the building only has one floor.

Total Number of Units in the Building

Indicate the number of units in the building. If the building contains multiple units, indicate the total number of units in the building, even if the policy covers only a single unit. For example, if coverage is for a unit within a four-unit building, indicate four. Count both residential and non-residential units.

Construction Type

If the building occupancy is One-to-Four Family, determine the building's Construction Type based on the construction used for the wall

I – 6 JUNE 2023 EDITION

on the building's first floor. The Construction Type rating factor only applies to the Single-Family Home occupancy and does not apply to other occupancies, such as residential unit or manufactured/mobile home.

- 1. **Frame** Use Frame as the construction type when:
 - The first floor above ground level is constructed with wood or metal frame walls: or
 - Other materials such as exterior brick or masonry veneer are connected to frame construction.
- 2. **Masonry** Use Masonry as the construction type when the:
 - First floor above ground level is constructed with masonry including brick, or concrete block walls for the full story;
 - Building has a floor below the ground (for example a basement or walkout basement); or
 - Bottom floor is masonry and the next higher floor has frame construction.
- 3. **Other** Use Other as the construction type when:
 - The first floor above ground level is constructed with materials other than

- wood or metal frame walls or masonry walls for the full story; or
- Any portion of the wall between ground level and next higher floor is frame construction (for example, "knee walls" whose lower wall is concrete block with frame wall on the higher portion).

Note: NFIP Rating Methodology does not change processes or interpretation to:

- The Standard Flood Insurance Policies;
- The definitions of a basement, crawlspace, buildings have not changed;
- Limited coverage remains applicable to items below the lowest elevated floor of a post-FIRM elevated building in Zones A1–A30, AE, AH, AR, AR/A, AR/AE, AR/ AH, AR/A1–A30, V1–V30, or VE;
- Limited coverage in basement still applies;
- It does not change Floodplain Management; or
- ICC requirements have not changed (EC, Freeboard, BFE, etc.).

JUNE 2023 EDITION



Acronyms

| ACO Adjuster Claims Office ACV Actual Cash Value ALE Additional Living Expenses ANSI American National Standards Institute APDA Adjuster Preliminary Damage Assessment BFE Base Flood Elevation BVLA Building Valuation Loss Assessment CBRS Coastal Barrier Resources System CPA Certified Public Accountant CWOP Closed Without Payment DOL Date of Loss E&O Errors and Omissions EC Elevation Certificate EDN Event Designation Number FCN Flood Control Number FRM Flood Insurance Rate Map FNOL First Notice of Loss FRO Flood Response Office GA General Adjuster GFIP Group Flood Insurance Policy GP General Property Form HAG Highest Adjacent Grade HVAC Heating, Ventilation, and Air Conditioning ICC Increased Cost of Compliance IFICO Integrated Flood Insurance Claims Office IICRC Institute of Inspection Cleaning and Restoration Certification Insurer NFIP Direct and WYO Companies LAG Lowest Adjacent Grade LOMA Letter of Map Amendment LOMR Letter of Map Revision NFIP National Flood Insurance Program Direct Direct Servicing Agent OHP Overhead and Profit | Acronym | Explanation |
|---|---------|--|
| ACV Actual Cash Value ALE Additional Living Expenses ANSI American National Standards Institute APDA Adjuster Preliminary Damage Assessment BFE Base Flood Elevation BVLA Building Valuation Loss Assessment CBRS Coastal Barrier Resources System CPA Certified Public Accountant CWOP Closed Without Payment DOL Date of Loss E&O Errors and Omissions EC Elevation Certificate EDN Event Designation Number FCN Flood Control Number FIRM Flood Insurance Rate Map FNOL First Notice of Loss FRO Flood Response Office GA General Adjuster GFIP Group Flood Insurance Policy GP General Property Form HAG Highest Adjacent Grade HVAC Heating, Ventilation, and Air Conditioning ICC Increased Cost of Compliance IFICO Integrated Flood Insurance Claims Office IICRC Institute of Inspection Cleaning and Restoration Certification Insurer NFIP Direct and WYO Companies LAG Lowest Adjacent Grade LOMA Letter of Map Amendment LOMR Letter of Map Revision NFIP National Flood Insurance Program Direct Direct Servicing Agent | | |
| ALE Additional Living Expenses ANSI American National Standards Institute APDA Adjuster Preliminary Damage Assessment BFE Base Flood Elevation BVLA Building Valuation Loss Assessment CBRS Coastal Barrier Resources System CPA Certified Public Accountant CWOP Closed Without Payment DOL Date of Loss E&O Errors and Omissions EC Elevation Certificate EDN Event Designation Number FCN Flood Control Number FIRM Flood Insurance Rate Map FNOL First Notice of Loss FRO Flood Response Office GA General Adjuster GFIP Group Flood Insurance Policy GP General Property Form HAG Highest Adjacent Grade HVAC Heating, Ventilation, and Air Conditioning ICC Increased Cost of Compliance IFICO Integrated Flood Insurance Claims Office IICRC Institute of Inspection Cleaning and Restoration Certification Insurer NFIP Direct and WYO Companies LAG Lowest Adjacent Grade LOMA Letter of Map Amendment LOMR Letter of Map Revision NFIP National Flood Insurance Program Direct Direct Servicing Agent | | • |
| ANSI American National Standards Institute APDA Adjuster Preliminary Damage Assessment BFE Base Flood Elevation BVLA Building Valuation Loss Assessment CBRS Coastal Barrier Resources System CPA Certified Public Accountant CWOP Closed Without Payment DOL Date of Loss E&O Errors and Omissions EC Elevation Certificate EDN Event Designation Number FCN Flood Control Number FIRM Flood Insurance Rate Map FNOL First Notice of Loss FRO Flood Response Office GA General Adjuster GFIP Group Flood Insurance Policy GP General Property Form HAG Highest Adjacent Grade HVAC Heating, Ventilation, and Air Conditioning ICC Increased Cost of Compliance IFICO Integrated Flood Insurance Claims Office IICRC Institute of Inspection Cleaning and Restoration Certification Insurer NFIP Direct and WYO Companies LAG Lowest Adjacent Grade LOMA Letter of Map Amendment LOMR Letter of Map Revision NFIP National Flood Insurance Program Direct Direct Servicing Agent | - | |
| APDA Adjuster Preliminary Damage Assessment BFE Base Flood Elevation BVLA Building Valuation Loss Assessment CBRS Coastal Barrier Resources System CPA Certified Public Accountant CWOP Closed Without Payment DOL Date of Loss E&O Errors and Omissions EC Elevation Certificate EDN Event Designation Number FCN Flood Control Number FIRM Flood Insurance Rate Map FNOL First Notice of Loss FRO Flood Response Office GA General Adjuster GFIP Group Flood Insurance Policy GP General Property Form HAG Highest Adjacent Grade HVAC Heating, Ventilation, and Air Conditioning ICC Increased Cost of Compliance IFICO Integrated Flood Insurance Claims Office IICRC Institute of Inspection Cleaning and Restoration Certification Insurer NFIP Direct and WYO Companies LAG Lowest Adjacent Grade LOMA Letter of Map Amendment LOMR Letter of Map Revision NFIP National Flood Insurance Program NFIP National Flood Insurance Program Direct Direct Servicing Agent | | <u> </u> |
| BFE Base Flood Elevation BVLA Building Valuation Loss Assessment CBRS Coastal Barrier Resources System CPA Certified Public Accountant CWOP Closed Without Payment DOL Date of Loss E&O Errors and Omissions EC Elevation Certificate EDN Event Designation Number FCN Flood Control Number FIRM Flood Insurance Rate Map FNOL First Notice of Loss FRO Flood Response Office GA General Adjuster GFIP Group Flood Insurance Policy GP General Property Form HAG Highest Adjacent Grade HVAC Heating, Ventilation, and Air Conditioning ICC Increased Cost of Compliance IFICO Integrated Flood Insurance Claims Office IICRC Institute of Inspection Cleaning and Restoration Certification Insurer NFIP Direct and WYO Companies LAG Lowest Adjacent Grade LOMA Letter of Map Amendment LOMR Letter of Map Revision NFIP National Flood Insurance Program NFIP Direct Servicing Agent | | |
| BVLA Building Valuation Loss Assessment CBRS Coastal Barrier Resources System CPA Certified Public Accountant CWOP Closed Without Payment DOL Date of Loss E&O Errors and Omissions EC Elevation Certificate EDN Event Designation Number FCN Flood Control Number FIRM Flood Insurance Rate Map FNOL First Notice of Loss FRO Flood Response Office GA General Adjuster GFIP Group Flood Insurance Policy GP General Property Form HAG Highest Adjacent Grade HVAC Heating, Ventilation, and Air Conditioning ICC Increased Cost of Compliance IFICO Integrated Flood Insurance Claims Office IICRC Institute of Inspection Cleaning and Restoration Certification Insurer NFIP Direct and WYO Companies LAG Lowest Adjacent Grade LOMA Letter of Map Amendment LOMR Letter of Map Revision NFIP National Flood Insurance Program NFIP National Flood Insurance Program Direct Direct Servicing Agent | | |
| CBRS Coastal Barrier Resources System CPA Certified Public Accountant CWOP Closed Without Payment DOL Date of Loss E&O Errors and Omissions EC Elevation Certificate EDN Event Designation Number FCN Flood Control Number FIRM Flood Insurance Rate Map FNOL First Notice of Loss FRO Flood Response Office GA General Adjuster GFIP Group Flood Insurance Policy GP General Property Form HAG Highest Adjacent Grade HVAC Heating, Ventilation, and Air Conditioning ICC Increased Cost of Compliance IFICO Integrated Flood Insurance Claims Office IICRC Institute of Inspection Cleaning and Restoration Certification Insurer NFIP Direct and WYO Companies LAG Lowest Adjacent Grade LOMA Letter of Map Amendment LOMR Letter of Map Revision NFIP National Flood Insurance Program Direct Direct Servicing Agent | | |
| CPA Certified Public Accountant CWOP Closed Without Payment DOL Date of Loss E&O Errors and Omissions EC Elevation Certificate EDN Event Designation Number FCN Flood Control Number FIRM Flood Insurance Rate Map FNOL First Notice of Loss FRO Flood Response Office GA General Adjuster GFIP Group Flood Insurance Policy GP General Property Form HAG Highest Adjacent Grade HVAC Heating, Ventilation, and Air Conditioning ICC Increased Cost of Compliance IFICO Integrated Flood Insurance Claims Office IICRC Institute of Inspection Cleaning and Restoration Certification Insurer NFIP Direct and WYO Companies LAG Lowest Adjacent Grade LOMA Letter of Map Amendment LOMR Letter of Map Revision NFIP National Flood Insurance Program Direct Direct Servicing Agent | | |
| CWOP Closed Without Payment DOL Date of Loss E&O Errors and Omissions EC Elevation Certificate EDN Event Designation Number FCN Flood Control Number FIRM Flood Insurance Rate Map FNOL First Notice of Loss FRO Flood Response Office GA General Adjuster GFIP Group Flood Insurance Policy GP General Property Form HAG Highest Adjacent Grade HVAC Heating, Ventilation, and Air Conditioning ICC Increased Cost of Compliance IFICO Integrated Flood Insurance Claims Office IICRC Institute of Inspection Cleaning and Restoration Certification Insurer NFIP Direct and WYO Companies LAG Lowest Adjacent Grade LOMA Letter of Map Amendment LOMR Letter of Map Revision NFIP National Flood Insurance Program Direct Direct Servicing Agent | | · · · · · · · · · · · · · · · · · · · |
| E&O Errors and Omissions EC Elevation Certificate EDN Event Designation Number FCN Flood Control Number FIRM Flood Insurance Rate Map FNOL First Notice of Loss FRO Flood Response Office GA General Adjuster GFIP Group Flood Insurance Policy GP General Property Form HAG Highest Adjacent Grade HVAC Heating, Ventilation, and Air Conditioning ICC Increased Cost of Compliance IFICO Integrated Flood Insurance Claims Office IICRC Institute of Inspection Cleaning and Restoration Certification Insurer NFIP Direct and WYO Companies LAG Lowest Adjacent Grade LOMA Letter of Map Amendment LOMR Letter of Map Revision NFIP National Flood Insurance Program Direct Direct Servicing Agent | _ | |
| E&O Errors and Omissions EC Elevation Certificate EDN Event Designation Number FCN Flood Control Number FIRM Flood Insurance Rate Map FNOL First Notice of Loss FRO Flood Response Office GA General Adjuster GFIP Group Flood Insurance Policy GP General Property Form HAG Highest Adjacent Grade HVAC Heating, Ventilation, and Air Conditioning ICC Increased Cost of Compliance IFICO Integrated Flood Insurance Claims Office IICRC Institute of Inspection Cleaning and Restoration Certification Insurer NFIP Direct and WYO Companies LAG Lowest Adjacent Grade LOMA Letter of Map Amendment LOMR Letter of Map Revision NFIP National Flood Insurance Program NFIP National Flood Insurance Program Direct Direct Servicing Agent | | |
| EC Elevation Certificate EDN Event Designation Number FCN Flood Control Number FIRM Flood Insurance Rate Map FNOL First Notice of Loss FRO Flood Response Office GA General Adjuster GFIP Group Flood Insurance Policy GP General Property Form HAG Highest Adjacent Grade HVAC Heating, Ventilation, and Air Conditioning ICC Increased Cost of Compliance IFICO Integrated Flood Insurance Claims Office IICRC Institute of Inspection Cleaning and Restoration Certification Insurer NFIP Direct and WYO Companies LAG Lowest Adjacent Grade LOMA Letter of Map Amendment LOMR Letter of Map Revision NFIP National Flood Insurance Program NFIP National Flood Insurance Program Direct Servicing Agent | | |
| EDN Event Designation Number FCN Flood Control Number FIRM Flood Insurance Rate Map FNOL First Notice of Loss FRO Flood Response Office GA General Adjuster GFIP Group Flood Insurance Policy GP General Property Form HAG Highest Adjacent Grade HVAC Heating, Ventilation, and Air Conditioning ICC Increased Cost of Compliance IFICO Integrated Flood Insurance Claims Office IICRC Institute of Inspection Cleaning and Restoration Certification Insurer NFIP Direct and WYO Companies LAG Lowest Adjacent Grade LOMA Letter of Map Amendment LOMR Letter of Map Revision NFIP National Flood Insurance Program NFIP National Flood Insurance Program Direct Direct Servicing Agent | | |
| FCN Flood Control Number FIRM Flood Insurance Rate Map FNOL First Notice of Loss FRO Flood Response Office GA General Adjuster GFIP Group Flood Insurance Policy GP General Property Form HAG Highest Adjacent Grade HVAC Heating, Ventilation, and Air Conditioning ICC Increased Cost of Compliance IFICO Integrated Flood Insurance Claims Office IICRC Institute of Inspection Cleaning and Restoration Certification Insurer NFIP Direct and WYO Companies LAG Lowest Adjacent Grade LOMA Letter of Map Amendment LOMR Letter of Map Revision NFIP National Flood Insurance Program NFIP National Flood Insurance Program Direct Direct Servicing Agent | EC | Elevation Certificate |
| FIRM Flood Insurance Rate Map FNOL First Notice of Loss FRO Flood Response Office GA General Adjuster GFIP Group Flood Insurance Policy GP General Property Form HAG Highest Adjacent Grade HVAC Heating, Ventilation, and Air Conditioning ICC Increased Cost of Compliance IFICO Integrated Flood Insurance Claims Office IICRC Institute of Inspection Cleaning and Restoration Certification Insurer NFIP Direct and WYO Companies LAG Lowest Adjacent Grade LOMA Letter of Map Amendment LOMR Letter of Map Revision NFIP National Flood Insurance Program NFIP National Flood Insurance Program Direct Servicing Agent | EDN | Event Designation Number |
| FNOL First Notice of Loss FRO Flood Response Office GA General Adjuster GFIP Group Flood Insurance Policy GP General Property Form HAG Highest Adjacent Grade HVAC Heating, Ventilation, and Air Conditioning ICC Increased Cost of Compliance IFICO Integrated Flood Insurance Claims Office IICRC Institute of Inspection Cleaning and Restoration Certification Insurer NFIP Direct and WYO Companies LAG Lowest Adjacent Grade LOMA Letter of Map Amendment LOMR Letter of Map Revision NFIP National Flood Insurance Program NFIP National Flood Insurance Program Direct Direct Servicing Agent | FCN | Flood Control Number |
| FRO Flood Response Office GA General Adjuster GFIP Group Flood Insurance Policy GP General Property Form HAG Highest Adjacent Grade HVAC Heating, Ventilation, and Air Conditioning ICC Increased Cost of Compliance IFICO Integrated Flood Insurance Claims Office IICRC Institute of Inspection Cleaning and Restoration Certification Insurer NFIP Direct and WYO Companies LAG Lowest Adjacent Grade LOMA Letter of Map Amendment LOMR Letter of Map Revision NFIP National Flood Insurance Program NFIP National Flood Insurance Program Direct Direct Servicing Agent | FIRM | Flood Insurance Rate Map |
| GA General Adjuster GFIP Group Flood Insurance Policy GP General Property Form HAG Highest Adjacent Grade HVAC Heating, Ventilation, and Air Conditioning ICC Increased Cost of Compliance IFICO Integrated Flood Insurance Claims Office IICRC Institute of Inspection Cleaning and Restoration Certification Insurer NFIP Direct and WYO Companies LAG Lowest Adjacent Grade LOMA Letter of Map Amendment LOMR Letter of Map Revision NFIP National Flood Insurance Program NFIP National Flood Insurance Program Direct Servicing Agent | FNOL | First Notice of Loss |
| GFIP Group Flood Insurance Policy GP General Property Form HAG Highest Adjacent Grade HVAC Heating, Ventilation, and Air Conditioning ICC Increased Cost of Compliance IFICO Integrated Flood Insurance Claims Office IICRC Institute of Inspection Cleaning and Restoration Certification Insurer NFIP Direct and WYO Companies LAG Lowest Adjacent Grade LOMA Letter of Map Amendment LOMR Letter of Map Revision NFIP National Flood Insurance Program NFIP National Flood Insurance Program Direct Direct Servicing Agent | FRO | Flood Response Office |
| GP General Property Form HAG Highest Adjacent Grade HVAC Heating, Ventilation, and Air Conditioning ICC Increased Cost of Compliance IFICO Integrated Flood Insurance Claims Office IICRC Institute of Inspection Cleaning and Restoration Certification Insurer NFIP Direct and WYO Companies LAG Lowest Adjacent Grade LOMA Letter of Map Amendment LOMR Letter of Map Revision NFIP National Flood Insurance Program NFIP National Flood Insurance Program Direct Direct Servicing Agent | GA | General Adjuster |
| HAG Highest Adjacent Grade HVAC Heating, Ventilation, and Air Conditioning ICC Increased Cost of Compliance IFICO Integrated Flood Insurance Claims Office IICRC Institute of Inspection Cleaning and Restoration Certification Insurer NFIP Direct and WYO Companies LAG Lowest Adjacent Grade LOMA Letter of Map Amendment LOMR Letter of Map Revision NFIP National Flood Insurance Program NFIP National Flood Insurance Program Direct Direct Servicing Agent | GFIP | Group Flood Insurance Policy |
| HVAC Heating, Ventilation, and Air Conditioning ICC Increased Cost of Compliance IFICO Integrated Flood Insurance Claims Office IICRC Institute of Inspection Cleaning and Restoration Certification Insurer NFIP Direct and WYO Companies LAG Lowest Adjacent Grade LOMA Letter of Map Amendment LOMR Letter of Map Revision NFIP National Flood Insurance Program NFIP National Flood Insurance Program Direct Direct Servicing Agent | GP | General Property Form |
| ICC Increased Cost of Compliance IFICO Integrated Flood Insurance Claims Office IICRC Institute of Inspection Cleaning and Restoration Certification Insurer NFIP Direct and WYO Companies LAG Lowest Adjacent Grade LOMA Letter of Map Amendment LOMR Letter of Map Revision NFIP National Flood Insurance Program NFIP National Flood Insurance Program Direct Direct Servicing Agent | HAG | Highest Adjacent Grade |
| IFICO Integrated Flood Insurance Claims Office IICRC Institute of Inspection Cleaning and Restoration Certification Insurer NFIP Direct and WYO Companies LAG Lowest Adjacent Grade LOMA Letter of Map Amendment LOMR Letter of Map Revision NFIP National Flood Insurance Program NFIP National Flood Insurance Program Direct Direct Servicing Agent | HVAC | Heating, Ventilation, and Air Conditioning |
| IFICO Integrated Flood Insurance Claims Office IICRC Institute of Inspection Cleaning and Restoration Certification Insurer NFIP Direct and WYO Companies LAG Lowest Adjacent Grade LOMA Letter of Map Amendment LOMR Letter of Map Revision NFIP National Flood Insurance Program NFIP National Flood Insurance Program Direct Direct Servicing Agent | ICC | Increased Cost of Compliance |
| IICRC Institute of Inspection Cleaning and Restoration Certification Insurer NFIP Direct and WYO Companies LAG Lowest Adjacent Grade LOMA Letter of Map Amendment LOMR Letter of Map Revision NFIP National Flood Insurance Program NFIP National Flood Insurance Program Direct Direct Servicing Agent | IFICO | |
| and Restoration Certification Insurer NFIP Direct and WYO Companies LAG Lowest Adjacent Grade LOMA Letter of Map Amendment LOMR Letter of Map Revision NFIP National Flood Insurance Program NFIP National Flood Insurance Program Direct Direct Servicing Agent | ПОВО | |
| LAG Lowest Adjacent Grade LOMA Letter of Map Amendment LOMR Letter of Map Revision NFIP National Flood Insurance Program NFIP National Flood Insurance Program Direct Direct Servicing Agent | IICRC | and Restoration Certification |
| LOMA Letter of Map Amendment LOMR Letter of Map Revision NFIP National Flood Insurance Program NFIP National Flood Insurance Program Direct Direct Servicing Agent | Insurer | NFIP Direct and WYO Companies |
| LOMR Letter of Map Revision NFIP National Flood Insurance Program NFIP National Flood Insurance Program Direct Direct Servicing Agent | LAG | Lowest Adjacent Grade |
| NFIP National Flood Insurance Program NFIP National Flood Insurance Program Direct Direct Servicing Agent | LOMA | Letter of Map Amendment |
| NFIP National Flood Insurance Program Direct Servicing Agent | LOMR | Letter of Map Revision |
| Direct Direct Servicing Agent | NFIP | National Flood Insurance Program |
| | NFIP | National Flood Insurance Program |
| OHP Overhead and Profit | Direct | Direct Servicing Agent |
| | OHP | Overhead and Profit |
| OPA Otherwise Protected Areas | OPA | Otherwise Protected Areas |
| POL Proof of Loss | POL | Proof of Loss |
| RAP Request for Additional Payment | | Request for Additional Payment |
| Residential Condominium Building | RCBAP | <u> </u> |
| Association Policy | | |
| RCQC Random Claims Quality Check | RCQC | Random Claims Quality Check |
| RCV Replacement Cost Value | RCV | Replacement Cost Value |
| RL Repetitive Loss | RL | Repetitive Loss |
| | SALAE | Special Allocated Loss Adjustment Expense |
| SEER Seasonal Energy Efficiency Rating | SEER | |

| SFHA | Special Flood Hazard Area |
|-------|---|
| SFIP | Standard Flood Insurance Policy |
| SRL | Severe Repetitive Loss |
| UCORT | Underwriting and Claims Operations Review Tool |
| UW | Underwriting |
| WSS | Web Soil Survey |
| WYO | Write Your Own Company |

Federal Authorities

| Acronym | Explanation |
|---------|---|
| ADA | Americans with Disabilities Act of 1990 |
| BW-12 | Biggert-Waters Flood Insurance Reform Act of 2012 |
| CBIA | Coastal Barrier Improvement Act |
| CBRA | Coastal Barrier Resources Act |
| CFR | Code of Federal Regulations |
| FDPA | Flood Disaster Protection Act of 1973 |
| HFIAA | Homeowner Flood Insurance Affordability Act of 2014 |
| IPERIA | Improper Payment Elimination and Recovery Information Act |
| NFIA | National Flood Insurance Act of 1968 |
| USC | United States Code |

Federal Entities

| Acronym | Explanation |
|---------|--|
| DHS | Department of Homeland Security |
| FEMA | Federal Emergency Management Agency |
| FID | Federal Insurance Directorate |
| GAO | Government Accountability Office |
| OFIA | Office of the Flood Insurance Advocate |

Federal Programs

| | <u> </u> |
|---------|-------------------------------------|
| Acronym | Explanation |
| DRC | Disaster Recovery Center |
| FMA | Flood Mitigation Assistance |
| HMA | Hazard Mitigation Assistance |
| HMGP | Hazard Mitigation Grant Program |
| IA | Individual Assistance (FEMA) |
| IHP | Individuals and Households Program |
| JFO | Joint Field Office |
| NFIP | National Flood Insurance Program |
| NWS | National Weather Service |
| OIG | DHS Office of the Inspector General |

JUNE 2023 EDITION ACRONYMS – 1